

Collin College Technical Campus

Wylie Campus

Allen Frisco McKinney Plano Rockwall Texas



Annual Budget

Fiscal Year Ending August 31, 2020

Collin County Community College District Annual Budget For the Fiscal Year Ending August 31, 2020

Table of Contents

Introduction

Letter of Introduction	1
Board of Trustees	2
Elected Officials and Principal Administrative Officers	3
Overview of District	4
Budget Development and Analysis	8

Budget Summary

Summary of Revenues and Expenses	15
Unrestricted Funds	16
Stabilization and Startup Fund	17
Auxiliary Fund	
Building Fund	
Restricted Funds	
Debt Service Fund - General Obligation Bonds	21
2018 Limited Tax Bond Series Fund	
2020 Limited Tax Bond Series Fund	

Revenue

Unrestricted Funds Revenue by Major Revenue Source FY 2019-20	25
Unrestricted Funds Revenue by Major Revenue Source FY 2018-19	
Local Taxes, State Appropriations and Tuition/Fees Revenue	27
Revenue Summary	28

Expenses

Unrestricted Funds Expense by Function	. 31
Expense Summary	. 32
Expense Detail	. 34

Expenses by Leadership Team

Leadership Unit Expense Summary	. 41
Leadership Unit Expense Detail - District President	. 42
Leadership Unit Expense Detail - Executive Vice President	. 43
Leadership Unit Expense Detail - VP - Student & Enrollment Services	. 44
Leadership Unit Expense Detail - VP - Institutional Research	. 46
Leadership Unit Expense Detail - Sr VP - Campus Operations	. 47
Leadership Unit Expense Detail - VP/Provost - McKinney Campus	. 48
Leadership Unit Expense Detail - VP/Provost - Plano Campus	. 50
Leadership Unit Expense Detail - VP/Provost - Frisco Campus	. 52
Leadership Unit Expense Detail - VP/Provost - Wylie Campus	. 54
Leadership Unit Expense Detail - VP/Provost - Technical Campus	
Leadership Unit Expense Detail - Chief of Staff	
Leadership Unit Expense Detail - Chief Talent Officer	

Leadership Unit Expense Detail - Chief Innovation Officer	58
Leadership Unit Expense Detail - VP - Advancement	59
Leadership Unit Expense Detail - Chief Financial Officer	
Leadership Unit Expense Detail - Executive Director - Facilities	62

Taxes & Debt

Tax Rates and Assessed Values 1990-2020	63
Debt Service Schedule of Requirements - General Obligation Bonds	

Supplemental Information

Summary of Recurring and Non-Recurring Supplemental Expenses	67
Composite Financial Index, Core Financial and Other Financial Ratios	73
Enrollment Summary - Actual Contact Hours	75
Enrollment Summary - Actual Credit Hours	76
Enrollment Summary - Credit Headcount Statistics	77
Tuition and Fees - Last Ten Academic Years	78





Introduction



August 27, 2019

Honorable Chairman, Board of Trustees, and District President Collin County Community College District McKinney, TX

Dear Board Members and Residents of the Collin County Community College District:

We are pleased to present the fiscal year 2019-20 Annual Budget for Collin County Community College District. The proposed budget is a collaborative effort guided by the Leadership Team and the Vision 2020 Integrated Strategic and Master Plan. Every organization of the college has had input into this budget through the submission of budget requests that are then reviewed and recommended by the Leadership Team. The College budget process is designed to maximize the use of every available dollar for continued improvement in student success.

Revenue projections are conservative and, therefore, considered reasonably attainable. The proposed total unrestricted revenue for fiscal year 2019-20 of \$212,542,357 represents an increase from fiscal year 2018-19 due mainly to an increase in tax revenues based on increased property values in Collin County. The total property tax rate is \$0.081222 cents per \$100 valuation of taxable property located within the County. This total rate is allocated at \$0.079100 cents for maintenance and operation of the College and \$0.002122 cents for principal and interest on outstanding general obligation bonds. Tuition revenue increases for fiscal year 2019-20 are due to a tuition rate increase approved by the Board of Trustees of \$4 per semester credit hour for in-district students, \$4 per semester credit hour for out-of-district students and \$5 per semester credit hour for other residency classifications. Also, a 5% growth in enrollment was assumed.

This budget reflects the contributions of the Leadership Team and the College staff. It is responsive to students and taxpayers who expect affordable and accessible community college education through quality services enhanced by excellent financial stewardship.

The preparation of this report could not have been accomplished without the services of the entire Administrative Services staff. We would like to express our appreciation for their efforts toward advancing the quality and effectiveness of the College budget. Credit should also be given to the President and the Board of Trustees for their support in maintaining the highest standards of professionalism with regard to the financial operations of Collin College.

Respectfully submitted,

Administrative Services Division





Dr. J. Robert Collins Chairman



Jim Orr Secretary



Stacy Anne Arias



Greg Gomel

BOARD OF TRUSTEES

The Board of Trustees is a nine member governing board that serves without compensation and is elected at large for six-year terms of office by the voters of Collin County. The Board manages and governs the **Collin County Community College** District, provides policy direction, establishes goals, and appoints the faculty and staff. The Board is also responsible for the levy, assessment, and collection of taxes, the issuance of bonds, the adoption of an annual budget, the execution of contracts, and the performance of an annual audit. The Board of Trustees sets campus admission standards consistent with the role and mission of the District. **Regular** board meetings are held the fourth Tuesday of each month and are open to the public. The Collin County Community College District Trustees are committed to the mission and vision of the college. The Board of Trustees provides leadership and direction, as well as represents the college in a wide range of community activities and committees.



Fred Moses



Andrew Hardin Vice Chairman



Dr. Raj Menon Treasurer



Dr. Stacey Donald



Jay Saad



Elected Officials

Board of Trustees	City	<u>Term Expires</u>
J. Robert (Bob) Collins, Ph.D. Chairman, Place 8	Farmersville, Texas	May, 2021
Andrew (Andy) Hardin Vice Chairman, Place 9	Frisco, Texas	May, 2021
Jim Orr Secretary, Place 7	Lucas, Texas	May, 2021
Raj Menon, Ph.D. Treasurer, Place 5	Plano, Texas	May, 2025
Stacy Anne Arias Place 6	Melissa, Texas	May, 2025
Stacey Donald, Ph.D. Place 3	Plano, Texas	May, 2023
Greg Gomel Place 4	Plano, Texas	May, 2025
Fred Moses Place 1	Plano, Texas	May, 2023
Jay Saad Place 2	Plano, Texas	May, 2025

Principal Administrative Officers

Name	Position
Neil Matkin, Ed.D.	District President
Sherry Schumann, Ph.D.	Executive Vice President
Steven Bassett, CPA	Chief Financial Officer
Kim Davison	Chief of Staff
Michael Dickson	Chief Innovation Officer
Toni Jenkins, Ed.D.	Senior Vice President of Campus Operations
Floyd Nickerson	Chief Talent Officer
Jason Parry, P.E.	Executive Director of Facilities



Overview of District

History and Governance

The Collin County Community College District (the "District") was established as a public community college in an election held in Collin County, Texas, on April 6, 1985, in accordance with the laws of the State of Texas, to serve the educational needs of the community. The student body comes primarily from residents of Collin County and surrounding communities. The District is considered to be a special purpose entity, primarily government, according to the definition in Governmental Accounting Standards Board (GASB) Statement 14, *The Financial Reporting Entity*. While the District receives funding from local, state and federal sources and must comply with the spending, reporting and record keeping requirements of these entities, it is not a component unit of any other governmental entity.

The District is governed by an elected, nine-member Board of Trustees (the "Board") that holds regularly scheduled meetings on the fourth Tuesday of each month. At each election (the first Saturday in May in odd-numbered years) Trustees are elected at large to serve in a six-year term. The Board has the final authority to determine and interpret the policies that govern the District and has complete and full control of the District's activities, limited only by the state legislature, the courts and the will of the people as expressed in the Board of Trustee elections. Official Board action is taken only in meetings that comply with the Open Meetings Act and are based on a majority vote of a quorum (five members) of the Board.

In general, the Board provides policy direction and sets goals for the District consistent with the District's role and mission. Besides general Board business, trustees are charged with numerous statutory regulations, including appointing the tax assessor/collector, ordering elections and issuing bonds. The Board is also responsible for appointing the President, setting the tax rate, preparing and adopting a budget for the ensuing fiscal year and employing faculty and other District employees.

District Profile

Collin County is located in the Dallas metropolitan area of North Central Texas and consists of 889 square miles. Collin County continues to be one of the fastest growing areas in the region. The U.S. Census shows a growth rate of 28.5% from 2010 to 2018 in Collin County. The population according to the United States Census Bureau was 782,220 in 2010 and the estimated population as of 2018 is 1,005,146.

The economic base in the county consists of service industries, trade industries, manufacturing, computer technology, electronics, healthcare, finance, insurance, construction, oil and gas, research and agriculture. Major industries with headquarters or divisions located within the district include petroleum research, telecommunications, computer technology, electronics, retail, food industry, vehicle manufacturers and insurance corporations.

Residents of Collin County are typically well-educated, with an estimated 50.9% of the workforce possessing a bachelor's degree or higher according to the U.S. Census Bureau. The local economy has become more diverse as new businesses have migrated into the area. Given the desirability of the location, the wealth of well-trained individuals, the excellence of the school districts and the proximity to family entertainment, including shopping, fine arts, professional sports and entertainment parks, the District is optimistic that Collin County will continue to prosper.

The official service area of Collin County Community College, as defined by the Texas Legislature is the following:

• all of Collin and Rockwall counties, and



• those portions of Denton County within the cities of Frisco and The Colony, and those portions of the county included within the Celina and Prosper school districts

The District offers classes at eight dedicated locations within Collin County and many high schools throughout Collin and Rockwall Counties. General academic (core) and technical and occupational courses are offered at the Plano Campus, the Frisco Campus, the McKinney Campus and the Rockwall Center. Some specific areas of study are only located at a single campus. Since offering its first classes at area high schools in 1985, Collin County Community College District has expanded to serve over 55,000 credit and continuing education students per year.

Plano Campus:

The Plano Campus is located at 2800 East Spring Creek Parkway in Plano, Texas. Classes at the Plano Campus are general academic (core) and workforce classes. Workforce programs include Biotechnology, Interpreter Education, Animation and Game Art, Digital Video, Commercial Photography, Music and Child Development. The campus also houses a Child Development Lab School, a 30,000 square foot Arts Gallery, the 356-seat John Anthony Theatre and the Brinker Tennis Stadium. Basketball and tennis, with competition as a member of the NJCAA Division I, are offered at the Plano Campus.

Frisco Campus:

The Frisco Campus is located at 9700 Wade Boulevard in Frisco, Texas. The Frisco Campus offers general academic (core) courses as well as the Institute of Hospitality and Culinary Education and is the home of the Convergence Technology Center, one of only 36 National Science Foundation Centers. The campus is pioneering a "Green IT" program along with established programs in computer-aided drafting, computer networking and computer science.

McKinney Campus:

The McKinney Campus is located at 2200 West University Drive in McKinney, Texas. Along with general academic (core) classes, Dental Hygiene, Emergency Medical Services Professions, Nursing, Respiratory Care, Health Information Technology, Surgical Technology and Polysomnography programs are offered at the McKinney Campus. Also housed in McKinney are a surgical technology room, dental clinic, hospital lab and an Honors Institute.

Public Safety Training Center:

The Public Safety Training Center opened in the fall of 2018 and is located at 3600 Redbud Boulevard in McKinney, Texas. The Center serves as the home for the Fire Science and Law Enforcement academies at Collin College and will also provide expanded training and professional development opportunities for local fire departments and law enforcement agencies.

Courtyard Center:

The Courtyard Center opened in 1993 and is located at 4800 Preston Park Boulevard in Plano, Texas. Courses offered at the Courtyard Campus include career development, contract and corporate training and personal enrichment. The Continuing Education and Workforce Development offers foreign language training, a wide selection of workforce development classes and Seniors Active in Learning (SAIL). The Center for Workforce and Economic Development provides customized training to qualifying area businesses. The Corporate College at Collin addresses the training, development and talent retention needs of small, medium and large businesses throughout Collin County. The Collin Small Business Development Center offers no cost, customized business consulting and training to help entrepreneurs grow successful businesses. Through the collaboration of Collin College, the U.S. Small Business Administration and the State of Texas, the Collin SBDC promotes business success by providing management education.



Allen Center:

The Allen Center is located within Allen High School at 300 Rivercrest Boulevard in Allen, Texas. This center offers dual credit, regular credit and continuing education classes. The center houses the dual credit partnership program that provides high school students the opportunity to earn dual credit. In addition, continuing education classes are offered at this center to the local community.

Rockwall Center:

The District offers courses to the community in Rockwall at Rockwall ISD College & Career Academy located at 2301 S. John King Boulevard in Rockwall, Texas. Community members may enroll in day or evening classes designed for transfer to universities.

Collin Higher Education Center:

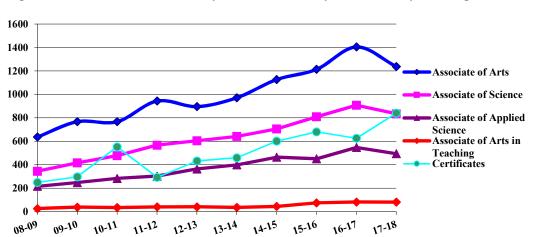
The Collin Higher Education Center opened in 2010. It is located at 3452 Spur 399 in McKinney, Texas. This location houses the administrative departments of the District and classroom space for academic programs. The center also houses several area university partners offering a variety of bachelor's, master's and doctoral degrees.

Future Campuses and Buildings:

In May 2017, Collin County voters approved a \$600 million bond proposal to fund several long-term plans to meet the growing educational and population needs of the county. The Wylie campus is currently under construction with a Fall 2020 scheduled completion date. The Technical Campus in Allen is also currently under construction with a Fall 2020 scheduled completion date. New campuses in Celina and Farmersville and the IT Center of Excellence in Frisco are scheduled for completion in Fall 2021.

Dual Credit:

One of the fastest growing initiatives at the District is its dual credit program. High school students take college classes and receive credit both for their high school diploma and their college degree. More than two thirds of the college district's service area high schools now offer 30 or more dual credit hours. 7,343 students were enrolled in dual credit classes throughout Collin County in the fall of 2018. This is an increase of 31% over the fall 2017 period.







Degrees/Academic Programs for Students:

The College is accredited by the Commission on Colleges of the Southern Association of College and Schools (SACS) to award associate degrees and certificates. An associate degree is an award that normally requires at least two but less than four years of full-time equivalent college work. The District offers four degrees: Associate of Arts, Associate of Arts in Teaching, Associate of Science, Associate of Applied Science and multiple certificates. The College has recently been approved by SACS to offer four-year degrees and will begin offering selected baccalaureate degrees as of January 2020. The first two baccalaureate degrees offered will be a Bachelor of Science in Nursing and a Bachelor of Applied Technology in Cybersecurity.

Regional Accreditation:

Collin County Community College District was successfully reaffirmed in June of 2015. In order to maintain its status as an institution accredited by the Southern Association of Colleges and Schools Commission on Colleges (SACSCOC), the regional accrediting body for higher education institutions in Texas, the District must submit the annual reports, reaffirmation follow-up reports and substantive change reports required between reaffirmation years. The next reaffirmation is in 2025.

Quality Enhancement Plan

The District's Quality Enhancement Plan (QEP) was approved by SACSCOC in June of 2015. The Collin College QEP focuses on Academic Planning. Budget in the amount of \$160,095 was established for fiscal year 2019-20 to support the phased-in implementation of the plan, including the recommendations made by SACSCOC.

Mission Statement

Collin County Community College District is a student and community centered institution committed to developing skills, strengthening character and challenging the intellect. The vision of "Delivering a brighter future for our students and communities" is a significant part of the District's Master Plan.



<u>Core Values</u> Learning Service and Involvement Creativity and Innovation Academic Excellence Dignity and Respect Integrity



Budget Development and Analysis

The budget is a key decision making tool for accomplishing the mission of the District. The Board of Trustees, college officials and college staff use it to make informed decisions regarding provision of services and expenses for capital assets. The process of developing and preparing the budget involves college employees from across the district, looking at long-term perspectives, organizational goals, outcomes, assessments and improvement strategies.

Budget and Accounting Process

Each community college district in Texas is required, by law, to prepare an annual operating budget of anticipated revenues and expenses for the fiscal year beginning September 1. The budget cannot be implemented until adopted by the Board of Trustees. A copy of the approved budget must be filed with the Texas Higher Education Coordinating Board, Legislative Budget Board, Legislative Reference Library and Governor's Office of Budget and Planning by December 1.

Budget Development

The budget development process begins in January and ends in August when the Board of Trustees approves the proposed budget. An initial base allocation is created for each district organization. Organizations within the District receive lists of full-time employees to review for accuracy and adjustments are made for vacant positions.

Budget allocations are prepared based on budgets from the prior years with reductions for nonrecurring expenses and allotments for roll-over encumbrances. Full-time and part-time faculty salaries are also removed from organizational allocations and budgeted by Administrative Services. If necessary, due to financial constraints, allocations may be lowered. The allocations are distributed to leadership team members in March. Leadership team members meet with their direct reports to prepare their budget and supplemental requests. The District's Strategic Plan, Vision 2020, Program Review recommendations and Continuous Improvement Planning cycles are considered when preparing organization budgets.

The budgets for each organization and all requests for supplemental items are due to the Budget Office in May. Supplemental items can include capital requests, additional personnel, and other expenses needed that exceed the initial allocation. The initial budget and supplemental requests are compiled by the budget office and distributed to the Leadership Team for review prior to formal budget meetings held with Administrative Services.

During the formal budget meetings, each leadership team member is given an opportunity to explain their submitted budget requests, including supplemental requests. The Board of Trustees' Finance and Audit Committee further reviews the draft budget and recommends a proposed budget to the District Board for approval. Once approved by the Board of Trustees, the final budget is distributed to the organizational managers and various entities. Budget adjustments resulting in a net increase or decrease to the overall District budget are approved throughout the fiscal year at monthly board meetings.

Subsequent budget transfers are reviewed and approved by the responsible organizational managers. Any budget variances during the year are investigated and corrected monthly by organizational managers and Business Administrative Services.



Accounting Policies

The accounting policies followed by the District in preparing the financial statements are in accordance with the Texas Higher Education Coordinating Board's Annual Financial Reporting Requirements for Texas Public Community and Junior Colleges. The District applies all applicable Governmental Accounting Standards Board (GASB) pronouncements and all applicable Financial Accounting Standard Board (FASB) statements and interpretations issued on or before November 30, 1989, unless they conflict or contradict GASB pronouncements. The District has elected not to apply FASB guidance issued subsequent to November 30, 1989, unless specifically adopted by GASB. The District is reported as a special-purpose government engaged in business-type activities. The District complies with the financial statement presentation required by the Texas Higher Education Coordinating Board (THECB).

Relationship between Budget and Financial Statement Presentation

While the budget presentation format is based on the financial statement presentation format, the following is a summary of major differences:

- In order to ensure compliance and control with various regulatory entities, the budget is maintained utilizing fund accounting principles. Governmental Accounting Standards Board (GASB) requires the audited financial reporting statements combine all funds into a single column for presentation purposes. The budget therefore does not include any adjustments required to consolidate the various funds.
- Effective with fiscal year ending 2014-15, GASB 68 requires the District to record a pension liability related to our proportionate share of the Texas Retirement System unfunded liability. The information to project pension expense is not available until after the end of the fiscal year, therefore no estimation has been made in this year's budget. The District anticipates being able to budget pension expense once historical trends are available.
- Transfers and debt principle payments are presented as expenses for budgetary purposes. These types of items are not recognized as expenses under generally accepted accounting principles (GAAP).

Organizational Structure

Collin County Community College District is governed by the Board of Trustees elected districtwide. The District President reports to the Board of Trustees. The operation and management of the District is carried out by a senior management structure reporting to the President. Each member of the President's Cabinet listed below is an integral part of the District operations.

- District President
- Executive Vice President
- Senior Vice President Campus Operations
- Chief Financial Officer
- Chief of Staff
- Chief Talent Officer
- Chief Innovation Officer
- Executive Director Facilities



- The District President serves as Chief Executive Officer of the Collin County Community College District ensuring that the District's strategic direction and operations are consistent with its mission, purpose and core values and in compliance with state and federal laws, regulations and accreditation guidelines.
- The Executive Vice President is second-in-command and provides executive leadership and strategic direction throughout the District. Working closely with other senior administrators, the Executive Vice President leads an on-going, comprehensive effort districtwide to facilitate and manage programs and services consistent with the District's strategic plan goals, policies and budgetary guidelines.
- The Senior Vice President of Campus Operations provides leadership and direction for the operation of campuses and instructional sites throughout the District. The Senior Vice President of Campus Operations has responsibility for the Vice President/Provosts of each campus.
- The Chief Financial Officer provides broad direction and guidance for all areas of business and financial services, purchasing and auxiliary services within the district.
- The Chief of Staff serves as a strategic advisor and counsel to the District President, creating and maintaining cross-departmental relationships to enable leadership success.
- The Chief Talent Officer directs and evaluates the District's Human Resource Program ensuring compliance with federal and state legislation.
- The Chief Innovation Officer ensures the District's information technology and systems effectively support essential functions and planning.
- The Executive Director of Facilities plans, directs and monitors the activities and operations of the existing campuses as well as the construction of new campuses ensuring the current and future needs of the District are met.

Revenue Sources

The District receives its revenues from a variety of sources. Total unrestricted revenues for fiscal year 2019-20 are projected to increase by \$17,902,005 or a 9.2% overall increase from fiscal year 2018-19 budgeted revenues. Total restricted revenues are projected to increase by \$206,578,583 or a 448.36% overall increase from fiscal year 2018-19 due mainly to the receipt of bond funds of \$200,000,000 in fiscal year 2019-20. Total transfers are projected to increase by \$116,671,127 or 248.42% due mainly to a \$115,629,081 transfer from the 2020 Limited Tax Bond to the Building Fund for costs related to the construction of new campuses and buildings.

State Appropriations

The budgeted revenue from state appropriations is the amount of funds authorized by the Texas Legislature. Institutions are primarily funded from the state based on student contact hours. A contact hour is a standard unit of measure that represents an hour of scheduled academic and technical



instruction given to a student during a semester. For example: a 3 credit hour English class meets for 3 hours per week for 16 weeks. 3 credit hours X 16 weeks = 48 contact hours. Funding is divided between the three categories below and includes the following amounts:

•	Core Operations	\$ 680,406
•	Student Success	\$ 4,946,247
•	Contact Hour Funding	\$ <u>34,207,367</u>
	Total	\$ 39,834,020

Tuition and Fees

Budgeted tuition and fees increased \$2,309,845 or 4.97%. A tuition increase of \$4 per credit hour for in-district residents, \$4 per credit hour for out-of-district residents, and \$5 per credit hour for out-of-state/out-of-country residents is effective beginning in the fall of 2019. An increase in enrollment of 5% was assumed.

Scholarship Allowances

Scholarship allowances increased \$2,200,000 or 40% based on year-to-date actuals.

Property Taxes

Tax revenues increased by \$9,130,782 or 8.34%. Property Tax estimates are based on the certified assessed property values estimated by the Collin County Appraisal District. The District's Maintenance and Operations (M&O) rate is proposed at \$0.079100 per \$100 valuation. The total tax rate (including an assessment of \$0.002122 per \$100 valuation for debt service on general obligation bonds) is \$0.081222 per \$100 valuation. The maximum debt rates authorized are \$0.12 per \$100 valuation for debt service and \$0.08 per \$100 valuation for maintenance and operations.

The District is also subject to the procedural processes and limits as defined in the Texas Comptroller of Public Accounts' "Truth-in-Taxation" manual. These procedures require various public notices and hearings which are usually conducted in August.

Property values increased in fiscal year 2019-20 by 10.04%.

Investment Income

Total Investment income is projected to increase by \$2,535,000. This includes an increase of \$1,485,000 in the Current Unrestricted Fund, \$250,000 in the Stabilization and Startup Fund and \$800,000 in the Building Fund.

Miscellaneous Income

Miscellaneous income is projected to increase by \$575,701. This is due mainly to Indirect Cost Recovery from external grants.



<u>Auxiliary</u>

Auxiliary Enterprises revenue increased by \$1,216,658 due mainly to an increase in Student Housing of \$825,000 and an increase in Catering Services of \$260,000.

Grants and Contracts

Revenue from grants and contracts is budgeted by evaluating the anticipated grants and contracts the District will be awarded during the year and estimating their percent of completion during the year. Revenues from Grants and contracts are projected to increase by \$1,873,296 primarily due to an increase in the National Science Foundation award. The various increases and decreases can be found in the Grant Fund Budget in the Budget section of this document.

State Allocation – Benefits

The District receives an allocation from the state for medical benefits and 50% support for retirement benefits. Since the District is required to show the benefits as on-behalf benefits provided by the State in the Comprehensive Annual Financial Report (CAFR), these benefits are being incorporated into the budget process as revenues. The allocation for medical benefits increased by \$231,475, while an increase in retirement benefits is projected due to an increase in salaries.

Debt Service – General Obligation Bonds

Debt Service decreased by \$2,142,209 or 30.44% for fiscal year 2019-20. This is due to a decrease in Debt Service Taxes and Investment Income.

Transfers

Total transfers increased \$116,671,127 or 248.42% due mainly to a \$116,000,000 transfer from the 2020 Limited Tax Bond Fund to the Building Fund.

Expenses

For fiscal year 2019-20, total unrestricted expenses are projected to increase \$129,000,855 or 69.64%. Total restricted expenses are projected to decrease by \$17,242,747 or 8.44%. Total Transfers are increasing by \$116,671,127 or 248.42%.

Instruction

For fiscal year 2019-20, Instruction expenses increased by \$8,829,380 or 12.10% from fiscal year 2018-19. The majority of the increase is due to new faculty positions, projected annual raises, an increase to the part-time faculty reserve for salaries, a new 403(b) employer match program and startup costs related to the Wylie and Technical campuses.

Public Service

For fiscal year 2019-20, Public Service expenses increased by \$2,975 or 5.57% due to an increase in the allocation amount.



Academic Support

For fiscal year 2019-20, expenses in Academic Support are expected to increase \$5,635,441 or 39.64%. This increase is due to startup costs related to the Wylie and Technical campuses, projected annual raises and a new 403(b) employer match program.

Student Services

For fiscal year 2019-20, expenses in Student Services increased by \$2,217,469 or 15.54%. This was due mainly to startup costs related to the Wylie and Technical campuses, projected annual raises, fiscal year 2018-19 recurring supplemental items and a new 403(b) employer match program.

Institutional Support

For fiscal year 2019-20, expenses in Institutional Support decreased \$889,575 or 1.58%. The majority of this decrease is due to a reduction in the Safety Plan offset by increases in startup costs related to the Wylie and Technical campuses, fiscal year 2018-19 recurring supplemental items, projected annual raises and a new 403(b) employer match program.

Operation and Maintenance of Plant

For fiscal year 2019-20, expenses for Operation and Maintenance of Plant increased by \$3,056,165 or 19.53%. This is due mainly to startup costs related to the Wylie and Technical campuses, an increase in the Reserve for Renewal and Replacement, projected annual raises, fiscal year 2018-19 recurring supplemental items and a new 403(b) employer match program.

Auxiliary Enterprise

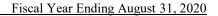
Auxiliary Enterprises expenses increased by \$1,572,813 or 59.93%. This is due mainly to the addition of Student Housing and costs related to Catering.

Supplemental Requests

Additional requests by organizations that were not included in each allocation are accounted for in the Supplemental Reserves. The total amount of the requests including both Unrestricted and Auxiliary Funds is \$7,193,136 with \$4,445,764 being recurring items or personnel and \$2,747,372 being non-recurring. A list of the positions and items may be found at the beginning of the supplemental information section of this document.

Building Fund

Expenses for the Building Fund increased by \$110,039,081 or 1,360.19%. \$2,500,000 is due to a Reserve for Housing. The balance of the increase is for constructions costs for the Technical Campus in Allen, campuses in Wylie, Celina and Farmersville and the IT Center of Excellence in Frisco.





General Obligation Bonds

The Series 2020 bond interest payment will total \$3,000,000. The Series 2018 bond interest and principal payments will total \$17,446,057. The Series 2010 bond interest and principal payments will total \$3,076,675.

2018 Limited Tax Bond Series Fund

Expenses in the 2018 Limited Tax Bond Series Fund for fiscal year 2019-20 are estimated at \$34,429,100 and include costs for the Technical Campus in Allen, campuses in Wylie, Celina and Farmersville and the IT Center of Excellence in Frisco.

2020 Limited Tax Bond Series Fund

Expenses in the 2020 Limited Tax Bond Series Fund for fiscal year 2019-20 are estimated at \$87,413,967 and are mainly costs for the Technical Campus in Allen, campuses in Wylie, Celina and Farmersville, the IT Center of Excellence in Frisco and Phase III and IV costs.

Depreciation

Depreciation Expense for fiscal year 2019-20 is projected at \$12,354,681, an increase of \$2,898,228 from fiscal year 2018-19. The increase is due mainly to depreciation on the new Technical and Wylie campuses.

HB1495 Requirement

House Bill 1495 from the 86th Texas Legislature added a requirement that proposed budgets include a line item indicating the amount of expenditures for "directly or indirectly" influencing or attempting to influence the outcome of legislation or administrative action. The District is a member of the Texas Association of Community Colleges (TACC). TACC works with lawmakers in the Texas Legislature in an ongoing effort to promote solid policies that improve student education across all 50 public community college member districts. TACC dues related to lobbying was 24.2% for fiscal year 2018-19 and is projected to be 23.1% for fiscal year 2019-20 as shown below.

	Actual		В	udget
	Fiscal Year 2018-19		Fis	cal Year
			2019-20	
TACC dues	\$	54,725	\$	54,725
% related to lobbying		24.2%		23.1%
Total TACC dues related to lobbying	\$	13,243	\$	12,641



.11



Budget Summary

Collin County Community College District Summary of Revenues and Expenses Fiscal Year Ending August 31, 2020

		2019-20 Budget		2018-19 Budget		Increase/ (Decrease)	Percent Change
Revenues							
Unrestricted Funds State Appropriations - General Revenue	\$	39,834,020	\$	35,500,001	\$	4,334,019	12.21%
Tuition and Fees	\$	48,788,991	3	46,479,146	\$	2,309,845	4.97%
Scholarship Allowances		(7,700,000)		(5,500,000)		(2,200,000)	40.00%
Taxes for Current Operations		118,601,066		109,470,284		9,130,782	8.34%
Investment Income - Unrestricted Fund		4,070,000		2,585,000		1,485,000	57.45%
Investment Income - Stabilization and Startup Fund		1,200,000		950,000		250,000	26.32%
Investment Income - Building Fund		2,300,000		1,500,000		800,000	53.33%
Miscellaneous		2,214,142		1,638,441		575,701	35.14%
Auxiliary Fund		3,234,138		2,017,480		1,216,658	60.31%
Total Unrestricted Funds		212,542,357		194,640,352		17,902,005	9.20%
Restricted Funds							
Grants and Contracts		33,074,738		31,201,442		1,873,296	6.00%
State Allocation - On-behalf Benefits Debt Service - General Obligation Bonds		8,581,602 4,896,142		7,834,106 7,038,351		747,496 (2,142,209)	9.54% -30.44%
2020 Limited Tax Bond Series		4,890,142		7,038,331		206,100,000	100.00%
Total Restricted Funds		252,652,482		46,073,899		206,578,583	448.36%
Transfers							
Transfer in - Unrestricted to Stabilization and Startup Fund		30,300,000		30,300,000		-	0.00%
Transfer in - Unrestricted (SAFAC) to Auxiliary Fund		220,000		220,000		-	0.00%
Transfer in - Unrestricted to Grant Fund - Matching		110,244		103,138		7,106	6.89%
Transfer in - Unrestricted to Debt Service Fund		15,776,066		10,470,284		5,305,782	50.67%
Transfer in - Stabilization and Startup to Debt Service Fund		1,600,523		5,871,365		(4,270,842)	-72.74%
Transfer in - 2020 Limited Tax Bond to Building Fund Total Transfers		115,629,081 163,635,914		46,964,787		115,629,081 116,671,127	100.00% 248.42%
Total Revenues	\$	(20 020 752	\$	297 670 029	•	341,151,715	118.59%
Total Revenues	3	628,830,753	3	287,679,038	\$	541,151,/15	116.5976
Expenses							
Unrestricted Funds Instruction	\$	81,796,898	\$	72,967,518	\$	8,829,380	12.10%
Public Service	φ	56,360	.э	53,385	φ	2,975	5.57%
Academic Support		19,851,801		14,216,360		5,635,441	39.64%
Student Services		16,483,456		14,265,987		2,217,469	15.54%
Institutional Support		55,538,262		56,427,837		(889,575)	-1.58%
Operation and Maintenance of Plant		18,704,533		15,648,368		3,056,165	19.53%
Scholarship Allowances		(7,700,000)		(5,500,000)		(2,200,000)	40.00%
Auxiliary Fund		4,197,317		2,624,504		1,572,813	59.93%
Reserve for Supplemental Requests - Unrestricted Fund		7,099,972		6,378,630		721,342	11.31%
Reserve for Supplemental Requests - Auxiliary Fund		93,164		77,400		15,764	20.37%
Building Fund Total Unrestricted Funds		118,129,081 314,250,844		8,090,000 185,249,989		110,039,081 129,000,855	1360.19% 69.64%
Restricted Funds Grants and Contracts		33,074,738		31,201,442		1,873,296	6.00%
State Allocation - On-behalf Benefits		8,581,602		7,834,106		747,496	9.54%
Debt Service - General Obligation Bonds		23,522,732		20,519,336		3,003,396	14.64%
2018 Limited Tax Bond Series		34,429,100		144,710,002		(110,280,902)	-76.21%
2020 Limited Tax Bond Series		87,413,967		-		87,413,967	100.00%
Total Restricted Funds		187,022,139		204,264,886		(17,242,747)	-8.44%
Transfers							
Transfer out - Unrestricted to Stabilization and Startup Fund		30,300,000		30,300,000		-	0.00%
Transfer out - Unrestricted (SAFAC) to Auxiliary Fund		220,000		220,000		-	0.00%
Transfer out - Unrestricted to Grant Fund - Matching		110,244		103,138		7,106	6.89%
Transfer out - Unrestricted to Debt Service Fund		15,776,066		10,470,284		5,305,782	50.67%
Transfer out - Stabilization and Startup to Debt Service Fund		1,600,523		5,871,365		(4,270,842)	-72.74%
Transfer out - 2020 Limited Tax Bond to Building Fund Total Transfers		115,629,081 163,635,914		46,964,787		115,629,081 116,671,127	100.00% 248.42%
Subtotal Expenses		664,908,897		436,479,662		228,429,235	52.33%
Other Adjustments							
Depreciation		12,354,681		9,456,453		2,898,228	30.65%
Bond Principal - General Obligation Bonds		(10,520,000)		(6,970,000)		(3,550,000)	50.93%
Capitalized Expenses - Operating		(2,476,647)		(483,973)		(1,992,674)	411.73%
Capitalized Expenses - Supplemental Requests Capitalized Expenses - Building Fund Expenses		(1,146,900) (97,047,363)		- (8,090,000)		(1,146,900) (88,957,363)	100.00% 1099.60%
Capitalized Expenses - 2018 Limited Tax Bond Series		(34,429,100)		(0,000,000)		(34,429,100)	1099.00%
Capitalized Expenses - 2018 Limited Tax Bond Series		(82,374,623)		(144,710,002)		62,335,379	-43.08%
Total Other Adjustments		(215,639,952)		(150,797,522)		(64,842,430)	43.00%
Grand Total Expenses	\$	449,268,945	\$	285,682,140	\$	163,586,805	57.26%
			Ť		_		2

Collin County Community College District Unrestricted Funds Fiscal Year Ending August 31, 2020

	2019-20 Budget	2018-19 Budget		
Revenues and Other Fund Additions				
Current Unrestricted Fund State Appropriations - General Revenue	\$ 39,834,020	\$ 35,500,001	\$ 4,334,019	12.21%
Tuition and Fees	47,469,543	45,128,584	2,340,959	5.19%
Scholarship Allowances	(7,700,000)	(5,500,000)	(2,200,000)	40.00%
Taxes for Current Operations	118,601,066	109,470,284	9,130,782	8.34%
Investment Income	4,070,000	2,585,000	1,485,000	57.45%
Miscellaneous	2,214,142	1,630,441	583,701	35.80%
Total Current Unrestricted Fund	204,488,771	188,814,310	15,674,461	8.30%
Innovation Fund		110.104		100.000/
Tuition and Fees Miscellaneous	-	119,104	(119,104)	-100.00% -100.00%
Total Innovation Fund		8,000	(127,104)	-100.00%
Student Activities Fee Fund				
Tuition and Fees	1,319,448	1,231,458	87,990	7.15%
Total Student Activities Fee Fund	1,319,448	1,231,458	87,990	7.15%
Stabilization and Startup Fund				
Investment Income	1,200,000	950,000	250,000	26.32%
Transfer in - Unrestricted to Stabilization and Startup Fund	30,300,000	30,300,000		0.00%
Total Stabilization and Startup Fund	31,500,000	31,250,000	250,000	0.80%
Total Revenues and Other Fund Additions	\$ 237,308,219	\$ 221,422,872	\$ 15,885,347	7.17%
Expenses and Transfers				
Current Unrestricted Fund	¢ 00 (70 710	¢ 72.077.510	6 7 7 12 102	10.570/
Instruction Public Service	\$ 80,679,710 56,360	\$ 72,967,518 53,385	\$ 7,712,192 2,975	10.57% 5.57%
Academic Support	15,087,004	13,817,225	1,269,779	9.19%
Student Services	14,476,768	13,406,347	1,070,421	7.98%
Institutional Support	49,602,974	51,878,897	(2,275,923)	-4.39%
Operation and Maintenance of Plant	17,647,057	15,648,368	1,998,689	12.77%
Scholarship Allowances	(7,700,000)	(5,500,000)	(2,200,000)	40.00%
Reserve for Supplemental Requests - Unrestricted Fund	7,099,972	6,378,630	721,342	11.31%
Transfer out - Unrestricted to Stabilization and Startup Fund	30,300,000	30,300,000	-	0.00%
Transfer out - Unrestricted to Grant Fund - Matching	110,244	103,138	7,106	6.89%
Transfer out - Unrestricted to Debt Service Fund Total Current Unrestricted Fund	<u> </u>	10,470,284 209,523,792	5,305,782 13,612,363	50.67% 6.50%
Innovation Fund				
Institutional Support - Reserve for Innovation Fund	4,548,940	4,548,940	-	0.00%
Total Innovation Fund	4,548,940	4,548,940	-	0.00%
Student Activities Fee Fund				
Student Services	1,010,170	859,640	150,530	17.51%
Transfer out - Unrestricted (SAFAC) to Auxiliary Fund Total Student Activities Fee Fund	220,000	220,000	150,530	0.00%
i oral Student Activities ree Fund	1,230,170	1,079,640	150,530	13.94%
Stabilization and Startup Fund Instruction	1,117,188	-	1,117,188	100.00%
Academic Support	4,764,797	399,135	4,365,662	1093.78%
Student Services	996,518	-	996,518	100.00%
Institutional Support	1,386,348	-	1,386,348	100.00%
Operation and Maintenance of Plant	1,057,476	-	1,057,476	100.00%
Transfer out - Stabilization and Startup to Debt Service Fund	1,600,523	5,871,365	(4,270,842)	-72.74%
Total Stabilization and Startup Fund	10,922,850	6,270,500	4,652,350	74.19%
Total Expenses and Transfers	\$ 239,838,115	\$ 221,422,872	\$ 18,415,243	8.32%
Change in Net Position	(2,529,896)	-	(2,529,896)	-100.00%
Estimate of Changes in Net Position				
Net Position - beginning of year	\$ 113,854,345	\$ 113,854,345		
Revenues	207,008,219	191,122,872		
Expenses	191,831,282	174,458,085		
Transfers - Additions (deductions)	(17,706,833)	(16,664,787)		
Net increase (decrease for the fiscal year)	<u>(2,529,896)</u> \$ 111 324 449	\$ 113,854,345		
Net Position - end of year	\$ 111,324,449	\$ 113,854,345		

Collin County Community College District Stabilization and Startup Fund Fiscal Year Ending August 31, 2020

	2019-20 Budget	2018-19 Budget	Increase/ (Decrease)	Percent Change
Revenues and Other Fund Additions			<u> </u>	
Investment Income	\$ 1,200,000	\$ 950,000	\$ 250,000	26.32%
Transfer In - Unrestricted to Stabilization and Startup Fund	30,300,000	30,300,000	-	0.00%
Total Revenues and Other Fund Additions	\$ 31,500,000	\$ 31,250,000	\$ 250,000	0.80%
Expenses and Transfers				
Instruction	\$ 1,117,188	\$ -	\$ 1,117,188	100.00%
Academic Support	4,764,797	399,135	4,365,662	1093.78%
Student Services	996,518	-	996,518	100.00%
Institutional Support	1,386,348	-	1,386,348	100.00%
Operation and Maintenance of Plant	1,057,476	-	1,057,476	100.00%
Transfer out - Stabilization and Startup to Debt Service Fund	1,600,523	5,871,365	(4,270,842)	-72.74%
Total Expenses and Transfers	\$ 10,922,850	\$ 6,270,500	\$ 4,652,350	74.19%
Change in Net Position	20,577,150	24,979,500	(4,402,350)	-17.62%
Estimate of Changes in Net Position				
Net Position - beginning of year	\$ 45,019,405	\$ 20,039,905		
Revenues	1,200,000	950,000		
Expenses	9,322,327	399,135		
Transfers - Additions (deductions)	28,699,477	24,428,635		
Net increase (decrease for the fiscal year)	20,577,150	24,979,500		
Net Position - end of year	\$ 65,596,555	\$ 45,019,405		

Collin County Community College District Auxiliary Fund Fiscal Year Ending August 31, 2020

	2019-20 Budget	2018-19 Budget	Increase / (Decrease)	Percent Change
Revenues				
Student Housing	\$ 825,683	\$ -	\$ 825,683	100.00%
Bookstores	925,000	840,000	85,000	10.12%
Food Services/Vending	737,000	711,600	25,400	3.57%
Catering Services	310,000	50,000	260,000	520.00%
Facilities Rental	186,000	180,000	6,000	3.33%
Print Shop	124,500	119,900	4,600	3.84%
Cell Tower	111,955	105,480	6,475	6.14%
Miscellaneous	10,000	6,000	4,000	66.67%
Athletics	4,000	4,500	(500)	-11.11%
Total Revenues	3,234,138	2,017,480	1,216,658	60.31%
Transfers				
Transfer in - Unrestricted (SAFAC) to Auxiliary Fund	220,000	220,000		0.00%
Total Transfers	220,000	220,000	-	0.00%
Total Revenues	\$ 3,454,138	\$ 2,237,480	\$ 1,216,658	54.38%
Expenses				
Auxiliary Services Administration	\$ 482,193	\$ 394,887	\$ 87,306	22.11%
Food Services/Vending	1,124,173	1,003,922	120,251	11.98%
Catering Services	161,100	27,500	133,600	485.82%
Facilities Rental	156,551	145,190	11,361	7.82%
Print Shop	129,499	148,617	(19,118)	-12.86%
Student Housing	1,166,648	-	1,166,648	100.00%
Athletics	800,553	729,788	70,765	9.70%
Scholarships	149,600	149,600	-	0.00%
Refund Petition	27,000	25,000	2,000	8.00%
Reserve for Supplemental Requests - Auxiliary Fund	93,164	77,400	15,764	20.37%
Total Expenses	\$ 4,290,481	\$ 2,701,904	\$ 1,588,577	58.79%
Change in Net Position	(836,343)	(464,424)	(371,919)	44.47%
Estimate of Changes in Net Position				
Net Position	\$ 3,449,085	\$ 3,913,509		
Revenues	3,234,138	2,017,480		
Expenses	4,290,481	2,701,904		
Transfers - Additions (deductions)	220,000	220,000		
Net increase (decrease) for the fiscal year	(836,343)	(464,424)		
Net Position - end of year	\$ 2,612,742	\$ 3,449,085		
		, .,		

Collin County Community College District Building Fund Fiscal Year Ending August 31, 2020

	2019-20 Budget	2018-19 Budget	Increase/ (Decrease)	Percent Change	
Revenues and Other Fund Additions Investment Income	\$ 2,300,000	\$ 1,500,000	\$ 800,000	53.33%	
Transfer in - 2020 Limited Tax Bond to Building Fund Total Revenues and Other Fund Additions	115,629,081 \$ 117,929,081	\$ 1,500,000	115,629,081 \$ 116,429,081	100.00% 7761.94%	
Expenses					
Police Headquarters					
Management, Design & Pre-Construction	\$ -	\$ 517,600	\$ (517,600)	-100.00%	
Investigation, Testing & Verification	-	140,000	(140,000)	-100.00%	
Construction, Equipment & Furnishings	-	6,890,000	(6,890,000)	-100.00%	
Miscellaneous	-	4,400	(4,400)	-100.00%	
Contingency - Construction		538,000 8,090,000	(538,000) (8,090,000)	-100.00% -100.00%	
Technical Campus					
Management, Design & Pre-Construction	1,082,709	-	1,082,709	100.00%	
Investigation, Testing & Verification	531,384	-	531,384	100.00%	
Construction, Equipment & Furnishings	35,749,765	-	35,749,765	100.00%	
Miscellaneous	19,703	-	19,703	100.00%	
Contingency - Construction	530,236		530,236	100.00%	
Total Technical Campus	37,913,797	-	37,913,797	100.00%	
Wylie Campus					
Management, Design & Pre-Construction	992,460	-	992,460	100.00%	
Investigation, Testing & Verification	232,483	-	232,483	100.00%	
Construction, Equipment & Furnishings	33,020,851	-	33,020,851	100.00%	
Miscellaneous	37,871	-	37,871	100.00%	
Contingency - Construction	162,603		162,603	100.00%	
Total Wylie Campus	34,446,268	-	34,446,268	100.00%	
Celina Campus	221.254		221.251	100.000/	
Management, Design & Pre-Construction	221,354	-	221,354	100.00%	
Investigation, Testing & Verification	125,914	-	125,914	100.00%	
Construction, Equipment & Furnishings Miscellaneous	6,889,033	-	6,889,033	100.00%	
Contingency - Construction	6,328 861,570	-	6,328 861,570	100.00% 100.00%	
Total Celina Campus	8,104,199		8,104,199	100.00%	
Farmersville Campus					
Management, Design & Pre-Construction	183,599	-	183,599	100.00%	
Investigation, Testing & Verification	71,573	-	71,573	100.00%	
Construction, Equipment & Furnishings	7,835,758	-	7,835,758	100.00%	
Contingency - Construction	407,132	-	407,132	100.00%	
Total Farmersville Campus	8,498,062	-	8,498,062	100.00%	
IT Center of Excellence					
Management, Design & Pre-Construction	215,741	-	215,741	100.00%	
Investigation, Testing & Verification	115,621	-	115,621	100.00%	
Construction, Equipment & Furnishings	7,423,527	-	7,423,527	100.00%	
Miscellaneous	17,816	-	17,816	100.00%	
Contingency - Construction Total IT Center of Excellence	946,327 8,719,032		946,327 8,719,032	100.00% 100.00%	
Total Phase III and IV	17,947,723	-	17,947,723	100.00%	
Renewal and Replacement					
Student Housing	2,500,000	-	2,500,000	100.00%	
Total Renewal and Replacement	2,500,000	-	2,500,000	100.00%	
Total Expenses	\$ 118,129,081	\$ 8,090,000	\$ 110,039,081	1360.19%	
Change in Net Position	(200,000)	(6,590,000)	6,390,000	-96.97%	
Estimate of Changes in Net Position					
Net Position - beginning of year	\$ 113,313,161	\$ 119,903,161			
Revenues	2,300,000	1,500,000			
Expenses	118,129,081	8,090,000			
Transfers - Additions (deductions)	115,629,081	-			
Net increase (decrease) for the fiscal year	(200,000)	(6,590,000)			
Net Position - end of year	\$ 113,113,161	\$ 113,313,161			

Collin County Community College District Restricted Funds Fiscal Year Ending August 31, 2020

	2019-20 Budget	2018-19 Budget	Increase/ (Decrease)	Percent Change
Student Financial Aid (Title IV)				
Federal Pell Grant	\$ 23,300,000	\$ 23,500,000	\$ (200,000)	-0.85%
Federal SEOG	412,977	397,976	15,001	3.77%
Federal SEOG Match (Transfer from TPEG) FSEOG (Transfer From FWS)	170,480 98,464	165,803	4,677 (969)	2.82% -0.97%
Total Student Financial Aid (Title IV)	23,981,921	99,433 24,163,212	(181,291)	-0.97%
Transfer in - Unrestricted to Grant Fund - Matching	110,244	103,138	7,106	6.89%
Federal Grants	60 0 1 			4.000/
Carl Perkins Annual Allocation	693,177 61,818	686,141	7,036	1.03% 100.00%
Carl Perkins State Leadership Department of Commerce - Regional Innovation Strategies	197,116	240,000	61,818 (42,884)	-17.87%
Department of Transportation - CMVOST	-	521	(521)	-100.00%
National Science Foundation Natl Conv Tech Center - 2016	-	324,452	(324,452)	-100.00%
National Science Foundation Natl Conv Tech Center - 2017	1,554,273	1,145,562	408,711	35.68%
National Science Foundation IT Skills Standards - 2018	1,422,066	-	1,422,066	100.00%
National Science Foundation ACC Bio-Link	-	30,729	(30,729)	-100.00%
National Science Foundation Innovate X	7,576	15,914	(8,338)	-52.39%
National Science Foundation SMARTT - Columbus State	79,511	42,535	36,976	86.93%
SBDC Federal 17/18	-	56,736	(56,736)	-100.00%
SBDC Federal 18/19 SBDC Federal 19/20	31,486	215,214	(183,728)	-85.37%
JLD (10% FWS Auth)	215,214 42,000	39,773	215,214 2,227	100.00% 5.60%
Bulletproof Vest Partnership	5,701	-	5,701	100.00%
Total Federal Grants	4,309,938	2,797,577	1,512,361	54.06%
State Grants				
Texas Public Education Grant	1,970,000	1,850,221	119,779	6.47%
Texas Public Education Grant - Investment Interest	30,000	24,779	5,221	21.07%
Nursing Shortage Reduction 17/18	12,500	101,108	(88,608)	-87.64%
Nursing Shortage Reduction 18/19	118,951	118,951	-	0.00%
Nursing Shortage Reduction over 70 16/17	-	35,947	(35,947)	-100.00%
Nursing Shortage Reduction over 70 17/18	232,657	255,902	(23,245)	-9.08%
Nursing Shortage Reduction over 70 18/19	322,393	210,000	112,393	53.52%
Nursing Shortage Reduction over 70 19/20	320,000	-	320,000	100.00%
SBDC State 17/18 SBDC State 18/19	28,779	10,984 100,700	(10,984) (71,921)	-100.00% -71.42%
SBDC State 19/20	100,700		100,700	100.00%
Skills Development - Small Business Program	17,956	17,550	406	2.31%
Supply Chain Consortium	-	79,123	(79,123)	-100.00%
ASSA ABLOY HNTB Consortium	-	173,359	(173,359)	-100.00%
TEOG RY (Texas Educational Opportunity Grants)	420,000	575,000	(155,000)	-26.96%
TEOG IY (Texas Educational Opportunity Grants)	660,000	501,715	158,285	31.55%
College Access Loans	8,000	15,000	(7,000)	-46.67%
College Readiness and Success Models 18/19	5,100	-	5,100	100.00%
College Readiness and Success Models Completion Funding Ascend Carlisle	67,852	-	67,852	100.00%
Total State Grants	<u> </u>	4,070,339	<u> </u>	100.00% 11.39%
State Allocation - On-behalf Benefits	8,581,602	7,834,106	747,496	9.54%
Private Grants				
Community Reinvestment Grant - SBDC	1,393	1,393	-	0.00%
Miscellaneous SBDC Community Reinvestment Grants	3,864	3,864	10,000	0.00%
SBDC Program Income 17/18 State Farm - Veteran's Resource Center	90,000 10,612	80,000 15,000	(4,388)	12.50% -29.25%
State Farm - Smart Money	14,792	33,476	(18,684)	-55.81%
Capital One Career Pathways		32,081	(32,081)	-100.00%
CE Community Reinvestment	8,359	4,500	3,859	85.76%
High-Tech High Heels	23,245	-	23,245	100.00%
Capital One Building Bridges	76,503	-	76,503	100.00%
State Farm - Career Center	20,000		20,000	100.00%
Total Private Grants	248,768	170,314	78,454	46.06%
Total Revenues and Expenses	\$ 41,766,584	\$ 39,138,686	\$ 2,627,898	6.71%

Collin County Community College District Debt Service Fund General Obligation Bonds Fiscal Year Ending August 31, 2020

	 2019-20 Budget	 2018-19 Budget	 Increase/ (Decrease)	Percent Change
Revenues and Other Fund Additions				
Debt Service Taxes	\$ 3,146,142	\$ 4,188,351	\$ (1,042,209)	-24.88%
Debt Service Taxes - Prior Year	35,000	35,000	-	0.00%
Penalty and Interest - Current Year	7,000	7,000	-	0.00%
Penalty and Interest - Prior Year	8,000	8,000	-	0.00%
Investment Income	1,700,000	2,800,000	(1,100,000)	-39.29%
Transfer In - Unrestricted to Debt Service Fund	15,776,066	10,470,284	5,305,782	50.67%
Transfer In - Stabilization and Startup to Debt Service Fund	 1,600,523	 5,871,365	 (4,270,842)	-72.74%
Total Revenues and Other Fund Additions	\$ 22,272,731	\$ 23,380,000	\$ (1,107,269)	-4.74%
Expenses				
Bond Principal - Series 2010	\$ 2,635,000	\$ 2,530,000	\$ 105,000	4.15%
Bond Interest - Series 2010	441,675	542,875	(101,200)	-18.64%
Bond Principal - Series 2018	7,885,000	4,440,000	3,445,000	77.59%
Bond Interest - Series 2018	9,561,057	13,006,461	(3,445,404)	-26.49%
Bond Interest - Series 2020	 3,000,000	 -	 3,000,000	100.00%
Total Expenses	\$ 23,522,732	\$ 20,519,336	\$ 3,003,396	14.64%
Change in Net Position	(1,250,001)	2,860,664	(4,110,665)	-143.70%
Estimate of Changes in Net Position				
Net Position - beginning of year	\$ 2,928,351	\$ 67,687		
Revenues	4,896,142	7,038,351		
Expenses	23,522,732	20,519,336		
Transfers - Additions (deductions)	 17,376,589	 16,341,649		
Net increase (decrease) for the fiscal year	 (1,250,001)	 2,860,664		
Net Position - end of year	\$ 1,678,350	\$ 2,928,351		


Collin County Community College District 2018 Limited Tax Bond Series Fund Fiscal Year Ending August 31, 2020

	2019-20 Budget	2018-19 Budget	Increase/ (Decrease)	Percent Change	
Revenues					
Bond Proceeds	<u>\$</u>	<u>\$</u>	<u>\$</u>	0.00%	
Total Revenues	<u>\$</u> -	<u>\$</u>	<u> </u>	0.00%	
Expenses and Transfers					
Technical Campus					
Management, Design & Pre-Construction	\$ 433,050	\$ 4,054,672	\$ (3,621,622)	-89.32%	
Investigation, Testing & Verification	210,634	919,061	(708,427)	-77.08%	
Construction, Equipment & Furnishings	19,154,146	63,268,749	(44,114,603)	-69.73%	
Miscellaneous	-	18,494	(18,494)	-100.00%	
Contingency - Construction	212,094	4,045,339	(3,833,245)	-94.76%	
Total Technical Campus	20,009,924	72,306,315	(52,296,391)	-72.33%	
Wylie Campus	207 570	2 729 907	(2,222,227)	05 470/	
Management, Design & Pre-Construction Investigation, Testing & Verification	396,570 94,679	2,728,807	(2,332,237)	-85.47% -88.98%	
Construction, Equipment & Furnishings	11,978,453	859,520 54,335,311	(764,841) (42,356,858)	-77.95%	
Miscellaneous		45,751	(42,330,838)	-100.00%	
Contingency - Construction	65,041	4,207,983	(4,142,942)	-98.45%	
Total Wylie Campus	12,534,743	62,177,372	(49,642,629)	-79.84%	
	,,	•_,-,-,+,+	(,		
Celina Campus					
Management, Design & Pre-Construction	264,584	2,527,800	(2,263,216)	-89.53%	
Investigation, Testing & Verification	-	205,224	(205,224)	-100.00%	
Construction, Equipment & Furnishings	-	1,000,000	(1,000,000)	-100.00%	
Miscellaneous	-	9,084	(9,084)	-100.00%	
Contingency - Construction	344,628	139,274	205,354	147.45%	
Total Celina Campus	609,212	3,881,382	(3,272,170)	-84.30%	
Farmersville Campus					
Management, Design & Pre-Construction	94,700	1,408,058	(1,313,358)	-93.27%	
Investigation, Testing & Verification	8,532	40,112	(31,580)	-78.73%	
Construction, Equipment & Furnishings	-	500,000	(500,000)	-100.00%	
Miscellaneous	-	7,027	(7,027)	-100.00%	
Contingency - Construction	162,853	86,136	76,717	89.06%	
Total Farmersville Campus	266,085	2,041,333	(1,775,248)	-86.97%	
IT Center of Excellence					
Management, Design & Pre-Construction	630,605	2,735,554	(2,104,949)	-76.95%	
Investigation, Testing & Verification	-	168,776	(168,776)	-100.00%	
Construction, Equipment & Furnishings	-	941,161	(941,161)	-100.00%	
Miscellaneous Contingency - Construction	- 279 521	17,816 150,293	(17,816) 228,238	-100.00% 151.86%	
Total IT Center of Excellence	378,531 1,009,136	4,013,600	(3,004,464)	-74.86%	
Total IT Center of Excenence	1,009,130	4,013,000	(3,004,404)	-/4.80/0	
McKinney - Traffic Infrastr/Wayfinding					
Management, Design & Pre-Construction	-	290,000	(290,000)	-100.00%	
Total McKinney - Traffic Infrastr/Wayfinding	-	290,000	(290,000)	-100.00%	
Total Expenses and Transfers	\$ 34,429,100	\$ 144,710,002	\$ (110,280,902)	-76.21%	
	(24, 422, 102)	(144 510 000)	110 000 000	56.010/	
Change in Net Position	(34,429,100)	(144,710,002)	110,280,902	-76.21%	
Estimate of Changes in Net Position					
Net Position - beginning of year	\$ 34,429,100	\$ 183,242,639			
Revenues	-	-			
Expenses - budgeted prior year	34,429,100	144,710,002			
Adjust budgeted expenses to projected actual	-	4,103,537			
Transfers - Additions (deductions)					
Net increase (decrease for the fiscal year)	(34,429,100)	(148,813,539)			
Net Position - end of year	\$ -	\$ 34,429,100			

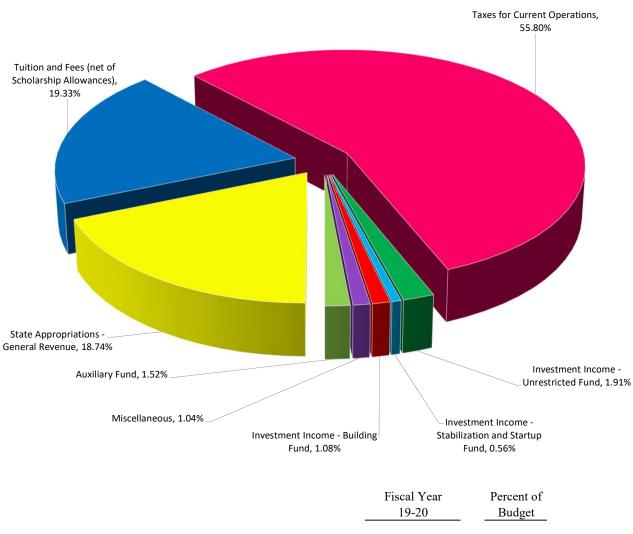
Collin County Community College District 2020 Limited Tax Bond Series Fund Fiscal Year Ending August 31, 2020

	2019-20 Budget	2018-19 Budget	Increase/ (Decrease)	Percent Change
Revenues Bond Proceeds	\$ 200,000,000	\$ -	\$ 200,000,000	100.00%
Donation - City of Allen	6,000,000	φ - -	6,000,000	100.00%
Donation - Allen Economic Development Corporation	100,000		100,000	100.00%
Total Revenues	\$ 206,100,000	<u>\$</u>	\$ 206,100,000	100.00%
Expenses and Transfers				
Bond Issuance	6 502 050	¢.	6 500 050	100.000/
Paying Agent Fees	\$ 502,850	\$ -	\$ 502,850	100.00% 100.00%
Underwriter's Discount Transfer out - 2020 Limited Tax Bond to Building Fund	1,400,000 115,629,081	-	1,400,000 115,629,081	100.00%
Total Bond Issuance	117,531,931		117,531,931	100.00%
Technical Campus				
Management, Design & Pre-Construction	1,054,601	-	1,054,601	100.00%
Investigation, Testing & Verification	408,291	-	408,291	100.00%
Construction, Equipment & Furnishings	18,375,307	-	18,375,307	100.00%
Miscellaneous	76,494	-	76,494	100.00%
Contingency - Construction Total Technical Campus	424,189 20,338,882		424,189 20,338,882	100.00% 100.00%
Total Technical Campus	20,558,882	-	20,558,882	100.0076
Wylie Campus Management, Design & Pre-Construction	967,306		967,306	100.00%
Investigation, Testing & Verification	805,101	-	805,101	100.00%
Construction, Equipment & Furnishings	24,492,963	-	24,492,963	100.00%
Miscellaneous	60,000	-	60,000	100.00%
Contingency - Construction	162,602		162,602	100.00%
Total Wylie Campus	26,487,972	-	26,487,972	100.00%
Celina Campus				
Management, Design & Pre-Construction	278,892	-	278,892	100.00%
Investigation, Testing & Verification	176,196	-	176,196	100.00%
Construction, Equipment & Furnishings	11,481,721	-	11,481,721	100.00%
Contingency - Construction Total Celina Campus	<u>861,570</u> 12,798,379		861,570 12,798,379	100.00% 100.00%
	,,		,, <u>.</u>	
Farmersville Campus Management, Design & Pre-Construction	183,241	_	183,241	100.00%
Investigation, Testing & Verification	145,435	-	145,435	100.00%
Construction, Equipment & Furnishings	7,985,758	-	7,985,758	100.00%
Contingency - Construction	407,133		407,133	100.00%
Total Farmersville Campus	8,721,567	-	8,721,567	100.00%
IT Center of Excellence				
Management, Design & Pre-Construction	262,256	-	262,256	100.00%
Investigation, Testing & Verification	244,826	-	244,826	100.00%
Construction, Equipment & Furnishings	12,372,545	-	12,372,545	100.00%
Contingency - Construction Total IT Center of Excellence	<u>946,327</u> 13,825,954		946,327 13,825,954	100.00% 100.00%
Total Phase III and IV	3,338,363	-	3,338,363	100.00%
Total Expenses and Transfers	\$ 203,043,048	\$ -	\$ 203,043,048	100.00%
	2.05(.052		2.05(.052	100.000/
Change in Net Position	3,056,952	-	3,056,952	100.00%
Estimate of Changes in Net Position				
Net Position - beginning of year	\$ -	\$ -		
Revenues	206,100,000	-		
Expenses	87,413,967	-		
Transfers - Additions (deductions)	(115,629,081)			
Net increase (decrease for the fiscal year)	3,056,952	- <u>-</u>		
Net Position - end of year	\$ 3,056,952	\$:	

This page intentionally left blank.

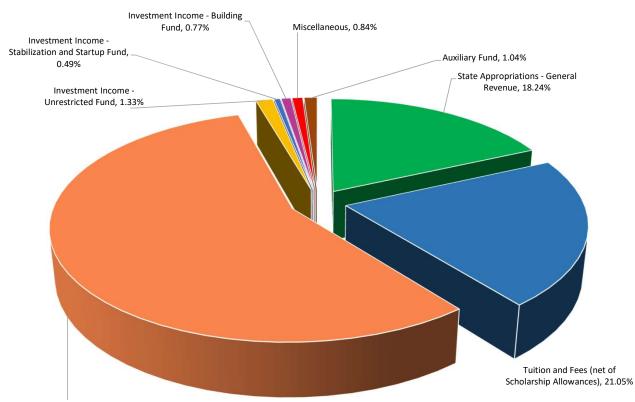


Collin County Community College District Unrestricted Funds Revenue By Major Revenue Source Fiscal Year Ending August 31, 2020



State Appropriations - General Revenue	\$ 39,834,020	18.74%
Tuition and Fees (net of Scholarship Allowances)	41,088,991	19.33%
Taxes for Current Operations	118,601,066	55.80%
Investment Income - Unrestricted Fund	4,070,000	1.91%
Investment Income - Stabilization and Startup Fund	1,200,000	0.56%
Investment Income - Building Fund	2,300,000	1.08%
Miscellaneous	2,214,142	1.04%
Auxiliary Fund	3,234,138	1.52%
Total Unrestricted Funds Revenue	\$ 212,542,357	100.00%

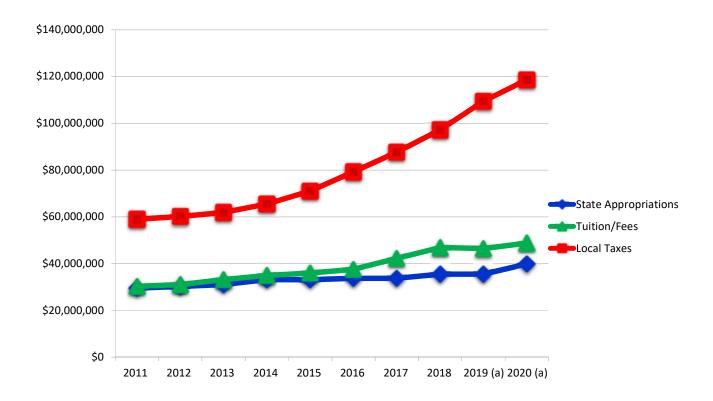
Collin County Community College District Unrestricted Funds Revenue By Major Revenue Source Fiscal Year Ending August 31, 2019



Taxes for Current Operations, 56.24%

		cal Year .8-19	Percent of Budget
State Appropriations - General Revenue	\$ 3	35,500,001	18.24%
Tuition and Fees (net of Scholarship Allowances)	2	10,979,146	21.05%
Taxes for Current Operations	1(9,470,284	56.24%
Investment Income - Unrestricted Fund		2,585,000	1.33%
Investment Income - Stabilization and Startup Fund		950,000	0.49%
Investment Income - Building Fund		1,500,000	0.77%
Miscellaneous		1,638,441	0.84%
Auxiliary Fund		2,017,480	1.04%
Total Unrestricted Funds Revenue	\$ 19	94,640,352	100.00%

Collin County Community College District Local Taxes, State Appropriations and Tuition/Fees Revenue Analysis 2011-2020



Fiscal	Local			State		Tuition/	
Year	 Taxes	Percent	Appropriations		Percent	 Fees	Percent
2011	\$ 59,014,173	49.7%	\$	29,536,937	24.9%	\$ 30,297,756	25.5%
2012	60,160,875	49.5%		30,210,041	24.9%	31,057,391	25.6%
2013	61,935,484	49.1%		31,087,895	24.6%	33,221,237	26.3%
2014	65,550,022	49.1%		33,136,075	24.8%	34,929,574	26.1%
2015	71,060,496	50.7%		33,136,075	23.6%	36,033,867	25.7%
2016	79,282,637	52.7%		33,685,576	22.4%	37,556,748	25.0%
2017	87,683,889	53.6%		33,739,730	20.6%	42,217,413	25.8%
2018	97,235,624	54.1%		35,512,154	19.8%	46,884,407	26.1%
2019 (a)	109,470,284	57.2%		35,500,001	18.5%	46,479,146	24.3%
2020 (a)	118,601,066	57.2%		39,834,020	19.2%	48,788,991	23.5%

(a) Budgeted

Collin County Community College District Revenue Summary Fiscal Year Ending August 31, 2020

Unrestricted Funds

State Appropriations - General Revenue	\$ 39,834,020	\$ 39,834,020	
		 	\$ 39,834,020
Credit Tuition and Fees			
Tuition-Fall	20,984,201		
Tuition-Spring	20,030,373		
Tuition-Summer	6,676,791		
SAFAC	1,319,448		
Other Student Fees	 1,098,710		
Gross Tuition		50,109,523	
Less TPEG Transfers	(1,942,920)		
Less Waivers	(3,944,680)		
Less Scholarship Allowances	 (7,700,000)		
Net Credit Tuition		(13,587,600)	
Continuing Education Tuition and Fees			
Tuition	4,881,195		
Less TPEG Transfers	(284,127)		
Less Waivers	(30,000)		
Total Continuing Education Tuition	 (4,567,068	
Subtotal Tuition and Fees (net of Scholarship Allowances)		 	41,088,991
Taxes for Current Operations			
Current Year Levy	117,276,066		
Delinquent Taxes	800,000		
Penalties & Interest	525,000		
Total Taxes for Current Operations	 525,000	118,601,066	
Total Taxes for Current Operations		 110,001,000	118,601,066
Investment Income			110,001,000
Unrestricted Fund	4,070,000		
Stabilization and Startup Fund	1,200,000		
Building Fund	2,300,000		
Total Investment Income		7,570,000	
M:			7,570,000
Miscellaneous Administrative Cost Allowance	85,504		
Indirect Cost Recovery	524,720		
Work Study Federal Contribution	171,118		
Work Study State Contribution	67,000		
Other Miscellaneous	1,365,800		
Total Miscellaneous	 1,200,000	2,214,142	
		 , , ,	2,214,142
Auxiliary Fund			
Student Housing	825,683		
Bookstores	925,000		
Food Services/Vending	737,000		
Catering Services	310,000		
Facilities Rental	186,000		
Print Shop	124,500		
Cell Tower	111,955		
Miscellaneous	10,000		
Athletics	 4,000		
Total Auxiliary Fund		 3,234,138	2 22 4 4 2 5
			3,234,138

. .

Collin County Community College District Revenue Summary Fiscal Year Ending August 31, 2020

Restricted	Funds
------------	-------


Student Financial Aid (Title IV)		
Federal Pell Grant	23,300,000	
Federal SEOG	412,977	
Federal SEOG Match (Transfer from TPEG)	170,480	
FSEOG (Transfer From FWS)	98,464	
Total Student Financial Aid (Title IV)		23,981,921
		25,701,721
Federal Grants		
Carl Perkins Annual Allocation	693,177	
Carl Perkins State Leadership	61,818	
Department of Commerce - Regional Innovation Strategies	197,116	
National Science Foundation Natl Conv Tech Center 2017	1,554,273	
National Science Foundation IT Skills Standards - 2018	1,422,066	
National Science Foundation Innovate X	7,576	
National Science Foundation SMARTT - Columbus State	79,511	
SBDC Federal 18/19	31,486	
SBDC Federal 19/20	215,214	
JLD (10% FWS Auth)	42,000	
Bulletproof Vest partnership	5,701	
Total Federal Grants		4,309,938
State Grants		
Texas Public Education Grant	1,970,000	
Texas Public Education Grant - Investment Interest	30,000	
Nursing Shortage Reduction 17/18	12,500	
Nursing Shortage Reduction 18/19	118,951	
Nursing Shortage Reduction over 70 17/18	232,657	
Nursing Shortage Reduction over 70 18/19	322,393	
Nursing Shortage Reduction over 70 19/20	320,000	
SBDC State 18/19	28,779	
SBDC State 19/20	100,700	
Skills Development - Small Business Program	17,956	
TEOG RY (Texas Educational Opportunity Grants)	420,000	
TEOG IY (Texas Educational Opportunity Grants)	660,000	
College Access Loans	8,000	
College Readiness and Success Models 18/19	5,100	
College Readiness and Success Models Completion Funding	67,852	
College Access Loans	219,223	
Total State Grants		4,534,111
Private Grants		
Community Reinvestment Grant - SBDC	1,393	
Miscellaneous SBDC Community Reinvestment Grants	3,864	
SBDC Program Income 17/18	90,000	
State Farm - Veteran's Resource Center	10,612	
State Farm - Smart Money	14,792	
CE Community Reinvestment	8,359	
High-Tech High Heels	23,245	
Capital One Building Bridges	76,503	
CE Community Reinvestment	20,000	
Total Private Grants	-	248,768

Total Grants

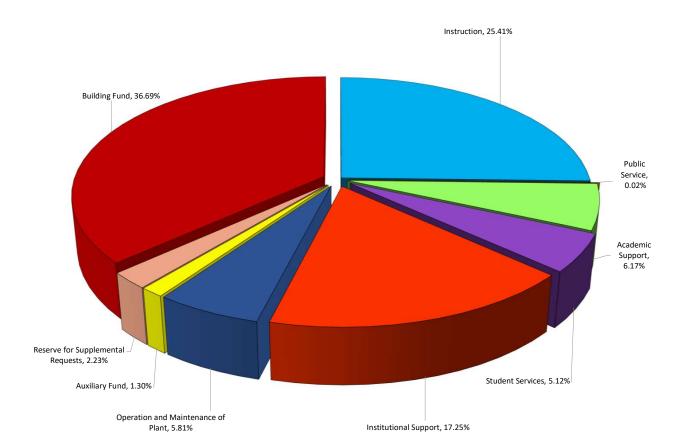
33,074,738

Collin County Community College District Revenue Summary Fiscal Year Ending August 31, 2020

State Allocation - On-behalf Benefits	8,581,602	8,581,602	9 591 (02
Debt Service - General Obligation Bonds			8,581,602
Debt Service Taxes	3,146,142		
Debt Service Taxes - Prior Year	35,000		
Penalty and Interest - Current Year	7,000		
Penalty and Interest - Prior Year	8,000		
Investment Income	1,700,000		
Subtotal		4,896,142	
Total Debt Service - General Obligation Bonds			4,896,142
2020 Limited Tax Bond Series	206,100,000		
		206,100,000	
	-		206,100,000
Transfers			
Transfer in - Unrestricted to Stabilization and Startup Fund	30,300,000		
Transfer in - Unrestricted (SAFAC) to Auxiliary Fund	220,000		
Transfer in - Unrestricted to Grant Fund - Matching	110,244		
Transfer in - Unrestricted to Debt Service Fund	15,776,066		
Transfer in - Stabilization and Startup to Debt Service Fund	1,600,523		
Transfer in - 2020 Limited Tax Bond to Building Fund	115,629,081		
Total Transfers	-	163,635,914	
			163,635,914
Grand Total Revenue			\$ 628,830,753



Collin County Community College District Unrestricted Funds Expense By Function Fiscal Year Ending August 31, 2020



	Fiscal Year 19-20	Percent of Budget
Instruction	\$ 81,796,898	25.41%
Public Service	56,360	0.02%
Academic Support	19,851,801	6.17%
Student Services	16,483,456	5.12%
Institutional Support	55,538,262	17.25%
Operation and Maintenance of Plant	18,704,533	5.81%
Auxiliary Fund	4,197,317	1.30%
Reserve for Supplemental Requests	7,193,136	2.23%
Building Fund	118,129,081	36.69%
Total per Chart	321,950,844	100.00%
Scholarship Allowances	(7,700,000)	
Total Unrestricted Funds Expense	\$ 314,250,844	

Unrestricted Funds

Instruction			
Credit	\$ 78,095,337		
Continuing Education	3,701,561		
Total Instruction		\$ 81,796,898	
		\$	81,796,898
Public Service Salaries	47,120		
Departmental Operating	47,120 9,240		
Total Public Service	 9,240	56,360	
Total Fublic Scivice		 50,500	56,360
Academic Support			,
Credit			
Instructional Leadership	12,197,620		
Libraries	4,185,610		
Academic Support	1,835,873		
Honors Institute	 144,640	10 0/0 740	
Total Academic Support - Credit		18,363,743	
Continuing Education			
Instructional Leadership	868,338		
Academic Support	619,720		
Total Academic Support - Continuing Education	 013,720	1,488,058	
Total Academic Support		 , ,	19,851,801
Student Services			
Admissions and Advising	11,888,032		
Student Financial Aid	2,630,330		
Student Activities	 1,965,094	16 492 456	
Total Student Services		 16,483,456	16,483,456
Institutional Support			10,105,150
Business and Fiscal Management	12,473,861		
Campus Security	9,572,366		
Information Technology/Telecommunications	8,419,373		
Executive Offices	6,664,695		
Grants Management	4,958,491		
Public Relations/Development	3,055,459		
Human Resources	2,451,800		
General College	2,944,294		
TIF Payments	1,496,287		
Institutional Research Other General Institutional	1,203,163 1,059,106		
Tax Appraisal/Collecting/Legal	1,174,005		
Government of Institution	65,362		
Total Institutional Support	 05,502	55,538,262	
		 	55,538,262
Operation and Maintenance of Plant			
Plant Operations	17,496,142		
Grounds Maintenance	 1,208,391		
Total Operation and Maintenance of Plant		 18,704,533	
			18,704,533
Scholarship Allowances			(7,700,000)
Service ship the number			(7,700,000)
Auxiliary Fund			4,197,317

Reserve for Supplemental Requests Reserve for Supplemental Requests - Unrestricted Fund Reserve for Supplemental Requests - Auxiliary Fund	7,099,972 93,164		
Total Reserve for Supplemental Requests	-	7,193,136	7,193,136
Building Fund		-	118,129,081
Total Unrestricted Funds			314,250,844
Restricted Funds			
Grants and Contracts	33,074,738		
State Allocation - On-behalf Benefits	8,581,602		
Debt Service - General Obligation Bonds	23,522,732		
2018 Limited Tax Bond Series	34,429,100		
2020 Limited Tax Bond Series	87,413,967		
Total Restricted Funds	-	187,022,139	
The second se			187,022,139
Transfers	20,200,000		
Transfer out - Unrestricted to Stabilization and Startup Fund	30,300,000		
Transfer out - Unrestricted (SAFAC) to Auxiliary Fund	220,000		
Transfer out - Unrestricted to Grant Fund - Matching	110,244		
Transfer out - Unrestricted to Debt Service Fund	15,776,066		
Transfer out - Stabilization and Startup to Debt Service Fund	1,600,523		
Transfer out - 2020 Limited Tax Bond to Building Fund	115,629,081	1(2(25.014	
Total Transfers	-	163,635,914	162 625 014
		-	163,635,914
Subtotal Expenses			664,908,897
Other Adjustments			
Depreciation	12,354,681		
Bond Principal - General Obligation Bonds	(10,520,000)		
Capitalized Expenses - Operating	(2,476,647)		
Capitalized Expenses - Supplemental Requests	(1,146,900)		
Capitalized Expenses - Building Fund	(97,047,363)		
Capitalized Expenses - 2018 Limited Tax Bond Series	(34,429,100)		
Capitalized Expenses - 2020 Limited Tax Bond Series	(82,374,623)		
Total Other Adjustments	-	(215,639,952)	· · · - · · · · · · · · · · · · · · · ·
		-	(215,639,952)
Grand Total Expenses		=	\$ 449,268,945

stricted Fu	inds	Campus	Org	Salaries	Benefits	Operating Expenses	Capital	Tota
nstruction								
Cred								
	nus Technology Support	McKinney	403500	\$ 511,273	\$ 72,421	\$ 25,000	s -	\$ 60
	ipus Technology Support	Plano	403502	733,037	112,529	88,500	- -	93
	npus Technology Support	CYC	403502	346,361	47,226	4,027	-	39
	ipus Technology Support	Admin	403505	137,758	23,635	1,200,800		1,30
							-	
	npus Technology Support	Frisco	403506	548,979	79,937	51,000	-	6
	npus Technology Support	CHEC	403507	112,891	11,648	15,400	-	1
	npus Technology Support	Allen ISD	403509	89,337	8,579	-	-	
	npus Technology Support	Tech	403510	10,000	820	1,500	-	
	npus Technology Support	Wylie	403512	10,000	820	1,500	-	
	Campus Operations - Reserve for Part-time Faculty Salaries	Admin	452105	22,394,248	-	-	-	22,3
	munications	Plano	600002	84,771	10,943	1,900	-	
Com	nputer Science	Plano	600102	188,559	22,803	1,950	-	2
Com	nputer Science	Online	600103	221,948	35,957	-		2
Com	nputer Science	Frisco	600106	65,565	10,042	1,850	-	
Educa	cation	McKinney	600200	38,122	5,875	200	-	
Educa	cation	Plano	600202	217,008	30,793	5,830	-	2
	cation	Frisco	600206	14,445	1,984	675	-	
	siology	McKinney	600300	194,465	30,225	4,476	-	2
								3
	siology	Plano	600302	302,832	49,217	28,500	-	
	siology	Frisco	600306	77,251	13,426	4,250	-	
Engir	ineering	Plano	600402	77,595	11,095	500	-	
Engir	incering	Online	600403	18,354	3,380	-	-	
Engir	incering	Frisco	600406	68,582	10,121	12,900	-	
0	nputer Maintenance	Frisco	600506	42,774	6,577	-,	-	
	ign Languages	McKinney	600600		0,077	50	-	
	ign Languages	Plano	600600	374,030	59,035	2,700	-	4
							-	4
	ign Languages	Frisco	600606	73,415	10,966	300	-	
Nutri		McKinney	600700	-	-	50	-	
Nutri	rition	Plano	600702	95,621	14,114	1,500	-	1
Nutri	rition	Frisco	600706	74,098	10,067	300	-	
Engli	lish	McKinney	600800	723,539	114,676	1,025	-	8
Engli		Plano	600802	2,074,424	326,035	21,800	-	2,4
Engli		Frisco	600806	1,219,790	195,247	8,300	-	1,4
Engli		Allen ISD	600809	199,578	32,750	500		2
							-	
Speed		McKinney	600900	121,927	24,375	275	-	1
Speed		Plano	600902	371,497	54,186	3,220	-	4
Speed		Frisco	600906	214,810	30,460	350	-	2
Writi	ting Center	McKinney	601000	249,282	19,102	5,280	-	2
Writi	ing Center	Plano	601002	388,785	16,557	36,915	-	4
Writi	ing Center	Frisco	601006	169,872	10,886	4,425	-	1
	ing Ctr (Ctr Acad Assistance)	Tech	601010	13,871	1,614	750	-	
	ing Ctr (Ctr Acad Assistance)	Wylie	601012	13,871	1,614	750		
Biolo		McKinney	601100	873,274	124,335	63,891		1,0
		-		1,474,744	211,631	149,150	-	
Biolo		Plano	601102				-	1,8
Biolo		Frisco	601106	1,170,568	181,526	91,100	-	1,4
Biolo		Tech	601110	13,871	1,794	750	-	
Biolo	ogy	Wylie	601112	59,661	8,395	3,500	-	
Math	hematics	McKinney	601200	583,861	101,947	675	-	(
Math	hematics	Plano	601202	1,655,607	262,746	17,700	-	1,9
	hematics	Frisco	601206	942,443	154,260	4,000		1,1
Math		McKinney	601300	143,129	1,913	1,680		
Math		Plano	601302	540,674	32,045	1,300		-
							-	
Math		Frisco	601306	254,049	20,226	3,350	-	2
Huma	nanities	McKinney	601400	126,055	17,275	375	-	1
Hum	nanities	Plano	601402	303,913	43,295	1,900	-	1
Huma	nanities	Frisco	601406	164,288	25,470	925		1
Hum	nanities	Allen ISD	601409	· · · ·	· -	50		
	grated Reading/Writing	McKinney	601500	53,984	8,095	50		
	grated Reading/Writing	Plano					-	,
			601502	259,655	43,434	2,200	-	2
	grated Reading/Writing	Frisco	601506	137,385	19,800	950	-	
	elopmental - Math	McKinney	601600	255,365	38,499	555	-	2
	elopmental - Math	Plano	601602	440,852	77,931	3,500	-	:
Deve	elopmental - Math	Frisco	601606	323,474	53,314	2,900	-	2
Deve	elopmental - ESL	Plano	601702	207,023	35,546	5,700	-	2
	osophy	McKinney	601800	73,415	12,154	125		
	osophy	Plano	601802	179,449	26,286	1,750	-	2
								-
	osophy	Frisco	601806	77,098	13,126	250	-	
	mistry	McKinney	601900	301,110	46,115	26,180	-	
Chen	mistry	Plano	601902	383,701	56,349	49,725	-	4
Chen	mistry	Frisco	601906	322,764	49,701	27,565	-	4
Chen	mistry	Wylie	601912	8,704	886	500	-	
Geolo		McKinney	602000	97,876	16,008	7,870	-	
Geolo		Plano	602002	195,732	28,790	12,500	_	
							-	-
Geolo		Frisco	602006	174,058	23,075	5,500		-
		Wylie	602012	5,264	558	500	-	
Geolo		McKinney	602100	111,251	12,571	7,455	-	
Geolo Physi		Plano	602102	322,274	50,454	22,500	-	3
		Frisco	602102	224,852	34,110	17,490	-	-
Physi Physi						17,490		-
Physi Physi Physi		Wylie	602112	2,567	37	-	-	
Physi Physi Physi Physi		McKinney	602200	248,476	44,613	650	-	2
Physi Physi Physi Physi Psych	chology	DI	602202	411,354	61,468	5,600	-	
Physi Physi Physi Physi Psych		Plano	602206	255,630	43,725	1,675	-	1
Physi Physi Physi Physi Psych Psych	chology	Frisco			3,518		-	
Physi Physi Physi Physi Psych Psych Psych	zhology zhology zhology	Frisco		44 391		1.1/5		
Physi Physi Physi Psych Psych Psych Psych Crim	hology hology hology inal Justice	Frisco McKinney	602300	44,391 43 424		1,325		
Physi Physi Physi Psycł Psycł Psycł Crim Crim	hology hology ihology ninal Justice ninal Justice	Frisco McKinney Plano	602300 602302	43,424	6,347	1,325 900	-	
Physi Physi Physi Psycł Psycł Psycł Crim Crim Crim	hology hology inal Justice inial Justice inial Justice	Frisco McKinney Plano Online	602300 602302 602303	43,424 75,441	6,347 7,267	900	-	
Physi Physi Physi Psycł Psycł Psycł Crim Crim Crim	hology hology ninal Justice ninal Justice ninal Justice ninal Justice	Frisco McKinney Plano Online Frisco	602300 602302 602303 602306	43,424 75,441 53,828	6,347 7,267 5,248	900 - 1,350	-	
Physi Physi Physi Psycł Psycł Psycł Crim Crim Crim	hology hology inal Justice inial Justice inial Justice	Frisco McKinney Plano Online	602300 602302 602303	43,424 75,441	6,347 7,267	900	-	
Physi Physi Physi Psycł Psycł Crim Crim Crim Crim Crim	hology hology ninal Justice ninal Justice ninal Justice ninal Justice	Frisco McKinney Plano Online Frisco	602300 602302 602303 602306	43,424 75,441 53,828	6,347 7,267 5,248	900 - 1,350	-	
Physi Physi Physi Psycl Psycl Crim Crim Crim Crim Anthi Anthi	hology hology hology ninal Justice ninal Justice ninal Justice ninal Justice ropology	Frisco McKinney Plano Online Frisco Plano	602300 602302 602303 602306 602402	43,424 75,441 53,828	6,347 7,267 5,248	900 - 1,350 3,000	-	

	Fiscal Ye	ai Eliuliig Auş	gust 31, 2020		Orientine		
	Campus	Org	Salaries	Benefits	Operating Expenses	Capital	Total
Economics	Frisco	602506	382,087	65,266	1,300	-	448,653
Economics	Rockwall ISD	602508	57,094	11,417	-	-	68,511
Geography	Frisco	602606	-	-	150	-	150
History	McKinney	602700	323,715	46,895	675	-	371,285
History History	Plano Frisco	602702 602706	960,785 614,380	151,250 96,264	9,506 2,000	-	1,121,541 712,644
History	Allen ISD	602709	37,839	6,756	2,000	-	44,595
Political Science	McKinney	602800	278,103	43,133	450	_	321,686
Political Science	Plano	602802	776,322	124,888	10,416	-	911,626
Political Science	Frisco	602806	554,581	86,409	53,379	-	694,369
Political Science	Rockwall ISD	602808	-	-	85	-	85
Political Science	Allen ISD	602809	13,139	1,837	275	-	15,251
Sociology	McKinney	602900	84,167	13,381	125	-	97,673
Sociology	Plano	602902	266,599	40,812	2,300	-	309,711
Sociology	Frisco	602906	158,833	27,263	350	-	186,446
Visual and Performing Arts	McKinney	603000	-	-	118	-	118
Visual and Performing Arts	Plano	603002	186,852	25,742	29,073	-	241,667
Visual and Performing Arts	Frisco	603006	70,084	12,909	4,125	-	87,118
Theater	Plano	603102	565,466	81,491	105,453	-	752,410
Theater	Frisco	603106	313,846	48,212	250 27,296	-	250 389,354
Photography	Plano Frisco	603202 603206	2,000	48,212	5,924	-	589,554 7,924
Photography Art	McKinney	603300	131,925	22,180	1,250	-	155,355
Art	Plano	603302	751,842	101,137	78,394	19,371	950,744
Art	Frisco	603306	186,026	28,372	14,966	-	229,364
Music	McKinney	603400	82,355	14,562	500	-	97,417
Music	Plano	603402	548,428	77,416	41,217	-	667,061
Music	Frisco	603406	119,910	17,771	2,400	-	140,081
Audio Engineering	Plano	603502	276,938	42,358	13,990	4,500	337,786
Audio Engineering	Frisco	603506	33,497	5,573	8,520	4,000	51,590
American Sign Language	Plano	603602	117,174	13,223	1,050	-	131,447
Child Development-Lab	Plano	603702	410,763	66,316	67,738	4,850	549,667
Child Development	McKinney	603800		-	760	-	760
Child Development	Plano	603802	251,648	35,184	14,734	-	301,566
Child Development	Frisco	603806	72,172	12,005	1,767	-	85,944
Real Estate	Online	603903	67,405	11,910	-	-	79,315
Real Estate	Frisco	603906	51,437	7,941	1,900	-	61,278
Culinary Arts	Online	604003	21,222	4,495	124.500	-	25,717
Culinary Arts Hospitality	Frisco Online	604006 604103	308,458 22,324	50,099 4,594	124,500	-	483,057 26,918
Hospitality	Frisco	604105	30,824	4,594	3,200	-	38,618
Business Administration	Plano	604202	91,965	11,532	900	-	104,397
Business Administration	Frisco	604206	73,074	12,337	200	-	85,611
Accounting	McKinney	604300	63,732	8,836	50	-	72,618
Accounting	Plano	604302	247,020	36,002	2,900	-	285,922
Accounting	Online	604303	2,588	37	-		2,625
Accounting	Frisco	604306	66,749	9,136	500	-	76,385
Marketing	Plano	604502	72,438	9,225	2,650	-	84,313
Marketing	Online	604503	33,955	4,545	-	-	38,500
Marketing	Frisco	604506	11,518	1,097	100	-	12,715
Office Systems Tech	Plano	604602	12,439	1,820	400	-	14,659
Office Systems Tech	Online	604603	161,144	23,610	500	-	185,254
Legal Assistant	Plano	604702	38,706	5,991	425	-	45,122
Legal Assistant	Online	604703	67,167	9,393	-	-	76,560
Legal Assistant	Frisco	604706	46,435	8,056	2,300	-	56,791
E Business	Plano	604802	31,466	4,588	-	-	36,054
E Business E Business	Online Frisco	604803 604806	75,733 93,377	13,001 14,157	700	-	88,734 108,234
	Plano	604806	38,733	6,126	/00	-	44,859
Computer Network Tech Computer Network Tech	Online	604902	52,697	8,727	-	-	61,424
Computer Network Tech	Frisco	604906	281,317	48,062	30,145	_	359,524
Information Tech Cisco	Plano	605002	49,879	6,707	700	-	57,286
Information Tech Cisco	Online	605003	43,379	6,707	-	-	50,086
Info Tech Cisco CCNA	Frisco	605006	207,543	28,468	3,000	-	239,011
Communication Design	McKinney	605100	914	6	-	-	920
Communication Design	Plano	605102	500,524	75,143	26,710	-	602,377
Communication Design	Frisco	605106	-	-	100	-	100
Fire Protection Tech	McKinney	605300	702,791	63,032	188,738	-	954,561
Nursing	McKinney	605400	2,049,322	259,337	290,862	-	2,599,521
Nursing-HSA	Plano ISD	605401	46,911	9,551	14,712	-	71,174
Simulation Lab	McKinney	605500	393,407	29,318	183,592	-	606,317
Respiratory Therapy	McKinney Discus ISD	605600	414,986	47,665	52,403	-	515,054
Respiratory Therapy-HSA Polycompography	Plano ISD McKinney	605601 605700	21,420	4,754	26.625	-	26,174
Polysomnography Diagnostic Medical Sonography	McKinney	605700 605800	151,578	20,001	26,625	-	198,204
Diagnostic Medical Sonography Dental Hygiene	McKinney	605800	204,652 398,876	34,113 48,939	20,740 65,675	-	259,505 513,490
Emergency Medical Tech	McKinney McKinney	606200 606300	398,876 677,341	48,939 69,463	65,675 110,500	-	513,490 857,304
Emergency Medical Tech Emergency Medical Tech-HSA	Plano ISD	606300	4,066	69,463	10,318	-	857,304 14,998
Health Professions	McKinney	606400	349,090	52,261	28,582	-	429,933
Health Professions	Tech	606410	42,380	5,333	2,250		49,963
Health Information Management	McKinney	606800	190,257	30,407	14,943	_	235,607
Health Information Management - HSA	Plano ISD	606801	86,119	15,452		-	101,571
Interpreter Education Program	Plano	606902	81,438	8,953	1,600	-	91,991
Biotechnology	Plano	607102	110,977	12,374	60,549	-	183,900
Electronics Tech	Plano	607202			800	_	800
Convergence Tech	Frisco	607306	63,598	8,926	1,550	-	74,074
Environmental Tech	McKinney	607400	60,602	8,961	4,090	-	73,653
Environmental Tech	Plano	607402	187,051	31,609	11,160	-	229,820
Environmental Tech	Frisco	607406	199,591	31,590	4,000	-	235,181
	Plano	607502	29,175	2,745	300	-	32,220
Computer Information System							
Computer Information System Computer Information System				23.596	-	-	177.857
Computer Information System	Online	607503	154,261 130,023	23,596 20,682	4,050	-	177,857 154,755
			154,261		4,050 650	- -	

	Campus	Org	Salaries	Benefits	Operating Expenses	Capital	Total
Management Development	Online	607603	118,031	19,595			137,626
Management Development	Frisco	607606	29,639	4,976	1,675	-	36,290
CAD	Plano	607702	2,500	-		-	2,500
CAD	Frisco	607706	95,062	14,925	23,900	-	133,887
Interior / Comm Design	Frisco	607806	74,014	12,156	1,800	-	87,970
Surgical	McKinney	607900	276,686	38,105	41,299	-	356,090
Supply Chain Mgmt	Online	608003	13,996	2,547	2 000	-	16,543
Supply Chain Mgmt HVAC	Frisco	608006	27,991 140,305	5,095 19,969	2,900 26,530	-	35,986 186,804
HVAC	Frisco Tech	608106 608110	19,478	2,545	1,500	-	23,523
Construction Management	Frisco	608206	76,453	10,988	19,600	-	107,041
Welding	Frisco	608406	67,388	10,631	19,000	-	78,019
Welding	Tech	608410	19,478	2,545	1,500		23,523
Bio-Medical Repair	Tech	608510	67,388	10,631	3,000	-	81,019
Electrical	Tech	608510	67,388	10,631	3,000	-	81,019
Plumbing	Tech	608710	67,388	10,631	3,000	_	81,019
Building Ops Mgmt	Tech	608810	67,388	10,631	3,000	-	81,019
Carpentry/Safety	Tech	608910	67,388	10,631	3,000	_	81,019
Automotive Service	Tech	609010	115,479	16,684	6,000	-	138,163
Collision Repair	Tech	609110	92,922	13,889	4,500	-	111,31
RN-to-BSN Nursing	McKinney	609200	60,000	10,705	-	-	70,70
LVN	Tech	609310	30,718	3,686	1,500	-	35,904
Industrial Automation	Tech	609510	84,235	12,707	3,750	-	100,692
Construction Lab	Tech	609610	31,244	3,982	2,250		37,470
Cybersecurity	Frisco	609706	6,600		1,600	-	8,200
Cybersecurity - BAT	Frisco	609806	60,000	10,705	-	-	70,70
Insurance Management	Plano	609902	62,895	10,981			73,87
Agriculture	Wylie	610212	23,333	3,108	1,000	-	27,44
Total Credit			67,461,849	6,550,159	4,050,608	32,721	78,095,33
Continuing Education Corporate College	CYC	650105	5,700		179,300		185,00
				70 702		-	
CE Law Enforcement	McKinney CYC	650205 650305	708,108 69,500	79,792	155,891 390,700	-	943,79 460,20
Workforce - Skills Grant CE - Emergency Med Services	McKinney	650305	09,500	-	180	-	400,20
CE - Emergency Med Services CE - Healthcare	McKinney	650505	183,797	28,690	315,879	-	528,36
CE-Veterinary Assistant	McKinney	650605	58,637		8,650	-	75,75
			133,667	8,467 10,703	27,961	-	172,33
CE - Fire Protection	McKinney McKinney	650705				-	
CE-Dental Assisting		650805	61,814	9,060	13,700	-	84,57
CE-Community & Prof Dev	CYC CYC	650905 651005	384,316 10,000	-	23,408 443,825	-	407,72
CE-Training Partners	CYC	651105	379,316	-	10,500	-	453,825 389,816
CE-Computers & Workforce Total Continuing Education	cic	051105	1,994,855	136,712	1,569,994		3,701,561
		-	(0.456.504	((0(071			01 70 (00)
al Instruction		-	69,456,704	6,686,871	5,620,602	32,721	81,796,898
al Instruction dic Service		-		6,686,871		32,721	
al Instruction lic Service CE-Srs Active in Learning (SAIL)	СҮС	440105	47,120	6,686,871	9,240	32,721	56,360
al Instruction dic Service	СҮС	440105 _		6,686,871 -		32,721	
al Instruction lic Service CE-Srs Active in Learning (SAIL)	СУС	440105 _	47,120	6,686,871 - -	9,240	32,721	56,360
al Instruction lic Service CE-Srs Active in Learning (SAIL) al Public Service demic Support	СҮС	440105	47,120	6,686,871 	9,240	32,721	56,36
al Instruction lie Service CE-Srs Active in Learning (SAIL) al Public Service	СҮС	440105 _	47,120	6.686.871 	9,240	32,721	56,36
al Instruction lie Service CE-Srs Active in Learning (SAIL) al Public Service demic Support Credit	CYC McKinney	- 440105 _ 450000	47,120	6,686,871	<u>9,240</u> 9,240 76,227	32,721	56,36
al Instruction lic Service CE-Srs Active in Learning (SAIL) al Public Service demic Support Credit Instructional Leadership Office - Provost Office - Provost		_	47,120 47,120		9,240 9,240	32,721	<u>56,36</u> 56,36
al Instruction lic Service CE-Srs Active in Learning (SAIL) al Public Service demic Support Credit Instructional Leadership Office - Provost Office - Provost Office - Provost	McKinney Plano Frisco	450000	47,120 47,120 309,656	41,498	<u>9,240</u> 9,240 76,227	32,721	<u>56,36</u> 56,36 427,38 510,13
al Instruction lic Service CE-Srs Active in Learning (SAIL) al Public Service demic Support Credit Instructional Leadership Office - Provost Office - Provost	McKinney Plano	450000 450002	47,120 47,120 309,656 322,820	41,498 37,779	9,240 9,240 76,227 149,532	32,721	56,36 56,36 427,38 510,13 434,51
al Instruction lic Service CE-Srs Active in Learning (SAIL) al Public Service demic Support Credit Instructional Leadership Office - Provost Office - Provost Office - Provost Office - Provost Office - Provost Office - Provost	McKinney Plano Frisco Tech Wylie	450000 450002 450006 450010 450012	47,120 47,120 309,656 322,820 279,826 227,060 279,282	41,498 37,779 40,722 29,144 34,641	9,240 9,240 76,227 149,532 113,963 545,270 298,020		56,36 56,36 427,38 510,13 434,51 1,551,47 1,361,94
al Instruction lic Service CE-Srs Active in Learning (SAIL) al Public Service demic Support Credit Instructional Leadership Office - Provost Office - Provost	McKinney Plano Frisco Tech Wylie McKinney	450000 450002 450006 450010 450012 450300	47,120 47,120 309,656 322,820 279,826 227,060 279,282 243,278	41,498 37,779 40,722 29,144 34,641 31,231	9,240 9,240 76,227 149,532 113,963 545,270 298,020 25,021		56,36 56,36 510,13 434,51 1,551,47 1,361,94 299,53
al Instruction lic Service CE-Srs Active in Learning (SAIL) al Public Service demic Support Credit Instructional Leadership Office - Provost Office - Provost Academic Affairs Dean Academic Affairs Dean	McKinney Plano Frisco Tech Wylie McKinney Plano	450000 450002 450010 450012 450300 450300	47,120 47,120 309,656 322,820 279,826 227,060 279,826 227,060 279,282 243,278 520,824	41,498 37,779 40,722 29,144 34,641 31,231 75,108	9,240 9,240 76,227 149,532 113,963 545,270 298,020 25,021 91,773		56,36 56,36 50,13 427,38 510,13 434,51 1,551,47 1,361,94 299,53 687,70
al Instruction lic Service CE-Srs Active in Learning (SAIL) al Public Service demic Support Credit Instructional Leadership Office - Provost Office - Provost Academic Affairs Dean Academic Affairs Dean	McKinney Plano Frisco Tech Wylie McKinney Plano Frisco	450000 450002 450006 450010 450012 450300 450302 450306	47,120 47,120 309,656 322,820 279,826 227,060 279,282 243,278 520,824 266,048	41,498 37,779 40,722 29,144 34,641 31,231 75,108 43,425	9,240 9,240 76,227 149,532 113,963 545,270 298,020 25,021 91,773 23,900		56,36 56,36 427,38 510,13 434,51 1,551,47 1,361,94 299,53 687,70 333,37
al Instruction lic Service CE-Srs Active in Learning (SAIL) al Public Service demic Support Credit Instructional Leadership Office - Provost Office - Provost Office - Provost Office - Provost Office - Provost Office - Provost Academic Affairs Dean Academic Affairs Dean Academic Affairs Dean	McKinney Plano Frisco Tech Wylie McKinney Plano Frisco Tech	450000 450002 450006 450010 450012 450300 450302 4503306 450310	47,120 47,120 309,656 322,820 279,826 227,060 279,282 243,278 520,824 266,048 163,548	41,498 37,779 40,722 29,144 34,641 31,231 75,108 43,425 27,860	9,240 9,240 76,227 149,532 113,963 545,270 298,020 25,021 91,773 23,900 18,750		<u>56,36</u> 56,36 427,38 510,13 434,51 1,551,47 1,361,94 299,53 687,70 333,37 210,15
al Instruction lic Service CE-Srs Active in Learning (SAIL) al Public Service demic Support Credit Instructional Leadership Office - Provost Office - Provost Office - Provost Office - Provost Office - Provost Office - Provost Office - Provost Academic Affairs Dean Academic Affairs Dean	McKinney Plano Frisco Tech Wylie McKinney Plano Frisco Tech Wylie	450000 450002 450006 450010 450010 450300 450300 450300 450300 450310	47,120 47,120 309,656 322,820 279,826 227,060 279,282 243,278 520,824 266,048 163,548 163,548	41,498 37,779 40,722 29,144 34,641 31,231 75,108 43,425 27,860 30,280	9,240 9,240 76,227 149,532 113,963 545,270 298,020 25,021 91,773 23,900 18,750 21,000		56,36 56,36 427,38 510,13 1,551,47 1,361,94 299,53 687,70 333,37 210,15 241,18
al Instruction lic Service CE-Srs Active in Learning (SAIL) al Public Service demic Support Credit Instructional Leadership Office - Provost Office - Provost Academic Affairs Dean Academic Affairs Dean	McKinney Plano Frisco Tech Wylie McKinney Plano Frisco Tech Wylie McKinney	450000 450002 450006 450010 450010 450300 450300 450300 450310 450312 450400	47,120 47,120 309,656 322,820 279,826 227,060 279,282 243,278 520,824 266,048 163,548 163,548 189,908 103,343	41,498 37,779 40,722 29,144 34,641 31,231 75,108 43,425 27,860 30,280 13,869	9,240 9,240 9,240 76,227 149,532 113,963 545,270 298,020 25,021 91,773 23,900 18,750 21,000 3,350		56,36 56,36 427,38 510,13 434,51 1,551,47 1,361,94 299,53 687,70 333,37 210,15 241,18 120,56
al Instruction lic Service CE-Srs Active in Learning (SAIL) al Public Service demic Support Credit Instructional Leadership Office - Provost Office - Provost Academic Affairs Dean Academic Affairs Dean	McKinney Plano Frisco Tech Wylie McKinney Plano Frisco Tech Wylie McKinney Plano	450000 450002 450006 450010 450012 450300 450300 450310 450310 450310 450400	47,120 47,120 309,656 322,820 279,826 227,060 279,282 243,278 520,824 163,548 189,908 103,343 100,304	41,498 37,779 40,722 29,144 34,641 31,231 75,108 43,425 27,860 30,280 13,869 8,227	9,240 9,240 76,227 149,532 113,963 545,270 298,020 25,021 91,773 23,900 18,750 21,000 3,350 3,300		56,36 56,36 510,13 1,551,47 1,361,94 299,53 687,70 333,37 210,15 241,18 120,56 111,83
al Instruction lic Service CE-Srs Active in Learning (SAIL) al Public Service demic Support Credit Instructional Leadership Office - Provost Office - Provost Academic Affairs Dean Academic Affairs Dean	McKinney Plano Frisco Tech Wylie McKinney Plano Frisco Tech Wylie McKinney Plano Frisco	450000 450002 450006 450010 450300 450300 450302 450300 450310 450312 450400 450402 450400	47,120 47,120 309,656 322,820 279,826 227,060 279,282 243,278 520,824 266,048 163,548 189,908 103,343 100,304 107,968	41,498 37,779 40,722 29,144 34,641 31,231 75,108 43,425 27,860 30,280 13,869 8,227 10,259	9,240 9,240 9,240 76,227 149,532 113,963 545,270 298,020 25,021 91,773 23,900 18,750 21,000 3,350 3,300 3,800	750,000 750,000 - - - - - - - - - - - - - - - - -	56,36 56,36 427,38 510,13 434,51 1,551,47 1,361,94 299,53 687,70 333,37 210,15 241,18 120,56 111,83 122,02
al Instruction lic Service CE-Srs Active in Learning (SAIL) al Public Service demic Support Credit Instructional Leadership Office - Provost Office - Provost Academic Affairs Dean Academic Affairs Dean	McKinney Plano Frisco Tech Wylie McKinney Plano Frisco Tech Wylie McKinney Plano Frisco Wylie	450000 450002 450006 450010 450010 450300 450300 450300 450300 450310 450310 450400 450402 450406 450412	47,120 47,120 309,656 322,820 279,826 227,060 279,282 243,278 520,824 266,048 163,548163,548 163,548163,548 163,548 163,548163,548 163,548 163,548163,548 163,548163,548 163,548163,548 163,548163,548 163,548163,548 163,548163,548 163,548163,548 163,548163,548 163,548163,548 163,548163,548 163,548163,548 163,548163,548 163,548163,548 163,548163,548 163,548163,548 163,548163,548 163,548163,548 163,548163,548 163,548	41,498 37,779 40,722 29,144 34,641 31,231 75,108 43,425 27,860 30,280 13,869 8,227 10,259 13,860	9,240 9,240 9,240 76,227 149,532 113,963 545,270 298,020 25,021 91,773 23,900 18,750 21,000 3,350 3,300 3,800 6,000		56,36 56,36 427,38 510,13 434,51 1,551,47 1,361,94 299,53 687,70 333,37 210,15 241,18 120,56 111,83 122,00 113,04
al Instruction lic Service CE-Srs Active in Learning (SAIL) al Public Service demic Support Credit Instructional Leadership Office - Provost Office - Affairs Dean Academic Dean Associate Dean Associate Dean	McKinney Plano Frisco Tech Wylie McKinney Plano Frisco Tech Wylie McKinney Plano Frisco Kinney Plano Frisco Kylie	450000 450002 450006 450010 450012 450300 450302 450306 450310 450310 450400 450402 450400 450402 450402	47,120 47,120 309,656 322,820 279,826 227,060 279,282 243,278 520,824 266,048 103,343 100,304 107,968 93,184 107,967	41,498 37,779 40,722 29,144 34,641 31,231 75,108 43,425 27,860 30,280 13,869 8,227 10,259 13,860 13,859	9,240 9,240 9,240 76,227 149,532 113,963 545,270 298,020 25,021 91,773 23,900 18,750 21,000 3,350 3,300 3,350	750,000 750,000 - - - - - - - - - - - - - - - - -	56,36 56,36 427,38 510,13 434,51 1,551,47 1,361,94 299,53 687,70 333,37 210,15 241,18 120,56 111,83 122,02 113,04 125,17
al Instruction lic Service CE-Srs Active in Learning (SAIL) al Public Service demic Support Credit Instructional Leadership Office - Provost Office - Provost Academic Affairs Dean Academic Affairs Dean Acade	McKinney Plano Frisco Tech Wylie McKinney Plano Frisco Tech Wylie McKinney Plano Frisco Wylie McKinney Plano	450000 450002 450006 450010 450010 450300 450302 450300 450310 450400 450402 450400 450402 450406 450412 450500	47,120 47,120 309,656 322,820 279,826 227,060 279,282 243,278 520,824 266,048 163,548 189,908 103,343 100,304 107,968 93,184 107,967 103,343	41,498 37,779 40,722 29,144 34,641 31,231 75,108 43,425 27,860 30,280 13,869 8,227 10,259 13,860 13,859 12,466	9,240 9,240 9,240 76,227 149,532 113,963 545,270 298,020 25,021 91,773 23,900 18,750 21,000 3,350 3,300 6,000 3,350 3,300	750,000 750,000 - - - - - - - - - - - - - - - - -	<u>56,36</u> 56,36 427,38 510,13 434,51 1,551,47 1,361,94 299,53 687,70 333,37 210,15 241,18 120,56 111,83 122,02 113,04 125,17 119,10
al Instruction lic Service CE-Srs Active in Learning (SAIL) al Public Service demic Support Credit Instructional Leadership Office - Provost Office - Provost Academic Affairs Dean Academic Affairs Dean Associate Dean Associate Dean Associate Dean Associate Dean Associate Dean Associate Dean Associate Dean	McKinney Plano Frisco Tech Wylie McKinney Plano Frisco Tech Wylie McKinney Plano Frisco Wylie McKinney Plano Frisco	450000 450002 450006 450010 450010 450300 450300 450300 450300 450300 450310 450402 450400 450402 450400 450412 450500	47,120 47,120 309,656 322,820 279,826 227,060 279,282 243,278 520,824 266,048 163,548 163,548 163,548 163,548 163,548 163,548 103,343 100,304 107,967 93,184 107,967 103,343 103,814	41,498 37,779 40,722 29,144 34,641 31,231 75,108 43,425 27,860 30,280 13,869 8,227 10,259 13,860 13,859 12,466 13,908	9,240 9,240 9,240 76,227 149,532 113,963 545,270 298,020 25,021 91,773 23,900 18,750 21,000 3,350 3,300 3,800 6,000 3,350 3,300 3,800		56,36 56,36 427,38 510,13 434,51 1,551,47 1,361,94 299,53 687,70 333,37 210,15 241,18 120,56 111,83 122,05 113,04 125,17 119,10 121,52
al Instruction lic Service CE-Srs Active in Learning (SAIL) al Public Service demic Support Credit Instructional Leadership Office - Provost Office - Affairs Dean Academic Dean Associate Dean Associate Dean Associate Dean Associate Dean Associate Dean Associate Dean Associate Dean	McKinney Plano Frisco Tech Wylie McKinney Plano Frisco Tech Wylie McKinney Plano Frisco Wylie McKinney Plano Frisco McKinney	450000 450002 450006 450010 450012 450300 450302 450306 450310 450310 450400 450402 450400 450402 450402 450500 450506 450506	47,120 47,120 309,656 322,820 279,826 227,060 279,282 243,278 520,824 266,048 103,343 100,304 107,968 93,184 107,967 103,343 103,814 285,572	41,498 37,779 40,722 29,144 34,641 31,231 75,108 43,425 27,860 30,280 13,869 8,227 10,259 13,860 13,859 12,466 13,908 52,748	9,240 9,240 9,240 76,227 149,532 113,963 545,270 298,020 25,021 91,773 23,900 18,750 21,000 3,350 3,300 3,350 3,300 3,350 3,300 23,510		56,36 56,36 510,13 510,13 1,551,47 1,361,94 299,53 687,70 333,37 210,15 241,18 120,56 111,83 122,02 113,04 125,17 119,10 121,52 361,83
al Instruction lic Service CE-Srs Active in Learning (SAIL) al Public Service demic Support Credit Instructional Leadership Office - Provost Office - Provost Academic Affairs Dean Academic Dea	McKinney Plano Frisco Tech Wylie McKinney Plano Frisco Tech Wylie McKinney Plano Frisco Wylie McKinney Plano Frisco	450000 450002 450006 450010 450010 450300 450300 450300 450300 450300 450310 450402 450400 450402 450400 450412 450500	47,120 47,120 309,656 322,820 279,826 227,060 279,282 243,278 520,824 266,048 163,548 163,548 163,548 163,548 163,548 163,548 103,343 100,304 107,967 93,184 107,967 103,343 103,814	41,498 37,779 40,722 29,144 34,641 31,231 75,108 43,425 27,860 30,280 13,869 8,227 10,259 13,860 13,859 12,466 13,908	9,240 9,240 9,240 76,227 149,532 113,963 545,270 298,020 25,021 91,773 23,900 18,750 21,000 3,350 3,300 3,800 6,000 3,350 3,300 3,800		56,36 56,36 510,13 510,13 1,551,47 1,361,94 299,53 687,70 333,37 210,15 241,18 120,56 111,83 122,02 113,04 125,17 119,10 121,52 361,83
al Instruction lic Service CE-Srs Active in Learning (SAIL) al Public Service demic Support Credit Instructional Leadership Office - Provost Office - Provost Academic Affairs Dean Academic Affairs Dean Associate Dean Associate Dean Associate Dean Associate Dean Morkforce Dean Workforce Dean	McKinney Plano Frisco Tech Wylie McKinney Plano Frisco Wylie McKinney Plano Frisco Wylie McKinney Plano Frisco McKinney Plano Frisco	450000 450002 450006 450010 450010 450300 450300 450300 450300 450310 450310 450402 450400 450402 450400 450500 450500 450500 450500	47,120 47,120 309,656 322,820 279,826 227,060 279,282 243,278 520,824 266,048 163,548 189,908 103,343 100,304 107,968 93,184 107,967 103,343 103,814 285,572 231,345 381,287	41,498 37,779 40,722 29,144 34,641 31,231 75,108 43,425 27,860 30,280 13,869 8,227 10,259 13,860 13,859 12,466 13,908 52,748 34,094 59,364	9,240 9,240 9,240 76,227 149,532 113,963 545,270 298,020 25,021 91,773 23,900 18,750 21,000 3,350 3,300 3,350 3,300 3,350 3,300 3,350 23,510 44,886 34,954	750,000 750,000	56,36 56,36 427,38 510,13 434,51 1,551,47 1,361,94 299,53 687,70 333,77 210,15 241,18 120,50 113,04 125,17 119,10 121,52 361,83 310,32 475,60
al Instruction lic Service CE-Srs Active in Learning (SAIL) al Public Service demic Support Credit Instructional Leadership Office - Provost Office - Affairs Dean Academic Dean Associate Dean Associate Dean Associate Dean Workforce Dean Workforce Dean Workforce Dean	McKinney Plano Frisco Tech Wylie McKinney Plano Frisco Tech Wylie McKinney Plano Frisco Wylie McKinney Plano Frisco McKinney Plano Frisco Tech	450000 450002 450006 450010 450012 450300 450302 450306 450310 450310 450402 450400 450402 450402 450500 450500 450506 450600 450606	47,120 47,120 309,656 322,820 279,826 227,060 279,282 243,278 520,824 266,048 163,548 189,908 103,343 100,304 107,967 103,343 103,345 103,343	41,498 37,779 40,722 29,144 34,641 31,231 75,108 43,425 27,860 30,280 13,869 8,227 10,259 13,860 13,859 12,466 13,908 52,748 34,094 59,364 30,982	9,240 9,240 9,240 76,227 149,532 113,963 545,270 298,020 25,021 91,773 23,900 18,750 21,000 3,350 3,300 3,350 3,300 3,350 3,300 3,800 23,510 44,886 34,954 20,750		56,36 56,36 56,36 510,13 434,51 1,551,47 1,361,94 299,53 687,70 333,37 210,15 241,18 120,56 111,83 122,02 113,04 125,17 119,10 121,52 361,83 310,32 475,60 239,90
al Instruction lic Service CE-Srs Active in Learning (SAIL) al Public Service demic Support Credit Instructional Leadership Office - Provost Office - Provost Academic Affairs Dean Academic A	McKinney Plano Frisco Tech Wylie McKinney Plano Frisco Tech Wylie McKinney Plano Frisco Wylie McKinney Plano Frisco McKinney Plano Frisco McKinney	450000 450002 450006 450010 450010 450300 450302 450300 450310 450310 450400 450400 450400 450400 450400 450500 450500 450500 450600 450600 450600	47,120 47,120 309,656 322,820 279,826 227,060 279,282 243,278 520,824 266,048 163,548 189,908 103,343 100,304 107,967 103,343 103,814 107,967 103,343 103,814 107,967 231,345 381,287 188,173 96,446	41,498 37,779 40,722 29,144 34,641 31,231 75,108 43,425 27,860 30,280 13,869 8,227 10,259 13,860 13,859 12,466 13,908 52,748 34,094 59,364 30,982 11,900	9,240 9,240 9,240 76,227 149,532 113,963 545,270 298,020 25,021 91,773 23,900 18,750 21,000 3,350 3,300 3,350 3,300 3,380 3,300 3,380 23,510 44,886 34,954 20,750 3,350	750,000 750,000 750,000 - - - - - - - - - - - - - - - - -	56,36 56,36 427,38 510,13 434,51 1,551,47 1,361,94 299,53 687,70 333,37 210,15 241,18 120,55 111,88 122,02 113,04 125,17 119,10 121,52 361,83 310,32 475,66 239,90 111,69
al Instruction lic Service CE-Srs Active in Learning (SAIL) al Public Service demic Support Credit Instructional Leadership Office - Provost Office - Provost Academic Affairs Dean Academic Affairs Dean Associate Dean Associate Dean Workforce Dean Workforce Dean Workforce Dean Workforce Dean Workforce Dean	McKinney Plano Frisco Tech Wylie McKinney Plano Frisco Tech Wylie McKinney Plano Frisco Wylie McKinney Plano Frisco McKinney Plano Frisco Tech McKinney Plano Frisco Tech	450000 450002 450006 450010 450010 450300 450300 450300 450300 450310 450402 450400 450402 450400 450500 450500 450500 450500 450600 450600 450600 450600	47,120 47,120 309,656 322,820 279,826 227,060 279,282 243,278 520,824 163,548 189,908 103,343 100,304 107,967 103,343 103,344 285,572 231,345 381,287 188,173 96,446 103,304	41,498 37,779 40,722 29,144 34,641 31,231 75,108 43,425 27,860 30,280 13,869 8,227 10,259 13,860 13,869 13,859 13,860 13,859 13,860 13,908 52,748 34,094 59,364 30,982 11,900 13,620	9,240 9,240 9,240 76,227 149,532 113,963 545,270 298,020 25,021 91,773 23,900 18,750 21,000 3,350 3,300 3,3800 3,3800 3,3800 3,3800 3,3800 23,510 44,886 34,954 20,750 3,350 5,500		56,36 56,36 427,38 510,13 434,51 1,551,47 1,361,94 299,53 687,70 333,37 210,15 241,18 122,02 113,04 125,17 119,10 121,52 361,83 310,32 475,66 239,90 111,69 239,90 111,69 212,42
al Instruction lic Service CE-Srs Active in Learning (SAIL) al Public Service demic Support Credit Instructional Leadership Office - Provost Office - Provost Academic Affairs Dean Academic Dean Associate Dean Workforce Dean Workforce Dean Workforce Dean Associate Dean Associate Dean Associate Dean	McKinney Plano Frisco Tech Wylie McKinney Plano Frisco Tech Wylie McKinney Plano Frisco Wylie McKinney Plano Frisco Tech McKinney Plano Frisco Tech McKinney Plano Frisco Tech	450000 450002 450006 450010 450012 450300 450302 450306 450310 450310 450400 450402 450400 450402 450500 450500 450506 450506 450600 450606 450606 450700 450702 450706	47,120 47,120 309,656 322,820 279,826 227,060 279,282 243,278 520,824 266,048 163,548 189,908 103,343 100,304 107,967 103,343 103,814 285,572 231,345 381,287 188,173 96,446 103,304 107,968	41,498 37,779 40,722 29,144 34,641 31,231 75,108 43,425 27,860 30,280 13,869 8,227 10,259 13,860 13,859 12,466 13,908 52,748 34,094 59,364 30,982 11,900 13,620 15,652	9,240 9,240 9,240 76,227 149,532 113,963 545,270 298,020 25,021 91,773 23,900 18,750 21,000 3,350 3,300 3,350 3,300 3,800 23,510 44,886 34,954 20,750 3,350 5,500 3,800		56,36 56,36 56,36 510,13 434,51 1,551,47 1,361,94 299,53 687,70 333,37 210,15 241,18 120,56 111,83 122,02 113,04 125,17 119,10 121,52 361,83 310,32 3475,66 239,90 111,66 122,42 127,42
al Instruction lic Service CE-Srs Active in Learning (SAIL) al Public Service demic Support Credit Instructional Leadership Office - Provost Office - Provost Academic Affairs Dean Academic Affairs/Workforce Dean Associate Dean Associate Dean Associate Dean Morkforce Dean Workforce Dean Workforce Dean Workforce Dean Workforce Dean Workforce Dean Associate Dean	McKinney Plano Frisco Tech Wylie McKinney Plano Frisco Tech Wylie McKinney Plano Frisco Wylie McKinney Plano Frisco McKinney Plano Frisco Tech McKinney Plano Frisco Frisco Tech McKinney Plano Frisco Frisco Tech	450000 450002 450006 450010 450010 450300 450302 450300 450310 450310 450400 450400 450400 450400 450400 450500 450500 450500 450600 450600 450600 450600 450600 450600 450600 450700 450700	47,120 47,120 309,656 322,820 279,826 227,060 279,282 243,278 520,824 266,048 163,548 189,908 103,343 100,304 107,968 93,184 107,967 103,343 103,814 107,968 33,184 107,967 138,173 96,446 103,304 107,968	41,498 37,779 40,722 29,144 34,641 31,231 75,108 43,425 27,860 30,280 13,869 8,227 10,259 13,860 13,859 12,466 13,908 52,748 34,094 59,364 30,982 11,900 13,620 15,652 15,171	9,240 9,240 9,240 76,227 149,532 113,963 545,270 298,020 25,021 91,773 23,900 18,750 21,000 3,350 3,300 3,350 3,300 3,300 3,300 3,300 3,300 3,300 3,300 3,300 3,300 3,300 3,350 3,350 5,500		56,36 56,36 427,38 510,13 434,51 1,551,47 1,361,94 299,53 687,70 333,37 210,15 241,18 120,55 111,88 122,02 113,04 125,17 119,10 121,52 361,83 310,32 475,66 239,90 111,69 122,42 127,65
al Instruction lic Service CE-Srs Active in Learning (SAIL) al Public Service demic Support Credit Instructional Leadership Office - Provost Office - Provost Academic Affairs Dean Academic Affairs Dean Associate Dean	McKinney Plano Frisco Tech Wylie McKinney Plano Frisco Tech Wylie McKinney Plano Frisco Wylie McKinney Plano Frisco Tech McKinney Plano Frisco Tech McKinney Plano Frisco Tech	450000 450002 450006 450010 450010 450300 450302 450300 450302 450300 450402 450400 450402 450400 450500 450500 450500 450500 450500 450500 450500 450500 450500 450700 450700 450700 450700	47,120 47,120 309,656 322,820 279,826 227,060 279,282 243,278 520,824 163,548 189,908 103,343 100,304 107,968 93,184 107,967 103,343 103,343 103,344 107,968 193,184 107,967 103,343 103,344 107,968 103,304 107,968 106,986 98,624	41,498 37,779 40,722 29,144 34,641 31,231 75,108 43,425 27,860 30,280 13,869 8,227 10,259 13,860 13,869 13,986 13,986 13,986 13,986 13,986 13,986 13,986 13,986 14,994 14,994 14,994 14,994	9,240 9,240 9,240 76,227 149,532 113,963 545,270 298,020 25,021 91,773 23,900 18,750 21,000 3,350 3,300 3,380 3,300 3,380 3,300 3,380 3,300 3,380 23,510 44,886 34,954 20,750 3,350 5,500 5,500 5,500	750,000 750,000 	56,36 56,36 56,36 510,13 434,51 1,551,47 1,361,94 299,53 687,70 333,37 210,15 241,18 120,20 113,04 125,17 119,10 121,52 361,83 310,32 239,90 112,42 127,42 127,42 127,42 127,62 116,46
al Instruction lic Service CE-Srs Active in Learning (SAIL) al Public Service demic Support Credit Instructional Leadership Office - Provost Office - Provost Academic Affairs Dean Academic Affairs Dean Associate Dean HVAC/Welding Admin	McKinney Plano Frisco Tech Wylie McKinney Plano Frisco Tech Wylie McKinney Plano Frisco Wylie McKinney Plano Frisco Tech McKinney Plano Frisco Tech McKinney Plano Frisco Tech	450000 450002 450006 450010 450012 450300 450302 450306 450310 450310 450400 450400 450402 450400 450402 450500 450500 450500 450500 450500 450500 450600 450600 450700 450700 450700 450700 450700 450806 450806	47,120 47,120 309,656 322,820 279,826 227,060 279,282 243,278 520,824 266,048 163,548 189,908 103,343 100,304 107,968 93,184 107,967 103,343 103,814 285,572 231,345 381,287 188,173 96,446 103,304 107,968 106,986 98,624 74,829	41,498 37,779 40,722 29,144 34,641 31,231 75,108 43,425 27,860 30,280 13,869 8,227 10,259 13,860 13,859 12,466 13,908 52,748 34,094 59,364 30,982 11,900 13,620 15,652 15,171 12,844 12,116	9,240 9,240 9,240 76,227 149,532 113,963 545,270 298,020 25,021 91,773 23,900 18,750 21,000 3,350 3,300 3,350 3,300 3,800 6,000 3,350 3,350 3,350 3,350 3,350 3,350 3,350 5,500 3,800 5,500 5,000 6,000		56,36 56,36 56,36 510,13 434,51 1,551,47 1,361,94 299,53 687,70 333,37 210,15 241,18 120,56 111,83 122,02 113,04 125,17 119,10 121,52 361,83 310,32 475,60 239,90 111,69 122,42 127,42 127,45 116,46 92,94
al Instruction lic Service CE-Srs Active in Learning (SAIL) al Public Service demic Support Credit Instructional Leadership Office - Provost Office - Provost Academic Affairs Dean Academic Dean Aca	McKinney Plano Frisco Tech Wylie McKinney Plano Frisco Tech Wylie McKinney Plano Frisco Wylie McKinney Plano Frisco McKinney Plano Frisco Tech McKinney Plano Frisco Tech McKinney Plano Frisco Tech Plano	450000 450002 450006 450010 450010 450300 450302 450300 450310 450310 450400 450400 450400 450400 450400 450500 450500 450500 450600 450600 450600 450600 450600 450700 450700 450700 450700 4508000 4508000 4508000 4508000 4508000 4508000 45080000 45080000 45080000 45080000000000	47,120 47,120 309,656 322,820 279,826 227,060 279,282 243,278 520,824 266,048 163,548 189,908 103,343 100,304 107,968 93,184 107,967 103,343 103,814	41,498 37,779 40,722 29,144 34,641 31,231 75,108 43,425 27,860 30,280 13,869 8,227 10,259 13,860 13,859 12,466 13,908 52,748 34,094 59,364 30,982 11,900 13,620 15,652 15,171 12,844 12,116 12,205	9,240 9,240 9,240 76,227 149,532 113,963 545,270 298,020 25,021 91,773 23,900 18,750 21,000 3,350 3,300 3,350 3,300 3,300 3,300 3,300 3,300 3,300 3,300 3,300 3,300 3,300 3,300 3,350 5,500 5,500 5,500		56,36 56,36 427,38 510,13 434,51 1,551,47 1,361,92 299,53 687,70 333,37 210,15 241,18 120,55 111,88 122,02 113,04 (25,17) 119,10 121,55 361,88 3,310,32 475,66 (239,90 111,66 (239,90 111,66 (239,90 111,66 (239,90 111,66 (239,90 111,66 (239,90 111,66 (239,90 111,66 (239,90 111,66 (239,90 (211,67) (211,61) (211
al Instruction lic Service CE-Srs Active in Learning (SAIL) al Public Service demic Support Credit Instructional Leadership Office - Provost Office - Provost Academic Affairs Dean Academic Affairs Dea	McKinney Plano Frisco Tech Wylie McKinney Plano Frisco Tech Wylie McKinney Plano Frisco Wylie McKinney Plano Frisco McKinney Plano Frisco Tech McKinney Plano Frisco Frisco Plano Frisco Frisco Plano Frisco Frisco Plano Frisco Plano Frisco Plano Frisco Plano Frisco Plano Frisco Plano Frisco Plano Frisco Frisco Plano Frisco Frisco Frisco Plano Frisco Frisco Frisco Plano Frisco Frisco Plano Frisco Fris	450000 450002 450016 450012 450300 450302 450300 450312 450300 450312 450400 450402 450400 450402 450400 450402 450502 450502 450500 450602 450500 450602 4507000 45070000000000	47,120 47,120 309,656 322,820 279,826 227,060 279,282 243,278 520,824 163,548 189,908 103,343 100,304 107,968 103,343 100,304 107,968 93,184 107,967 103,343 103,343 103,343 103,343 103,344 107,967 103,343 103,344 107,968 98,624 74,829 103,814 111,304	41,498 37,779 40,722 29,144 34,641 31,231 75,108 43,425 27,860 30,280 13,869 13,869 13,869 13,869 13,869 13,869 13,859 12,466 13,908 52,748 34,094 59,364 30,982 11,900 13,620 15,652 15,171 12,844 12,116 12,505 13,189	9,240 9,240 9,240 76,227 149,532 113,963 545,270 298,020 25,021 91,773 23,900 3,350 3,300 3,350 3,300 3,350 3,300 3,350 3,300 3,350 3,350 3,350 3,350 3,350 3,350 3,350 3,350 3,350 3,350 3,350 5,500 5,500 5,500 5,500 5,500 6,000 5,500		56,36 56,36 56,36 56,36 510,13 434,51 1,551,47 1,361,94 299,53 687,70 333,37 210,15 241,18 120,02 113,04 125,17 119,10 121,52 361,83 310,32 239,90 111,64 122,42 127,42 127,42 127,42 127,42 121,81 120,42 127,42 121,81 129,44 121,81 121,82
al Instruction lic Service CE-Srs Active in Learning (SAIL) al Public Service demic Support Credit Instructional Leadership Office - Provost Academic Affairs Dean Acad	McKinney Plano Frisco Tech Wylie McKinney Plano Frisco Tech Wylie McKinney Plano Frisco Wylie McKinney Plano Frisco McKinney Plano Frisco Tech McKinney Plano Frisco Tech McKinney Plano Frisco Tech Plano Frisco Tech Plano Frisco Tech Plano Frisco Tech	450000 450002 450006 450010 450012 450300 450302 450306 450310 450310 450400 450400 450400 450402 450500 450500 450500 450500 450500 450500 450500 450500 450700 450700 4508000 4508000 4508000 4508000 4508000 4508000 4508000 45080000 45080000 45080000 45080000000000	47,120 47,120 309,656 322,820 279,826 227,060 279,282 243,278 520,824 266,048 163,548 189,908 103,343 100,304 107,968 93,184 107,967 103,343 103,814 285,572 231,345 381,287 188,173 96,446 103,304 107,968 106,986 98,624 74,829 103,814 111,304 86,427	41,498 37,779 40,722 29,144 34,641 31,231 75,108 43,425 27,860 30,280 13,869 8,227 10,259 13,860 13,859 12,466 13,908 52,748 34,094 59,364 30,982 11,900 13,620 15,652 15,171 12,844 12,116 12,505 13,189 15,701	9,240 9,240 9,240 76,227 149,532 113,963 545,270 298,020 25,021 91,773 23,900 18,750 21,000 3,350 3,300 3,350 3,300 3,350 3,300 3,350 3,300 3,350 3,300 3,350 3,350 3,350 3,350 3,350 3,350 5,500 5,500 5,500 6,000 6,000 6,000 6,000 6,000 6,000 6,000 6,000 6,000 6,000 6,000 6,000 6,000 6,000 6,000		56.30 56.30 427.33 510,12 434.51 1,551,47 1,361,94 299,52 687,77 333,37 210,12 241,18 120,50 111,88 122,02 113,04 125,12 119,10 121,52 361,88 310,32 475,66 239,99 111,66 122,42 127,42
al Instruction lic Service CE-Srs Active in Learning (SAIL) al Public Service demic Support Credit Instructional Leadership Office - Provost Office - Provost Academic Affairs Dean Academic Affairs Dean Associate Dean Associa	McKinney Plano Frisco Tech Wylie McKinney Plano Frisco Tech Wylie McKinney Plano Frisco Wylie McKinney Plano Frisco McKinney Plano Frisco Tech McKinney Plano Frisco Tech Plano Frisco Tech Plano Frisco Plano Frisco Tech Plano Frisco Plano Frisco Tech Plano	450000 450002 450006 450010 450010 450300 450302 450300 450310 450310 450400 450400 450400 450400 450400 450400 450500 450500 450500 450500 450500 450500 450500 4508000 4508000 4508000 4508000 4508000 4508000 45080000 45080000 45080000 45080000000000	47,120 47,120 309,656 322,820 279,826 227,060 279,282 243,278 520,824 266,048 163,548 189,908 103,343 100,304 107,967 103,343 103,814 107,967 103,343 103,814 107,968 98,624 74,829 103,814 111,304 86,627 221,042	41,498 37,779 40,722 29,144 34,641 31,231 75,108 43,425 27,860 30,280 13,869 8,227 10,259 13,860 13,859 12,466 13,908 52,748 34,094 59,364 30,982 11,900 13,620 15,652 15,171 12,844 12,116 12,505 13,189 15,701 30,970	9,240 9,240 9,240 76,227 149,532 113,963 545,270 298,020 25,021 91,773 23,900 18,750 21,000 3,350 3,300 3,350 3,300 3,350 3,300 3,380 23,510 44,886 34,954 20,750 3,350 5,500 5,500 5,500 6,000 6,755		56.34 427,34 510,1: 434,5 1,551,4' 1,361,9 299,5: 687,74 333,3' 210,1: 241,14 120,55 111,8: 122,02 113,00 125,1' 119,10 121,5' 361,8: 310,32 475,66 239,99 111,6' 122,4' 127,4' 1
al Instruction lic Service CE-Srs Active in Learning (SAIL) al Public Service demic Support Credit Instructional Leadership Office - Provost Academic Affairs Dean Associate D	McKinney Plano Frisco Tech Wylie McKinney Plano Frisco Tech Wylie McKinney Plano Frisco Wylie McKinney Plano Frisco McKinney Plano Frisco Tech McKinney Plano Frisco Tech Plano Frisco Frisco Tech Plano Frisco Fris	450000 450002 450006 450010 450012 450300 450302 450300 450310 450310 450402 450400 450402 450400 450402 450400 450502 450500 450502 450500 450600 450700 450700 450700 450700 450700 450700 450700 450700 450700 450802 450806 450810 450802 450806 450810 450902 450906 450910000000000000000000000000	47,120 47,120 309,656 322,820 279,826 227,060 279,282 243,278 520,824 266,048 163,548 189,908 103,343 100,304 107,968 93,184 107,967 103,343 103,343 107,967 103,343 103,341 285,572 231,345 381,287 188,173 96,446 103,304 107,968 106,986 98,624 74,829 103,814 111,304 86,427 221,042 100,304	41,498 37,779 40,722 29,144 34,641 31,231 75,108 43,425 27,860 30,280 13,869 13,869 13,869 13,869 13,869 13,869 13,859 12,466 13,908 52,748 34,094 59,364 30,982 11,900 13,620 15,652 15,171 12,844 12,116 12,505 13,189 15,701 30,970 13,620	9,240 9,240 9,240 76,227 149,532 113,963 545,270 298,020 25,021 91,773 23,900 3,350 3,300 3,350 3,300 3,350 3,300 3,350 3,300 3,350 3,350 3,350 3,350 3,350 3,350 3,350 3,350 3,350 3,350 3,350 5,500		56,30 56,30 427,33 510,12 434,51 1,551,4 ^{,1} 1,361,9 299,52 687,77 333,37 210,12 241,18 122,05 111,82 122,05 111,82 122,05 113,00 125,17 119,11 122,15 361,83 310,33 475,66 122,42 127,4
al Instruction lic Service CE-Srs Active in Learning (SAIL) al Public Service demic Support Credit Instructional Leadership Office - Provost Academic Affairs Dean Academic Affai	McKinney Plano Frisco Tech Wylie McKinney Plano Frisco Tech Wylie McKinney Plano Frisco Wylie McKinney Plano Frisco McKinney Plano Frisco Tech McKinney Plano Frisco Tech Plano Frisco Tech Plano Frisco Tech Plano Frisco Tech Plano Frisco Tech Plano Frisco Tech Plano Frisco Tech Plano Frisco Tech	450000 450002 450006 450010 450012 450300 450302 450306 450310 450312 450400 450402 450400 450402 450402 450500 450500 450500 450500 450500 450500 450500 450500 450700 450700 450700 450700 450700 450806 450806 450801 450900 450900 450901 450901 450901 450901 450901 450901 450901 4500000 4500000 4500000 4500000 4500000 4500000000	47,120 47,120 309,656 322,820 279,826 227,060 279,282 243,278 520,824 266,048 163,548 189,908 103,343 100,304 107,968 93,184 107,967 103,343 103,814 107,967 103,343 103,814 107,968 106,986 98,624 74,829 103,814 111,304 86,427 221,042 100,304 83,504	41,498 37,779 40,722 29,144 34,641 31,231 75,108 43,425 27,860 30,280 13,869 8,227 10,259 13,860 13,859 12,466 13,908 52,748 34,094 59,364 30,982 11,900 13,620 15,652 15,171 12,844 12,116 12,505 13,189 15,701 30,970 13,620 12,940	9,240 9,240 9,240 76,227 149,532 113,963 545,270 298,020 25,021 91,773 23,900 3,350 3,300 3,350 3,300 3,350 3,300 3,350 3,300 3,350 3,300 3,350 3,300 3,350 3,350 3,350 3,350 3,350 3,350 3,350 3,350 5,500 5,500 5,500 5,500 6,000 6,000 6,000 6,000 6,000 6,000 6,000 6,000 6,000 6,000 6,000 6,000 6,000 6,000		56.30 427,33 510,12 434,51 1,551,47 1,361,94 299,52 687,77 333,37 210,12 241,18 120,50 113,04 125,17 119,10 121,52 361,83 310,33 310,33 475,66 22,99 116,44 92,99 121,83 129,34 129,34 128,12 129,34 129,34 129,34 129,34 129,34 129,34 129,34 129,34 129,34 129,34 120,77 120,77
al Instruction lic Service CE-Srs Active in Learning (SAIL) al Public Service demic Support Credit Instructional Leadership Office - Provost Office - Provost Academic Affairs Dean Academic Affairs Dean Associate Dean Associate Dean Associate Dean Associate Dean Morkforce Dean Workforce Dean Workforce Dean Workforce Dean Associate Dean Associat	McKinney Plano Frisco Tech Wylie McKinney Plano Frisco Tech Wylie McKinney Plano Frisco Wylie McKinney Plano Frisco McKinney Plano Frisco Tech McKinney Plano Frisco Tech Plano Frisco Tech Plano Frisco Tech Plano Frisco Tech Plano Frisco Tech Plano Frisco Tech Plano Frisco Tech Plano Frisco Tech Plano	450000 450002 450006 450010 450010 450300 450302 450300 450310 450310 450400 450400 450400 450400 450400 450500 450500 450500 450500 450500 450600 450600 450600 450600 450600 450700 450700 450700 450800 4500000 4500000 4500000000	47,120 47,120 309,656 322,820 279,826 227,060 279,282 243,278 520,824 266,048 163,548 189,908 103,343 100,304 107,967 103,343 103,814 107,967 103,343 103,814 107,968 98,624 74,829 103,814 111,304 86,627 72,21,042 100,304 83,504 107,968	41,498 37,779 40,722 29,144 34,641 31,231 75,108 43,425 27,860 30,280 13,869 8,227 10,259 13,860 13,859 12,466 13,908 52,748 34,094 59,364 30,982 31,900 13,620 15,652 15,171 12,844 12,116 12,505 13,189 15,701 30,970 13,620 12,940 14,249	9,240 9,240 9,240 76,227 149,532 113,963 545,270 298,020 25,021 91,773 23,900 18,750 21,000 3,350 3,300 3,300 3,300 3,300 3,300 3,350 3,300 3,350 3,300 3,350 3,350 5,500 5,500 5,500 5,500 6,000 68,765 3,800 6,000 3,600		56,36 56,36 56,36 56,36 510,13 434,51 1,551,47 1,361,92 299,53 687,70 333,37 210,15 241,18 120,56 111,83 122,02 13,04 125,17 19,10 121,52 361,83 310,32 475,66 239,90 111,66 122,44 127,42 127,42 129,33 108,12 320,77 117,72 320,77 117,72 102,44 125,81
al Instruction lic Service CE-Srs Active in Learning (SAIL) al Public Service demic Support Credit Instructional Leadership Office - Provost Academic Affairs Dean Associate Dea	McKinney Plano Frisco Tech Wylie McKinney Plano Frisco Tech Wylie McKinney Plano Frisco Wylie McKinney Plano Frisco McKinney Plano Frisco Tech McKinney Plano Frisco Tech Plano Frisco Plano Frisco Plano Frisco Plano Frisco Plano Frisco Plano Frisco Plano Frisco Plano Frisco Plano Frisco Plano Frisco Plano Frisco Plano Frisco Plano Frisco Plano Frisco Plano Frisco Frisco Plano Frisco Frisco Plano Frisco Frisco Plano Frisco Frisco Plano Frisco Frisco Frisco Plano Frisco Frisco Frisco Frisco Plano Frisco Frisco Frisco Plano Frisco Frisco Frisco Plano Frisco Fr	450000 450002 450006 450010 450012 450300 450302 450300 450310 450310 450402 450400 450402 450400 450402 450400 450502 450500 450602 450500 450600 450700 450700 450700 450700 450700 450700 450700 450700 450700 450700 450802 450806 450802 450800 450902 450906 450910 450902 450906 450910 451002 450002 450000 450002 450002 450000 450002 450002 450002 450002 450002 450002 450002 450002 450002 450002 450002 450002 450002 450000 450002 450002 450000 450002 450000 450002 450000 450002 450000 450002 450000 450002 4500000 4500000 4500000 4500000000	47,120 47,120 309,656 322,820 279,826 227,060 279,282 243,278 520,824 266,048 163,548 189,908 103,343 100,304 107,968 93,184 107,967 103,343 103,343 103,344 107,967 103,343 103,344 107,967 103,343 103,344 107,967 103,343 103,344 107,968 106,966 98,624 74,829 103,304 107,968 106,966 98,624 74,829 103,304 111,304 86,427 221,042 100,304	41,498 37,779 40,722 29,144 34,641 31,231 75,108 43,425 27,860 30,280 13,869 8,227 10,259 13,860 13,859 12,466 13,908 52,748 34,094 59,364 30,982 11,900 13,620 15,652 15,171 12,844 12,116 12,505 13,189 15,701 30,970 13,620 12,940	9,240 9,240 9,240 76,227 149,532 113,963 545,270 298,020 25,021 91,773 23,900 3,350 3,300 3,350 3,300 3,350 3,300 3,350 3,300 3,350 3,300 3,350 3,300 3,350 3,350 3,350 3,350 3,350 3,350 3,350 3,350 5,500 5,500 5,500 5,500 6,000 6,000 6,000 6,000 6,000 6,000 6,000 6,000 6,000 6,000 6,000 6,000 6,000 6,000		56,36 56,36 56,36 510,13 434,51 1,51,47 1,361,94 299,53 687,70 333,37 210,15 241,18 120,21 111,304 125,17 119,10 121,52 361,83 310,32 475,60 239,90 111,64 92,94 121,81 120,32 300,37 320,77 117,72 102,44 125,81 19,61
al Instruction lic Service CE-Srs Active in Learning (SAIL) al Public Service demic Support Credit Instructional Leadership Office - Provost Academic Affairs Dean Associate Dean Associate Dean Associate Dean Associate Dean Associate Dean Acasciate Dean Academic Affairs Dean Acasciate Dean Acasciate Dean Acasciate Dean Acasciate Dean Acasciate Dean Academic Affairs Dean Academic Affairs Dean Acaciate Dean A	McKinney Plano Frisco Tech Wylie McKinney Plano Frisco Tech Wylie McKinney Plano Frisco Wylie McKinney Plano Frisco Tech McKinney Plano Frisco Tech Plano Frisco Frisco Tech Plano Frisco Frisco Plano Frisco Frisco Plano Frisco Frisco Plano Frisco Plano Frisco Frisco Plano Frisco Frisco Plano Frisco Frisco Frisco Frisco Plano Frisco Frisco Plano Frisco Plano Frisco Frisco Plano Frisco	450000 450002 450002 450010 450012 450300 450302 450306 450312 450306 450312 450400 450402 450402 450402 450402 450402 450506 450600 450602 450606 450606 450606 450606 450806 45	47,120 47,120 309,656 322,820 279,826 227,060 279,282 243,278 520,824 266,048 163,548 189,908 103,343 100,304 107,968 93,184 107,967 103,343 103,343 103,814 1285,572 231,345 381,287 188,173 96,446 103,304 107,968 106,986 98,624 74,829 103,814 111,304 86,427 221,042 100,304 83,504 107,968 100,304 100,304	41,498 37,779 40,722 29,144 34,641 31,231 75,108 43,425 27,860 30,280 13,869 8,227 10,259 13,860 13,859 12,466 13,908 52,748 34,094 59,364 30,982 11,900 13,620 15,652 15,171 12,844 12,116 12,505 13,189 15,701 30,970 13,620 12,940 14,249 15,715 14,925	9,240 9,240 9,240 76,227 149,532 113,963 545,270 298,020 25,021 91,773 23,900 3,350 3,300 3,350 3,300 3,350 3,300 3,350 3,300 3,350 3,300 3,350 3,300 3,350 3,350 3,350 3,350 3,350 3,350 3,350 5,500 5,500 5,500 5,500 6,000 6,000 6,000 6,8765 3,800 6,000 6,000 6,000 6,000 6,000 3,600 3,600 3,600 3,600		56,36 56,36 56,36 56,36 510,13 427,38 510,13 434,51 1,551,47 1,361,94 299,53 687,70 333,37 210,15 241,18 122,02 113,04 125,17 119,10 121,52 361,33 310,32 475,60 122,42 127,42 127,42 127,42 127,43 129,34 108,12 320,77 117,72 102,44 125,81 119,61 119,82
al Instruction lic Service CE-Srs Active in Learning (SAIL) al Public Service demic Support Credit Instructional Leadership Office - Provost Office - Provost Academic Affairs Dean Academic Affairs Dean Associate Dean	McKinney Plano Frisco Tech Wylie McKinney Plano Frisco Tech Wylie McKinney Plano Frisco Wylie McKinney Plano Frisco McKinney Plano Frisco Tech McKinney Plano Frisco Tech Plano Frisco Plano Frisco Tech Plano Plano Plano Frisco Tech Plano Frisco Tech Plano	450000 450002 450006 450010 450010 450300 450302 450300 450310 450310 450400 450400 450400 450400 450400 450400 4505000 4505000 4505000 4505000 450000 450000 450000 450000 450000 450000 450000 450000 4500000 4500000 4500000 4500000 4500000000	47,120 47,120 309,656 322,820 279,826 227,060 279,282 243,278 520,824 266,048 163,548 189,908 103,343 100,304 107,968 93,184 107,967 103,343 103,814 107,967 103,343 103,814 107,967 103,343 103,814 107,968 106,986 98,624 74,829 103,814 111,304 86,627 72,21,042 100,304 83,504 107,968 100,304 83,504 107,968 100,304 83,504 107,968 100,304 83,504 107,968 100,304 83,504 107,968 100,304 83,504 107,968 100,304 83,504 107,968 100,304 327,884	41,498 37,779 40,722 29,144 34,641 31,231 75,108 43,425 27,860 30,280 13,869 8,227 10,259 13,860 13,859 12,466 13,908 52,748 34,094 59,364 30,982 11,900 13,620 15,652 15,171 12,844 12,116 12,505 13,189 15,701 30,970 13,620 12,940 14,249 15,715 14,925 49,117	9,240 9,240 9,240 76,227 149,532 113,963 545,270 298,020 25,021 91,773 23,900 18,750 21,000 3,350 3,300 3,300 3,300 3,300 3,300 3,300 3,300 3,300 3,300 3,300 3,300 3,300 3,300 3,300 3,300 3,350 5,500 5,500 5,500 5,500 5,500 6,000 6,000 5,500 6,000 3,600 3,80		56,36 56,36 427,38 510,13 1,551,47 1,361,94 299,53 687,70 333,37 210,15 241,18 120,56 111,83 122,02 113,04 125,17 119,10 121,52 3361,83 310,32 475,60 239,90 111,69 122,42 127,42 123,42 133,42 134,54
al Instruction lic Service CE-Srs Active in Learning (SAIL) al Public Service demic Support Credit Instructional Leadership Office - Provost Academic Affairs Dean Academic Affairs Dean Associate Dean Academic Affairs Dean Academic Affairs Dean Associate Dea	McKinney Plano Frisco Tech Wylie McKinney Plano Frisco Tech Wylie McKinney Plano Frisco Wylie McKinney Plano Frisco McKinney Plano Frisco Tech McKinney Plano Frisco Tech Plano Frisco Plano Frisco Plano Frisco Plano Frisco Plano Frisco Plano Frisco Plano Frisco Plano Frisco Plano Frisco Plano Frisco Plano Frisco Plano Frisco Plano Frisco Frisco Plano Frisco Frisco Plano Frisco Frisco Plano Frisco Frisco Frisco Plano Frisco Frisco Plano Frisco Fris	450000 450002 450006 450010 450012 450300 450302 450300 450310 450310 450402 450400 450402 450400 450402 450400 450502 450500 450500 450600 450600 450600 450600 450600 450700 450700 450700 450700 450700 450700 450802 450800 450802 450800 450802 450800 450802 450800 450910 451002 451000 4500000 4500000 4500000 4500000 4500000 4500000 4500000000	47,120 47,120 309,656 322,820 279,826 227,060 279,282 243,278 520,824 266,048 163,548 189,908 103,343 100,304 107,967 103,343 103,343 103,341 103,341 103,343 103,341 103,341 103,344 107,967 103,343 103,344 107,967 103,343 103,344 107,968 106,986 106,986 106,986 106,986 106,986 106,986 106,986 106,986 106,986 106,986 106,986 100,304 100,3	41,498 37,779 40,722 29,144 34,641 31,231 75,108 43,425 27,860 30,280 13,869 13,869 13,869 13,869 13,859 12,466 13,908 52,748 34,094 59,364 30,982 11,900 13,620 15,652 15,171 12,844 12,116 12,505 13,189 15,701 30,970 13,620 12,940 14,249 15,715 14,925 49,117 15,398	9,240 9,240 9,240 76,227 149,532 113,963 545,270 298,020 25,021 91,773 23,900 3,350 3,300 3,350 3,300 3,350 3,300 3,350 3,300 3,350 3,350 3,350 3,350 3,350 3,350 3,350 3,350 3,350 3,350 3,350 3,350 3,350 3,350 3,550 5,500		56,36 56,36 56,36 510,13 447,38 510,13 434,51 1,551,47 1,361,94 209,53 687,70 333,37 210,15 241,18 120,56 111,83 122,02 133,31 310,32 361,83 310,32 239,90 111,69 122,42 127,42 127,42 127,42 127,42 127,42 127,42 127,42 127,42 127,42 127,42 127,42 120,41 129,34 108,12 320,77 117,72 102,44 125,81 119,61 118,82 389,73 381,57
al Instruction lic Service CE-Srs Active in Learning (SAIL) al Public Service demic Support Credit Instructional Leadership Office - Provost Office - Provost Academic Affairs Dean Academic Affairs Dean Associate Dean	McKinney Plano Frisco Tech Wylie McKinney Plano Frisco Tech Wylie McKinney Plano Frisco Wylie McKinney Plano Frisco McKinney Plano Frisco Tech McKinney Plano Frisco Tech Plano Frisco Plano Frisco Tech Plano Plano Plano Frisco Tech Plano Frisco Tech Plano	450000 450002 450006 450010 450010 450300 450302 450300 450310 450310 450400 450400 450400 450400 450400 450400 4505000 4505000 4505000 4505000 450000 450000 450000 450000 450000 450000 450000 450000 4500000 4500000 4500000 4500000 4500000000	47,120 47,120 309,656 322,820 279,826 227,060 279,282 243,278 520,824 266,048 163,548 189,908 103,343 100,304 107,968 93,184 107,967 103,343 103,814 107,967 103,343 103,814 107,967 103,343 103,814 107,968 106,986 98,624 74,829 103,814 111,304 86,627 72,21,042 100,304 83,504 107,968 100,304 83,504 107,968 100,304 83,504 107,968 100,304 83,504 107,968 100,304 83,504 107,968 100,304 83,504 107,968 100,304 83,504 107,968 100,304 327,884	41,498 37,779 40,722 29,144 34,641 31,231 75,108 43,425 27,860 30,280 13,869 8,227 10,259 13,860 13,859 12,466 13,908 52,748 34,094 59,364 30,982 11,900 13,620 15,652 15,171 12,844 12,116 12,505 13,189 15,701 30,970 13,620 12,940 14,249 15,715 14,925 49,117	9,240 9,240 9,240 76,227 149,532 113,963 545,270 298,020 25,021 91,773 23,900 18,750 21,000 3,350 3,300 3,300 3,300 3,300 3,300 3,300 3,300 3,300 3,300 3,300 3,300 3,300 3,300 3,300 3,300 3,350 5,500 5,500 5,500 5,500 5,500 6,000 6,000 5,500 6,000 3,600 3,80		<u>56,36</u> 56,36 427,38

					Operating		
	Campus	Org	Salaries	Benefits	Expenses	Capital	Total
HSA - Director	Plano ISD	451901	82,608	14,263	7,875	-	104,746
SVP Campus Operations Vet Tech Admin	Admin Wylie	452105 452212	347,527 74,830	33,468 11,338	105,000 6,000	-	485,995 92,168
Agriculture Admin	Wylie	452312	83,504	12,940	6,000	-	102,444
LVN Admin	McKinney	452400	74,830	12,116	6,000	-	92,946
Pharmacy Tech Admin	McKinney	452500	74,829	12,116	6,000	-	92,945
Physical Therapy Assistant Admin Total Instructional Leadership - Credit	McKinney	452600	74,829 7,786,876	<u>12,116</u> 1,092,739	<u>6,000</u> 1,818,005	1,500,000	92,945 12,197,620
rotar nistructionar Leadersinp - Credit			1,100,010	1,092,709	1,010,005	1,500,000	12,197,020
Libraries							
Library	McKinney	451500	595,943	70,743	155,368	96,333	918,387
Library	Plano	451502	922,810 253,340	114,212 39,414	333,849 110,151	155,000	1,525,871 402,905
Library Technical Services Library	Plano Frisco	451505 451506	255,540	105,278	220,465	101,093	1,127,309
Library	Tech	451510	61,672	7,043	2,750	-	71,465
Library	Wylie	451512	116,107	12,566	11,000		139,673
Total Libraries - Credit			2,650,345	349,256	833,583	352,426	4,185,610
Academic Support							
Collin Higher Education Center	Admin	450007	186,378	20,975	12,100	-	219,453
Instructional Office	McKinney	450100	97,267	14,797	2,697	-	114,761
Instructional Office	Plano	450102	122,571	17,714	12,130	-	152,415
e-Learning Centers Instructional Office	Admin Frisco	450103 450106	550,247 150,668	61,001 26,718	28,007 17,612	-	639,255 194,998
Instructional Office	Wylie	450100	10,970	1,013	1,000	-	12,983
Business & Community Outreach	Admin	451302	128,007	10,738	36,375	-	175,120
Assoc Provost-Instruction	Admin	452007	225,838	33,984	21,067	-	280,889
e-Learning Centers - Stabilization & Startup	Admin	452703	39,419	4,330	2,250		45,999
Total Academic Support - Credit			1,511,365	191,270	133,238	-	1,835,873
Honors Institute							
Honors & CSCE	McKinney	450200	7,500	-	11,015	-	18,515
Honors & CSCE	Plano	450202	18,500	-	28,000	-	46,500
Honors & CSCE	Frisco	450206	58,681	6,144	14,800		79,625
Total Honors Institute - Credit			84,681	6,144	53,815	-	144,640
Total Academic Support - Credit		-	12,033,267	1,639,409	2,838,641	1,852,426	18,363,743
Continuing Education							
Instructional Leadership							
Corporate College Admin	CYC	470005	219,612	36,640	1,350	-	257,602
CE-Healthcare Administrative	McKinney	470205	88,530	12,653	4,400	-	105,583
Continuing Education Admin	CYC	470405	236,478	24,278	244,397		505,153
Total Instructional Leadership - Continuing Education			544,620	73,571	250,147	-	868,338
Academic Support							
Workforce & Economic Devt	CYC	470105	452,604	65,724	21,527	-	539,855
Workforce - Skills Grant	CYC	470305	61,948	11,167	6,750	<u> </u>	79,865
					<u>6,750</u> 28,277	<u> </u>	79,865 619,720
Workforce - Skills Grant			61,948	11,167			
Workforce - Skills Grant Total Academic Support - Continuing Education Total Academic Support - Continuing Education			61,948 514,552 1,059,172	11,167 76,891 150,462	28,277 278,424		619,720 1,488,058
Workforce - Skills Grant Total Academic Support - Continuing Education Total Academic Support - Continuing Education Total Academic Support			61,948 514,552	11,167 76,891	28,277		619,720
Workforce - Skills Grant Total Academic Support - Continuing Education Total Academic Support - Continuing Education			61,948 514,552 1,059,172	11,167 76,891 150,462	28,277 278,424		619,720 1,488,058
Workforce - Skills Grant Total Academic Support - Continuing Education Total Academic Support - Continuing Education Total Academic Support Student Services			61,948 514,552 1,059,172	11,167 76,891 150,462	28,277 278,424		619,720 1,488,058
Workforce - Skills Grant Total Academic Support - Continuing Education Total Academic Support - Continuing Education Total Academic Support			61,948 514,552 1,059,172	11,167 76,891 150,462	28,277 278,424		619,720 1,488,058
Workforce - Skills Grant Total Academic Support - Continuing Education Total Academic Support - Continuing Education Total Academic Support Student Services Admissions and Advising	СҮС	470305 _ 	61,948 514,552 1,059,172 13,092,439	11,167 76,891 150,462 1,789,871	28,277 278,424 3,117,065		619,720 1,488,058 19,851,801
Workforce - Skills Grant Total Academic Support - Continuing Education Total Academic Support - Continuing Education Total Academic Support Student Services Admissions and Advising Dean of Student & Enroll Svcs Dean of Student & Enroll Svcs Dean of Student & Enroll Svcs	CYC McKinney Plano Frisco	470305 _ - 420000 420002 420002	61,948 514,552 1,059,172 13,092,439 223,350 105,016 225,315	11,167 76,891 150,462 1,789,871 36,635 20,850 29,709	28,277 278,424 3,117,065 61,194 22,162 10,140		619,720 1,488,058 19,851,801 321,179 208,028 265,164
Workforce - Skills Grant Total Academic Support - Continuing Education Total Academic Support - Continuing Education Total Academic Support Student Services Admissions and Advising Dean of Student & Enroll Sves Dean of Student & Enroll Sves Dean of Student & Enroll Sves Dean of Student & Enroll Sves Rockwall Higher Ed Center	CYC McKinney Plano Frisco Rockwall ISD	470305 _ - 420000 420002 420006 420006	61,948 514,552 1,059,172 13,092,439 223,350 165,016 225,315 35,501	11,167 76,891 150,462 1,789,871 36,635 20,850 29,709 498	28,277 278,424 3,117,065 61,194 22,162 10,140 87,141		619,720 1,488,058 19,851,801 321,179 208,028 265,164 133,140
Workforce - Skills Grant Total Academic Support - Continuing Education Total Academic Support - Continuing Education Total Academic Support Student Support Admissions and Advising Dean of Student & Enroll Sves Dean of Student & Enroll Sves Dean of Student & Enroll Sves Dean of Student & Enroll Sves Rockwall Higher Ed Center Collin College Allen Center	CYC McKinney Plano Frisco Rockwall ISD Allen ISD	470305 420000 420002 420006 420008 420008	61,948 514,552 1,059,172 13,092,439 223,350 165,016 225,315 35,501 18,943	11,167 76,891 150,462 1,789,871 36,635 20,850 29,709 498 266	28,277 278,424 3,117,065 61,194 22,162 10,140 87,141 21,410		619,720 1,488,058 19,851,801 321,179 208,028 265,164 133,140 40,619
Workforce - Skills Grant Total Academic Support - Continuing Education Total Academic Support - Continuing Education Total Academic Support Student Services Admissions and Advising Dean of Student & Enroll Sves Dean of Student & Enroll Sves Dean of Student & Enroll Sves Rockwall Higher Ed Center Collin College Allen Center Dean of Students & Enroll Sves	CYC McKinney Plano Frisco Rockwall ISD Allen ISD Tech	470305 - - 420000 420002 420006 420008 420009 420010	61,948 514,552 1,059,172 13,092,439 223,350 165,016 225,315 35,501 18,943 79,002	11,167 76,891 150,462 1,789,871 36,635 20,850 29,709 498 266 12,321	28,277 278,424 3,117,065 61,194 22,162 10,140 87,141 21,410 6,000		619,720 1,488,058 19,851,801 321,179 208,028 265,164 133,140 40,619 97,323
Workforce - Skills Grant Total Academic Support - Continuing Education Total Academic Support - Continuing Education Total Academic Support Student Services Admissions and Advising Dean of Student & Enroll Sves Dean of Student & Enroll Sves Dean of Student & Enroll Sves Rockwall Higher Ed Center Collin College Allen Center Dean of Students & Enroll Sves Dean of Students & Enroll Sves Dean of Student & Enroll Sves Dean of Student & Enroll Sves Dean of Student & Enroll Sves Dean of Students & Enroll Sves	CYC McKinney Plano Frisco Rockwall ISD Allen ISD Tech Wylie	470305 - - 420000 420002 420006 420008 420008 420008 420009 420010 420012	61,948 514,552 1,059,172 13,092,439 223,350 165,016 225,315 35,501 18,943 79,002 85,456	11,167 76,891 150,462 1,789,871 1,789,871 36,635 20,850 29,709 498 266 12,321 12,934	28,277 278,424 3,117,065 61,194 22,162 10,140 87,141 21,410 6,000 10,000		619,720 1,488,058 19,851,801 321,179 208,028 265,164 133,140 40,619 97,323 108,390
Workforce - Skills Grant Total Academic Support - Continuing Education Total Academic Support - Continuing Education Total Academic Support Student Services Admissions and Advising Dean of Student & Enroll Sves Dean of Student & Enroll Sves Dean of Student & Enroll Sves Rockwall Higher Ed Center Collin College Allen Center Dean of Students & Enroll Sves	CYC McKinney Plano Frisco Rockwall ISD Allen ISD Tech	470305 - - 420000 420002 420006 420008 420009 420010	61,948 514,552 1,059,172 13,092,439 223,350 165,016 225,315 35,501 18,943 79,002	11,167 76,891 150,462 1,789,871 36,635 20,850 29,709 498 266 12,321	28,277 278,424 3,117,065 61,194 22,162 10,140 87,141 21,410 6,000		619,720 1,488,058 19,851,801 321,179 208,028 265,164 133,140 40,619 97,323
Workforce - Skills Grant Total Academic Support - Continuing Education Total Academic Support - Continuing Education Total Academic Support Student Support Admissions and Advising Dean of Student & Enroll Sves Dean of Student & Enroll Sves Dean of Student & Enroll Sves Rockwall Higher Ed Center Collin College Allen Center Dean of Students & Enroll Sves Dean of Students & Enroll Sves	CYC McKinney Plano Frisco Rockwall ISD Allen ISD Tech Wylie McKinney	470305 - - 420000 420002 420002 420002 420009 420010 420012 42010	61,948 514,552 1,059,172 13,092,439 223,350 165,016 225,315 35,501 18,943 79,002 85,456 93,030	11,167 76,891 150,462 1,789,871 36,635 20,850 29,709 498 266 12,321 12,934 11,619	28,277 278,424 3,117,065 61,194 22,162 10,140 87,141 21,410 6,000 10,000		619,720 1,488,058 19,851,801 321,179 208,028 265,164 133,140 40,619 97,323 108,390 106,149
Workforce - Skills Grant Total Academic Support - Continuing Education Total Academic Support - Continuing Education Total Academic Support Student Support Student Services Admissions and Advising Dean of Student & Enroll Sves Dean of Student & Enroll Sves Dean of Student & Enroll Sves Dean of Student & Enroll Sves Rockwall Higher Ed Center Collin College Allen Center Dean of Students & Enroll Sves Dean of Students & Enroll Sves Dean of Students & Enroll Sves Dean of Students & Enroll Sves Associate Dean Student & Enroll Svs Dean of Students & Enroll Sves Associate Dean Student & Enroll Svs Dean of Students & Enroll Sves Associate Dean Student & Enroll Svs Dean of Students & Enroll Svs Dean of Students & Enroll Svs	CYC McKinney Plano Frisco Rockwall ISD Allen ISD Tech Wylie McKinney Plano Admin Frisco	470305 - - 420000 420002 420002 420008 420009 420010 420012 420100 420102 420105 420105	61,948 514,552 1,059,172 13,092,439 223,350 165,016 225,315 35,501 18,943 79,002 85,456 93,030 138,119 542,420 93,030	11,167 76,891 150,462 1,789,871 36,635 20,850 29,709 498 266 12,321 12,934 11,619 19,307 72,999 13,022	28,277 278,424 3,117,065 61,194 22,162 10,140 87,141 21,410 6,000 10,000 1,500 25,904 5,800		619,720 1,488,058 19,851,801 321,179 208,028 265,164 133,140 40,619 97,323 108,390 106,149 157,426 641,323 111,852
Workforce - Skills Grant Total Academic Support - Continuing Education Total Academic Support - Continuing Education Total Academic Support Student Services Admissions and Advising Dean of Student & Enroll Sves Dean of Student & Enroll Sves Dean of Student & Enroll Sves Dean of Student & Enroll Sves Rockwall Higher Ed Center Collin College Allen Center Dean of Students & Enroll Sves Dean of Students & Enroll Sves Associate Dean Student & Enroll Svs Dean of Students Associate Dean Student & Enroll Svs Dean of Students Associate Dean Student & Enroll Svs Associate Dean Student & Enroll Svs Dean of Students Associate Dean Student & Enroll Svs Admissions & Advising	CYC McKinney Plano Frisco Rockwall ISD Allen ISD Tech Wylie McKinney Plano Admin Frisco McKinney	470305 - - 420000 420002 420006 420008 420009 420010 420010 420010 420102 420102 420102 420106 420200	61,948 514,552 1,059,172 13,092,439 13,092,439 223,350 165,016 225,315 35,501 18,943 79,002 85,456 93,030 138,119 542,420 93,030 410,464	11,167 76,891 150,462 1,789,871 1,789,871 36,635 20,850 29,709 498 266 12,321 12,934 11,619 19,307 72,999 13,022 58,567	28,277 278,424 3,117,065 61,194 22,162 10,140 87,141 21,410 6,000 10,000 1,500 25,904 5,800 10,953		619,720 1,488,058 19,851,801 321,179 208,028 265,164 133,140 40,619 97,323 108,390 106,149 157,426 641,323 111,852 479,984
Workforce - Skills Grant Total Academic Support - Continuing Education Total Academic Support - Continuing Education Total Academic Support Student Services Admissions and Advising Dean of Student & Enroll Svos Dean of Student & Enroll Svos Rockwall Higher Ed Center Collin College Allen Center Dean of Students & Enroll Svos Dean of Students & Enroll Svos Associate Dean Student & Enroll Svs Associate Dean Student & Enroll Svs Associate Dean Student & Enroll Svs Associate Dean Student & Enroll Svs Admissions & Advising Admissions & Advising	CYC McKinney Plano Frisco Rockwall ISD Allen ISD Tech Wylie McKinney Plano Admin Frisco McKinney Plano	470305 - - 420000 420002 420006 420008 420009 420010 420010 420010 420102 420102 420105 420105 420105 420200	61,948 514,552 1,059,172 13,092,439 223,350 165,016 225,315 35,501 18,943 79,002 85,456 93,030 138,119 542,420 93,030 410,464 925,166	11,167 76,891 150,462 1,789,871 1,789,871 1,789,871 1,789,871 1,789,871 1,789,871 1,789,871 1,789,871 12,934 11,619 19,307 72,999 13,022 58,567 133,868	28,277 278,424 3,117,065 61,194 22,162 10,140 87,141 21,410 6,000 10,000 1,500 - 25,904 5,800 10,953 31,906	1,852,426	619,720 1,488,058 19,851,801 321,179 208,028 265,164 133,140 40,619 97,323 108,390 106,149 157,426 641,323 111,852 479,984 1,090,940
Workforce - Skills Grant Total Academic Support - Continuing Education Total Academic Support - Continuing Education Total Academic Support Student Support Student Services Admissions and Advising Dean of Student & Enroll Sves Dean of Student & Enroll Sves Associate Dean Student & Enroll Sves Associate Dean Student & Enroll Sves Associate Dean Student & Enroll Svs Associate Dean Student & Enroll Svs Admissions & Advising Admissions & Advising Access	CYC McKinney Plano Frisco Rockwall ISD Allen ISD Tech Wylie McKinney Plano Admin Frisco McKinney Plano Admin	470305 - - 420000 420002 420002 420008 420009 420010 420012 420100 420102 420100 420105 420105 420106 420200 420202	61,948 514,552 1,059,172 13,092,439 223,350 165,016 225,315 35,501 18,943 79,002 85,456 93,030 138,119 542,420 93,030 410,464 925,166 1,153,482	11,167 76,891 150,462 1,789,871 36,635 20,850 29,709 498 266 12,321 12,934 11,619 19,307 72,999 13,022 58,567 133,868 121,723	28,277 278,424 3,117,065 61,194 22,162 10,140 87,141 21,410 6,000 10,000 1,500 25,904 5,800 10,953 31,996 84,793	1,852,426	619,720 1,488,058 19,851,801 321,179 208,028 265,164 133,140 40,619 97,323 108,390 106,149 157,426 641,323 111,852 479,984 1,090,940 1,359,998
Workforce - Skills Grant Total Academic Support - Continuing Education Total Academic Support - Continuing Education Total Academic Support Student Services Admissions and Advising Dean of Student & Enroll Sves Dean of Student & Enroll Sves Rockwall Higher Ed Center Collin College Allen Center Collin College Allen Center Dean of Students & Enroll Sves Dean of Students & Enroll Svs Associate Dean Student & Enroll Svs Dean of Students Admissions & Advising Admissions & Advising Admissions & Advising	CYC McKinney Plano Frisco Rockwall ISD Allen ISD Tech Wylie McKinney Plano Admin Frisco McKinney Plano Admin Frisco	470305 - - 420000 420002 420006 420008 420009 420010 420010 420102 420102 420102 420102 420102 420106 420200 420200 420200 420200	61,948 514,552 1,059,172 13,092,439 13,092,439 223,350 165,016 225,315 35,501 18,943 79,002 85,456 93,030 138,119 542,420 93,030 410,464 925,166 1,153,482 528,225	11,167 76,891 150,462 1,789,871 36,635 20,850 29,709 498 266 12,321 12,324 11,619 19,307 72,999 13,868 121,723 78,632	28,277 278,424 3,117,065 61,194 22,162 10,140 87,141 21,410 6,000 10,000 1,500 25,904 5,800 10,953 31,906 84,793 16,621	1,852,426	619,720 1,488,058 19,851,801 321,179 208,028 265,164 133,140 40,619 97,323 108,390 106,149 157,426 641,323 111,852 479,984 1,090,940 1,359,998 623,478
Workforce - Skills Grant Total Academic Support - Continuing Education Total Academic Support - Continuing Education Total Academic Support Student Support Student Services Admissions and Advising Dean of Student & Enroll Sves Dean of Student & Enroll Sves Associate Dean Student & Enroll Sves Associate Dean Student & Enroll Sves Associate Dean Student & Enroll Svs Associate Dean Student & Enroll Svs Admissions & Advising Admissions & Advising Access	CYC McKinney Plano Frisco Rockwall ISD Allen ISD Tech Wylie McKinney Plano Admin Frisco McKinney Plano Admin	470305 - - 420000 420002 420002 420008 420009 420010 420012 420100 420102 420100 420105 420105 420106 420200 420202	61,948 514,552 1,059,172 13,092,439 223,350 165,016 225,315 35,501 18,943 79,002 85,456 93,030 138,119 542,420 93,030 410,464 925,166 1,153,482	11,167 76,891 150,462 1,789,871 36,635 20,850 29,709 498 266 12,321 12,934 11,619 19,307 72,999 13,022 58,567 133,868 121,723	28,277 278,424 3,117,065 61,194 22,162 10,140 87,141 21,410 6,000 10,000 1,500 25,904 5,800 10,953 31,996 84,793	1,852,426	619,720 1,488,058 19,851,801 321,179 208,028 265,164 133,140 40,619 97,323 108,390 106,149 157,426 641,323 111,852 479,984 1,090,940 1,359,998
Workforce - Skills Grant Total Academic Support - Continuing Education Total Academic Support - Continuing Education Total Academic Support Student Services Admissions and Advising Dean of Student & Enroll Sves Dean of Student & Enroll Sves Dean of Student & Enroll Sves Dean of Student & Enroll Sves Rockwall Higher Ed Center Collin College Allen Center Dean of Students & Enroll Sves Dean of Students & Enroll Sves Associate Dean Student & Enroll Svs Dean of Students Admissions & Advising Admissions & Advising Admissions & Advising	CYC McKinney Plano Frisco Rockwall ISD Allen ISD Tech Wylie McKinney Plano Admin Frisco McKinney Plano Admin Frisco Tech	470305 - - 420000 420002 420006 420008 420009 420010 420010 420010 420102 420105 420105 420105 420105 420200 420202 420202 420202 420202	61,948 514,552 1,059,172 13,092,439 13,092,439 13,092,439 223,350 165,016 225,315 35,501 18,943 79,002 85,456 93,030 138,119 542,420 93,030 410,464 925,166 1,153,482 528,225 17,373	11,167 76,891 150,462 1,789,871 1,789,871 36,635 20,850 29,709 498 266 12,321 12,934 11,619 19,307 72,999 13,022 58,567 133,868 121,723 78,632 3,151	28,277 278,424 3,117,065 61,194 22,162 10,140 87,141 21,410 6,000 10,000 1,500 25,904 5,800 10,953 31,906 84,793 16,621	1,852,426	619,720 1,488,058 19,851,801 321,179 208,028 265,164 133,140 40,619 97,323 108,390 106,149 157,426 641,323 111,852 479,984 1,090,940 1,359,998 623,478 22,024
Workforce - Skills Grant Total Academic Support - Continuing Education Total Academic Support - Continuing Education Total Academic Support Student Carvices Admissions and Advising Dean of Student & Enroll Svos Dean of Student & Enroll Svos Dean of Student & Enroll Svos Dean of Student & Enroll Svos Rockwall Higher Ed Center Collin College Allen Center Dean of Students & Enroll Svos Dean of Students & Enroll Svos Associate Dean Student & Enroll Svs Dean of Students Admissions & Advising Admissions & Advising Admissions & Advising Admissions & Advising Cating & Asseessment Testing & Asseessment	CYC McKinney Plano Frisco Rockwall ISD Allen ISD Tech Wylie McKinney Plano Admin Frisco McKinney Plano Admin Frisco Tech Wylie McKinney Plano	470305 - - 420000 420002 420006 420008 420009 420010 420010 420010 420100 420100 420102 420105 420100 420202 420200 420202 420200 420202 4202000 4202000 4202000 4202000 4202000 4202000 4202000 4202000 4202000 4202000 4202000 4202000 4202000 4202000 4202000 4202000 420000 420000 420000 4200000 4200000 4200000 4200000 4200000000	61,948 514,552 1,059,172 13,092,439 13,092,439 13,092,439 223,350 165,016 225,315 35,501 18,943 79,002 85,456 93,030 410,464 925,166 1,153,482 528,225 17,373 22,786 172,618 313,887	11,167 76,891 150,462 1,789,871 1,789,871 1,789,871 1,789,871 1,789,871 1,789,871 20,850 29,709 498 266 12,321 12,934 11,619 19,307 72,999 13,022 58,567 133,868 121,723 78,632 3,151 331 22,605 50,972	28,277 278,424 3,117,065 61,194 22,162 10,140 87,141 21,410 6,000 10,000 1,500 25,904 5,800 10,953 31,906 84,793 16,621 1,500 4,251 36,820	1,852,426	619,720 1,488,058 19,851,801 321,179 208,028 265,164 133,140 40,619 97,323 108,390 106,149 157,426 641,323 111,852 479,984 1,090,940 1,359,998 623,478 22,024 23,117 199,474 401,679
Workforce - Skills Grant Total Academic Support - Continuing Education Total Academic Support - Continuing Education Total Academic Support Student Support Student Services Admissions and Advising Dean of Student & Enroll Sves Dean of Student & Enroll Sves Associate Dean Student & Enroll Sves Admissions & Advising Admissions & Advi	CYC McKinney Plano Frisco Rockwall ISD Allen ISD Tech Wylie McKinney Plano Admin Frisco McKinney Plano Admin Frisco Tech Wylie McKinney Plano Admin Frisco Tech Wylie McKinney Plano	470305 - - 420000 420002 420002 420008 420009 420010 420012 420100 420102 420105 420106 420200 420202 420205 420205 420205 420205 420205	61,948 514,552 1,059,172 13,092,439 223,350 165,016 225,315 35,501 18,943 79,002 85,456 93,030 410,464 925,166 1,153,482 528,225 17,373 22,786 172,618 313,887 729,677	11,167 76,891 150,462 1,789,871 36,635 20,850 29,709 498 266 12,321 12,934 11,619 19,307 72,999 13,022 58,567 133,868 121,723 78,632 3,151 331 22,605 50,972 109,941	28,277 278,424 3,117,065 61,194 22,162 10,140 87,141 21,410 6,000 10,000 1,500 25,904 5,800 10,953 31,906 84,793 16,621 1,500 4,251 36,820 26,550	1,852,426	619,720 1,488,058 19,851,801 321,179 208,028 265,164 133,140 40,619 97,323 108,390 106,149 157,426 641,323 111,852 479,984 1,090,940 1,359,998 623,478 22,024 23,117 199,474 401,679 866,168
Workforce - Skills Grant Total Academic Support - Continuing Education Total Academic Support - Continuing Education Total Academic Support Student Services Admissions and Advising Dean of Student & Enroll Sves Dean of Students & Enroll Svs Associate Dean Student & Enroll Svs Associate Dean Student & Enroll Svs Admissions & Advising Admissions & Advising Admissions & Advising Admissions & Advising Admissions & Advising Testing & Assessment Counseling Testing & Assessment	CYC McKinney Plano Frisco Rockwall ISD Allen ISD Tech Wylie McKinney Plano Admin Frisco McKinney Plano Admin Frisco Tech Wylie McKinney Plano Admin Frisco Tech Wylie	470305 - - 420000 420002 420006 420008 420009 420010 420010 420102 420100 420102 420100 420102 420100 420200 420200 420200 420200 420200 420200 420200 420200 420200 420200 420300 420000 40000 40000 40000 40000 40000 400000 400000 400000 400000 4000000	61,948 514,552 1,059,172 13,092,439 13,092,439 13,092,439 223,350 105,016 225,315 35,501 18,943 79,002 85,456 93,030 410,464 925,166 1,153,482 528,225 17,373 22,786 172,618 313,887 729,677 173,934	11,167 76,891 150,462 1,789,871 36,635 20,850 29,709 498 266 12,321 12,934 11,619 19,307 72,999 13,868 121,723 78,632 3,151 331 22,605 50,972 109,941 21,462	28,277 278,424 3,117,065 61,194 22,162 10,140 87,141 21,410 6,000 10,000 1,500 25,904 5,800 10,953 31,906 84,793 16,621 1,500 4,251 36,820 26,550 39,035	1,852,426	619,720 1,488,058 19,851,801 321,179 208,028 265,164 133,140 40,619 97,323 108,390 106,149 157,426 641,323 111,852 479,984 1,090,940 1,359,998 623,478 22,024 23,117 199,474 401,679 866,168 241,931
Workforce - Skills Grant Total Academic Support - Continuing Education Total Academic Support - Continuing Education Total Academic Support Student Support Student Services Admissions and Advising Dean of Student & Enroll Sves Dean of Student & Enroll Sves Dean of Student & Enroll Sves Dean of Student & Enroll Sves Rockwall Higher Ed Center Collin College Allen Center Dean of Students & Enroll Sves Dean of Students Admissions & Advising Admissions & Advising Admissions & Advising Admissions & Advising Admissions & Advising Testing & Assessment Counseling Testing & Assessment Testing & Assessmen	CYC McKinney Plano Frisco Rockwall ISD Allen ISD Tech Wylie McKinney Plano Admin Frisco McKinney Plano Admin Frisco Tech Wylie McKinney Plano Admin Frisco Tech	470305 420000 420002 420002 420006 420008 420009 420010 420010 420100 420100 420102 420105 420105 420205 420205 420205 420205 420205 420205 420205 420205 420205 420205 420205 420205 420306 420307 420306 420307 420310	61,948 514,552 1,059,172 13,092,439 223,350 165,016 225,315 35,501 18,943 79,002 85,456 93,030 410,464 925,166 1,153,482 528,225 17,373 22,786 172,618 313,887 729,677	11,167 76,891 150,462 1,789,871 36,635 20,850 29,709 498 266 12,321 12,934 11,619 19,307 72,999 13,022 58,567 133,868 121,723 78,632 3,151 331 22,605 50,972 109,941	28,277 278,424 3,117,065 61,194 22,162 10,140 87,141 21,410 6,000 10,000 1,500 25,904 5,800 10,953 31,906 84,793 16,621 1,500 4,251 36,820 26,550	1,852,426	619,720 1,488,058 19,851,801 321,179 208,028 265,164 133,140 40,619 97,323 108,390 106,149 157,426 641,323 111,852 479,984 1,090,940 1,359,998 623,478 22,024 23,117 199,474 401,679 866,168
Workforce - Skills Grant Total Academic Support - Continuing Education Total Academic Support - Continuing Education Total Academic Support Student Services Admissions and Advising Dean of Student & Enroll Sves Dean of Students & Enroll Svs Associate Dean Student & Enroll Svs Associate Dean Student & Enroll Svs Admissions & Advising Admissions & Advising Admissions & Advising Admissions & Advising Admissions & Advising Testing & Assessment Counseling Testing & Assessment	CYC McKinney Plano Frisco Rockwall ISD Allen ISD Tech Wylie McKinney Plano Admin Frisco McKinney Plano Admin Frisco Tech Wylie McKinney Plano Admin Frisco Tech Wylie	470305 - - 420000 420002 420006 420008 420009 420010 420010 420102 420100 420102 420100 420102 420100 420200 420200 420200 420200 420200 420200 420200 420200 420200 420200 420300 420000 40000 40000 40000 40000 40000 400000 400000 400000 400000 4000000	61,948 514,552 1,059,172 13,092,439 13,092,439 13,092,439 223,350 165,016 225,315 35,501 18,943 79,002 85,456 93,030 138,119 542,420 93,030 410,464 925,166 172,618 313,887 729,677 173,934 17,064	11,167 76,891 150,462 1,789,871 1,789,871 36,635 20,850 29,709 498 266 12,321 12,934 11,619 19,307 72,999 13,022 58,567 133,868 121,723 78,632 3,151 331 22,605 50,972 109,941 21,462 1,377	28,277 278,424 3,117,065 61,194 22,162 10,140 87,141 21,410 6,000 10,000 1,500 25,904 5,800 10,953 31,906 84,793 16,621 1,500 4,251 36,820 26,550 39,035 750	1,852,426	619,720 1,488,058 19,851,801 321,179 208,028 265,164 133,140 40,619 97,323 108,390 106,149 157,426 641,323 111,852 479,984 1,090,940 1,359,998 623,478 22,024 23,117 199,474 401,679 866,168 241,931 19,191
Workforce - Skills Grant Total Academic Support - Continuing Education Total Academic Support - Continuing Education Total Academic Support Total Academic Support - Continuing Education Dean of Student & Enroll Sves Associate Dean Student & Enroll Sves Associate Dean Student & Enroll Sves Associate Dean Student & Enroll Sves Admissions & Advising Cesting & Assessment Testing & Testing & Assessment Testin	CYC McKinney Plano Frisco Rockwall ISD Allen ISD Tech Wylie McKinney Plano Admin Frisco McKinney Plano Admin Frisco Tech Wylie McKinney Plano Admin Frisco Tech Wylie Plano Admin Frisco Tech Wylie Plano Admin	470305 - 	61,948 514,552 1,059,172 13,092,439 223,350 165,016 225,315 35,501 18,943 79,002 85,456 93,030 138,119 542,420 93,030 410,464 925,166 1,153,482 528,225 17,373 22,786 172,618 313,887 729,677 173,934 17,064 34,127 88,802 1,674,580	11,167 76,891 150,462 1,789,871 36,635 20,850 29,709 498 266 12,321 12,934 11,619 19,307 72,999 13,022 58,567 133,868 121,723 78,632 3,151 331 22,605 50,972 109,941 21,462 1,377 3,528	28,277 278,424 3,117,065 61,194 22,162 10,140 87,141 21,410 6,000 10,000 1,500 25,904 5,800 10,953 31,906 84,793 16,621 1,500 4,251 36,820 26,550 39,035 750 1,500 763 310,317	1,852,426	619,720 1,488,058 19,851,801 321,179 208,028 265,164 133,140 40,619 97,323 108,390 106,149 157,426 641,323 111,852 479,984 1,090,940 1,359,998 623,478 22,024 23,117 199,474 401,679 866,168 241,931 19,191 39,155 100,839 2,229,369
Workforce - Skills Grant Total Academic Support - Continuing Education Total Academic Support - Continuing Education Total Academic Support Student Support - Continuing Education Total Academic Support Student Support - Continuing Education Dean of Student & Enroll Sves Dean of Student & Enroll Sves Associate Dean Student & Enroll Sves Associate Dean Student & Enroll Sves Associate Dean Student & Enroll Sves Dean of Students & Enroll Sves Associate Dean Student & Enroll Sves Associate Dean Student & Enroll Svs Admissions & Advising Admissions & Advising Admissions & Advising Admissions & Advising Admissions & Advising Admissions & Advising Admissions & Advising Testing & Assessment Testing & Assessment Testing & Assessment Assoc Dean 2 Student & Enroll Svs Agistation and Records Programs for New Students	CYC McKinney Plano Frisco Rockwall ISD Allen ISD McKinney Plano Admin Frisco McKinney Plano Admin Frisco Tech Wylie McKinney Plano Admin Frisco Tech Wylie McKinney Plano Admin Frisco Tech Wylie McKinney Plano Admin Frisco	470305 - 420000 420002 420002 420008 420009 420012 420105 420105 420106 420202 420105 420202 420205 420205 420205 420205 420205 420305 4205	61,948 514,552 1,059,172 13,092,439 223,350 165,016 225,315 35,501 18,943 79,002 85,456 93,030 410,464 925,166 1,153,482 528,225 17,373 22,786 172,618 313,887 729,677 173,934 17,064 34,127 88,802 1,674,580 40,000	11,167 76,891 150,462 1,789,871 36,635 20,850 29,709 498 266 12,321 12,934 11,619 19,307 72,999 13,022 58,567 133,868 121,723 78,632 3,151 331 22,605 50,972 109,941 21,462 1,377 3,528 11,274 244,472	28,277 278,424 3,117,065 61,194 22,162 10,140 87,141 21,410 6,000 1,500 25,904 5,800 10,953 31,906 84,793 16,621 1,500 4,251 36,820 26,550 39,035 750 1,500 763 310,317 65,379	1,852,426	619,720 1,488,058 19,851,801 321,179 208,028 265,164 133,140 40,619 97,323 108,390 106,149 157,426 641,323 111,852 479,984 1,090,940 1,359,998 623,478 22,024 479,984 1,090,940 1,359,998 623,478 22,024 401,679 866,168 241,931 19,155 100,839 2,229,369 105,379
Workforce - Skills Grant Total Academic Support - Continuing Education Total Academic Support - Total Academic Support - Cotal Academic Support - Student Services Admissions and Advising Dean of Student & Enroll Svos Dean of Students & Enroll Svos Associate Dean Student & Enroll Svs Admissions & Advising Admissions & Advising Admissions & Advising Admissions & Advising Admissions & Advising Testing & Assessment Testing & Assessment Testing & Assessment Testing & Assessment Testing & Assessment Testing & Assessment Assoc Dean 2 Student & Enroll Svs Registration and Records - CE	CYC McKinney Plano Frisco Rockwall ISD Allen ISD Tech Wylie McKinney Plano Admin Frisco Tech Wylie McKinney Plano Admin Frisco Tech Wylie McKinney Plano Admin Frisco Tech Wylie McKinney Plano Admin Frisco Tech Wylie McKinney Plano Admin Frisco Tech Wylie McKinney Plano Admin Frisco Tech Wylie McKinney Plano Admin Frisco Tech Wylie	470305 - - 420000 420002 420006 420008 420009 420010 420102 420102 420102 420106 420200 420202 420106 420200 420202 420205 420206 4202010 420202 420206 4202012 420305 420306 420312 420405 420305	61,948 514,552 1,059,172 13,092,439 13,092,439 223,350 105,016 225,315 35,501 18,943 79,002 85,456 93,030 410,464 925,166 1,153,482 528,225 17,373 22,786 172,618 313,887 729,677 173,934 17,064 34,127 88,802 1,674,580 207,325	11,167 76,891 150,462 1,789,871 36,635 20,850 29,709 498 266 12,321 12,934 11,619 19,307 72,999 33,868 121,723 78,632 3,151 331 22,605 50,972 109,941 21,462 1,377 3,528 11,274 244,472 19,393	28,277 278,424 3,117,065 61,194 22,162 10,140 87,141 21,410 6,000 10,000 1,500 25,904 5,800 10,953 31,906 84,793 16,621 1,500 4,251 36,820 26,550 39,035 750 1,500 763 310,317 65,379 6,300	1,852,426	619,720 1,488,058 19,851,801 321,179 208,028 265,164 133,140 40,619 97,323 108,390 106,149 157,426 641,323 111,852 479,984 1,090,940 1,359,998 623,478 22,024 23,117 199,474 401,679 866,168 241,931 19,191 39,155 100,839 2,229,369 105,379 233,018
Workforce - Skills Grant Total Academic Support - Continuing Education Total Academic Support - Total Academic Support - Continuing Education Total Academic Support Student Support Student Services Admissions and Advising Dean of Student & Enroll Sves Dean of Student & Enroll Sves Admissions & Advising Admissions & Advising Admissions & Advising Admissions & Advising Counseling Testing & Assessment Testing &	CYC McKinney Plano Frisco Rockwall ISD Allen ISD Tech Wylie McKinney Plano Admin Frisco McKinney Plano Admin Frisco Tech Wylie McKinney Plano Admin Frisco Tech Wylie Plano Admin Frisco Tech Wylie Plano Admin Frisco Tech Wylie Plano	470305 - 	61,948 514,552 1,059,172 13,092,439 223,350 165,016 225,315 35,501 18,943 79,002 85,456 93,030 138,119 542,420 93,030 138,125 22,786 172,618 313,887 729,677 173,934 17,064 34,127 88,802 1,674,580 40,000 207,325 35,124	11,167 76,891 150,462 1,789,871 36,635 20,850 29,709 498 266 12,321 12,934 11,619 19,307 72,999 13,868 121,723 78,632 3,151 331 22,605 50,972 109,941 21,462 1,377 3,528 11,274 244,472 19,393 4,109	28,277 278,424 3,117,065 61,194 22,162 10,140 87,141 21,410 6,000 10,000 1,500 25,904 5,800 10,953 31,906 84,793 16,621 1,500 4,251 36,820 26,550 39,035 750 1,500 763 310,317 65,379 6,300 1,500	1,852,426	619,720 1,488,058 19,851,801 321,179 208,028 265,164 133,140 40,619 97,323 108,390 106,149 157,426 641,323 111,852 479,984 1,090,940 1,359,998 623,478 22,024 23,117 19,9474 401,679 866,168 241,931 19,191 39,155 100,839 2,229,369 105,379 23,018 40,733
Workforce - Skills Grant Total Academic Support - Continuing Education Total Academic Support - Total Academic Support - Collance Support - Student Services Admissions and Advising Dean of Student & Enroll Sves Dean of Student & Enroll Sves Associate Dean Student & Enroll Sves Associate Dean Student & Enroll Sves Dean of Students & Enroll Sves Dean of Students & Enroll Sves Dean of Students & Enroll Sves Associate Dean Student & Enroll Svs Associate Dean Student & Enroll Svs Associate Dean Student & Enroll Svs Admissions & Advising Admissions & Advising Admissions & Advising Admissions & Advising Admissions & Advising Admissions & Advising Testing & Assessment Testing & Assessment Testing & Assessment Assoc Dean 2 Student & Enroll Svs Admissions and Records Programs for New Students Admissions and Records - CE Student Life Career Services	CYC McKinney Plano Frisco Rockwall ISD Allen ISD Allen ISD Tech Wylie McKinney Plano Admin Frisco Tech Wylie McKinney Plano Admin Frisco Tech Wylie McKinney Plano Admin Frisco Tech Wylie McKinney Plano Admin Frisco Tech Wylie McKinney McKiney McKiney	470305 - 420000 420002 420002 420008 420009 420010 420012 420105 420105 420106 420202 420205 420205 420205 420205 420205 420205 420305 420305 420305 420305 420305 420305 420305 420305 420305 420305 420305 420305 420402	61,948 514,552 1,059,172 13,092,439 223,350 165,016 225,315 35,501 18,943 79,002 85,456 93,030 410,464 925,166 1,153,482 528,225 17,373 22,786 172,618 313,887 729,677 173,934 17,064 34,127 88,802 1,674,580 40,000 207,325 35,124 27,595	11,167 76,891 150,462 1,789,871 36,635 20,850 29,709 498 266 12,321 12,934 11,619 19,307 72,999 13,022 58,567 133,868 121,723 78,632 3,151 331 22,605 50,972 109,941 21,462 1,377 3,528 11,274 244,472 - 19,393 4,109 247	28,277 278,424 3,117,065 61,194 22,162 10,140 87,141 21,410 6,000 1,500 25,904 5,800 10,953 31,906 84,793 16,621 1,500 4,251 36,820 26,550 39,035 750 1,500 763 310,317 65,379 6,300 1,500 3,608	1,852,426	619,720 1,488,058 19,851,801 321,179 208,028 265,164 133,140 40,619 97,323 108,390 106,149 157,426 641,323 111,852 479,984 1,090,940 1,359,998 623,478 22,024 479,984 1,090,940 1,359,998 623,478 22,024 401,679 866,168 241,931 19,155 100,839 2,229,369 105,379 233,018 40,733 31,450
Workforce - Skills Grant Total Academic Support - Continuing Education Total Academic Support - Continuing Education Total Academic Support Total Academic Support Student Services Admissions and Advising Dean of Student & Enroll Svos Dean of Students & Enroll Svos Dean of Students & Enroll Svos Dean of Students & Enroll Svos Dean of Student & Enroll Svos Dean of Student & Enroll Svos Dean of Student & Enroll Svos Dean of Students & Enroll Svos Dean of Students & Enroll Svos Admissions & Advising Admissions & Advising Admissions & Advising Admissions & Advising Testing & Assessment Testing & Asse	CYC McKinney Plano Frisco Rockwall ISD Allen ISD Tech Wylie McKinney Plano Admin Frisco McKinney Plano Admin Frisco Tech Wylie McKinney Plano Admin Frisco Tech Wylie Plano Admin Frisco Tech Wylie Plano Admin Frisco Tech Wylie Plano	470305 - 420000 420002 420006 420002 420006 420009 420010 420102 420102 420102 420106 420200 420202 420200 420202 420206 420210 420202 420206 420210 420305 420306 420310 420302 420305 420305 420305 420405 420405 420405 420405 420405 420605 420605 420605 420700 420702	61,948 514,552 1,059,172 13,092,439 223,350 165,016 225,315 35,501 18,943 79,002 85,456 93,030 410,464 925,166 1,153,482 528,225 17,373 22,786 172,618 313,887 729,677 173,934 17,064 34,127 88,802 1,674,580 40,000 207,325 35,124 27,595 84,489	11,167 76,891 150,462 1,789,871 36,635 20,850 29,709 498 266 12,321 12,934 11,619 19,307 72,999 38,567 133,868 121,723 78,632 3,151 331 22,605 50,972 109,941 21,462 1,377 3,528 11,274 244,472 - 19,393 4,109 247 9,836	28,277 278,424 3,117,065 61,194 22,162 10,140 87,141 21,410 6,000 10,000 1,500 25,904 5,800 10,953 31,906 84,793 16,621 1,500 4,251 36,820 26,550 39,035 750 1,500 763 310,317 65,379 6,300 1,500 3,608 10,000	1,852,426	619,720 1,488,058 19,851,801 321,179 208,028 265,164 133,140 40,619 97,323 108,390 106,149 157,426 641,323 111,852 479,984 1,090,940 1,359,998 623,478 22,024 23,117 199,474 401,679 866,168 241,931 19,191 39,155 100,839 2,229,369 105,379 233,018 40,733 31,450 104,325
Workforce - Skills Grant Total Academic Support - Continuing Education Total Academic Support - Total Academic Support - Cotal Academic Support - Student Support - Student Support - Student Support - Dean of Student & Enroll Sves Dean of Student & Enroll Sves Associate Dean Student & Enroll Sves Associate Dean Student & Enroll Sves Dean of Student & Enroll Sves Dean of Student & Enroll Sves Associate Dean Student & Enroll Sves Associate Dean Student & Enroll Sves Admissions & Advising Admissions & Advising Admissions & Advising Admissions & Advising Admissions & Advising Admissions & Advising Testing & Assessment Testing & Assessment Testing & Assessment Assoc Dean 2 Student & Enroll Sve Admissions and Records Admissions and Records - CE Student Life Career Services	CYC McKinney Plano Frisco Rockwall ISD Allen ISD Tech Wylie McKinney Plano Admin Frisco Tech Wylie McKinney Plano Admin Frisco Tech Wylie McKinney Plano Admin Frisco Tech Wylie McKinney Plano Admin Frisco Tech Wylie McKinney Plano Admin Frisco Tech Wylie Plano Admin Frisco Tech Wylie Plano	470305 - 420000 420002 420002 420008 420009 420010 420012 420105 420105 420106 420202 420205 420205 420205 420205 420205 420205 420305 420305 420305 420305 420305 420305 420305 420305 420305 420305 420305 420305 420402	61,948 514,552 1,059,172 13,092,439 223,350 165,016 225,315 35,501 18,943 79,002 85,456 93,030 410,464 925,166 1,153,482 528,225 17,373 22,786 172,618 313,887 729,677 173,934 17,064 34,127 88,802 1,674,580 40,000 207,325 35,124 27,595	11,167 76,891 150,462 1,789,871 36,635 20,850 29,709 498 266 12,321 12,934 11,619 19,307 72,999 13,022 58,567 133,868 121,723 78,632 3,151 331 22,605 50,972 109,941 21,462 1,377 3,528 11,274 244,472 - 19,393 4,109 247	28,277 278,424 3,117,065 61,194 22,162 10,140 87,141 21,410 6,000 1,500 25,904 5,800 10,953 31,906 84,793 16,621 1,500 4,251 36,820 26,550 39,035 750 1,500 763 310,317 65,379 6,300 1,500 3,608	1,852,426	619,720 1,488,058 19,851,801 321,179 208,028 265,164 133,140 40,619 97,323 108,390 106,149 157,426 641,323 111,852 479,984 1,090,940 1,359,998 623,478 22,024 479,984 1,090,940 1,359,998 623,478 22,024 40,679 866,168 241,931 19,155 100,839 2,229,369 105,379 233,018 40,733 31,450
Workforce - Skills Grant Total Academic Support - Continuing Education Total Academic Support - Continuing Education Total Academic Support Student Services Admissions and Advising Dean of Student & Enroll Sves Dean of Student & Enroll Sve Associate Dean Student & Enroll Svs Dean of Students Admissions & Advising Testing & Assessment Testing & Assessment Testing & Assessment Assoc Dean 2 Student & Enroll Svs Associate Dean Student & Enroll Svs Associate Dean Student & Enroll Svs Admissions & Advising Admissions	CYC McKinney Plano Frisco Rockwall ISD Allen ISD Tech Wylie McKinney Plano Admin Frisco Tech Wylie McKinney Plano Admin Frisco Tech Wylie McKinney Plano Admin Frisco Tech Wylie McKinney Plano Admin Frisco Tech Wylie McKinney Plano Admin Frisco Tech Wylie Flano Admin Admin Admin Admin Frisco Tech Wylie Flano Admin Admin Frisco Tech Wylie Flano Admin Frisco Tech Wylie Flano Admin Frisco FCC Wylie Flano Admin Flano Flan	470305 - 420000 420002 420006 420008 420009 420010 420102 420102 420102 420102 420106 420202 420202 420202 420206 420210 420202 420206 420210 420202 420306 420310 420302 420306 420310 420312 420402 420402 420402 420405 420505 420605 420605 420605 420605 420605 420702 420702 420705 420705 420705 420705 420705 420706	61,948 514,552 1,059,172 13,092,439 13,092,439 223,350 165,016 225,315 35,501 18,943 79,002 85,456 93,030 410,464 925,166 1,153,482 528,225 17,373 22,786 172,618 313,887 729,677 173,934 17,064 34,127 88,802 1,674,580 40,000 207,325 35,124 27,595 84,489 126,157 637,835 27,850	11,167 76,891 150,462 1,789,871 36,635 20,850 29,709 498 266 12,321 12,934 11,619 19,307 72,999 33,868 121,723 78,632 3,151 331 22,605 50,972 109,941 21,462 1,377 3,528 11,274 244,472 19,393 4,109 247 9,836 15,288 99,258 230	28,277 278,424 3,117,065 61,194 22,162 10,140 87,141 21,410 6,000 10,000 1,500 25,904 5,800 10,953 31,906 84,793 16,621 1,500 26,550 39,035 750 1,500 763 310,317 65,379 6,300 1,500 3,608 10,000 6,275 56,580 1,450	1,852,426	619,720 1,488,058 19,851,801 321,179 208,028 265,164 133,140 40,619 97,323 108,390 106,149 157,426 641,323 111,852 479,984 1,090,940 1,359,998 623,478 22,024 23,117 199,474 401,679 866,168 241,931 19,191 39,155 100,839 2,229,369 105,379 233,018 40,733 31,450 104,325 147,720
Workforce - Skills Grant Total Academic Support - Continuing Education Total Academic Support Student Support - Continuing Education Total Academic Support Student Services Admissions and Advising Dean of Student & Enroll Svos Associate Dean Student & Enroll Svs Associate Dean Student & Enroll Svs Admissions & Advising Testing & Assessment Counseling Testing & Assessment Testing & Assessment Asse Assessment Cagistration and Records Porgrams for New Students Admissions and Records - CE Student Life <td>CYC McKinney Plano Frisco Rockwall ISD Allen ISD Tech Wylie McKinney Plano Admin Frisco McKinney Plano Admin Frisco Tech Wylie McKinney Plano Admin Frisco Tech Wylie Plano Admin Frisco Tech Wylie Plano Admin Frisco CYC Wylie McKinney Plano Admin Frisco CYC Wylie McKinney Plano CYC CYC Admin</td> <td>470305 420000 420002 420002 420002 420009 420010 420010 420102 420100 420102 420100 420102 420105 420106 420200 420202 420205 420205 420206 420210 420302 420302 420302 420302 420302 420302 420302 420305 420306 420302 420305 420306 420302 420305 420306 420302 420405 42055 42065 42065 42065 420702 420702 420705 420707 42</td> <td>61,948 514,552 1,059,172 13,092,439 223,350 165,016 225,315 35,501 18,943 79,002 85,456 93,030 138,119 542,420 93,030 410,464 925,166 1,153,482 528,225 17,373 22,786 172,618 313,887 729,677 173,934 17,064 34,127 88,802 1,674,580 40,000 207,325 35,124 27,595 84,489 126,157 637,835 27,850 104,450</td> <td>11,167 76,891 150,462 1,789,871 36,635 20,850 29,709 498 266 12,321 12,934 11,619 19,307 72,999 133,868 121,723 78,652 3,151 331 22,605 50,972 109,941 21,462 1,377 3,528 11,274 244,472 9,836 15,288 99,258 230 16,240</td> <td>28,277 278,424 3,117,065 61,194 22,162 10,140 87,141 21,410 6,000 10,000 1,500 25,904 5,800 10,953 31,906 84,793 16,621 1,500 4,251 36,820 26,550 39,035 750 1,500 763 310,317 65,379 6,300 1,500 3,608 10,000 6,275 56,580 1,450 6,000</td> <td>1,852,426</td> <td>619,720 1,488,058 19,851,801 321,179 208,028 265,164 133,140 40,619 97,323 108,390 106,149 97,323 108,390 106,144 13,7426 641,323 111,852 479,984 1,090,940 1,359,998 623,478 22,024 23,117 199,474 401,679 866,168 241,931 19,191 39,155 100,839 2,229,369 105,379 23,018 40,733 31,450 104,325 147,720 793,673 29,530 126,690</td>	CYC McKinney Plano Frisco Rockwall ISD Allen ISD Tech Wylie McKinney Plano Admin Frisco McKinney Plano Admin Frisco Tech Wylie McKinney Plano Admin Frisco Tech Wylie Plano Admin Frisco Tech Wylie Plano Admin Frisco CYC Wylie McKinney Plano Admin Frisco CYC Wylie McKinney Plano CYC CYC Admin	470305 420000 420002 420002 420002 420009 420010 420010 420102 420100 420102 420100 420102 420105 420106 420200 420202 420205 420205 420206 420210 420302 420302 420302 420302 420302 420302 420302 420305 420306 420302 420305 420306 420302 420305 420306 420302 420405 42055 42065 42065 42065 420702 420702 420705 420707 42	61,948 514,552 1,059,172 13,092,439 223,350 165,016 225,315 35,501 18,943 79,002 85,456 93,030 138,119 542,420 93,030 410,464 925,166 1,153,482 528,225 17,373 22,786 172,618 313,887 729,677 173,934 17,064 34,127 88,802 1,674,580 40,000 207,325 35,124 27,595 84,489 126,157 637,835 27,850 104,450	11,167 76,891 150,462 1,789,871 36,635 20,850 29,709 498 266 12,321 12,934 11,619 19,307 72,999 133,868 121,723 78,652 3,151 331 22,605 50,972 109,941 21,462 1,377 3,528 11,274 244,472 9,836 15,288 99,258 230 16,240	28,277 278,424 3,117,065 61,194 22,162 10,140 87,141 21,410 6,000 10,000 1,500 25,904 5,800 10,953 31,906 84,793 16,621 1,500 4,251 36,820 26,550 39,035 750 1,500 763 310,317 65,379 6,300 1,500 3,608 10,000 6,275 56,580 1,450 6,000	1,852,426	619,720 1,488,058 19,851,801 321,179 208,028 265,164 133,140 40,619 97,323 108,390 106,149 97,323 108,390 106,144 13,7426 641,323 111,852 479,984 1,090,940 1,359,998 623,478 22,024 23,117 199,474 401,679 866,168 241,931 19,191 39,155 100,839 2,229,369 105,379 23,018 40,733 31,450 104,325 147,720 793,673 29,530 126,690
Workforce - Skills Grant Total Academic Support - Continuing Education Total Academic Support - Continuing Education Total Academic Support Student Support - Continuing Education Total Academic Support Student Services Admissions and Advising Dean of Student & Enroll Sves Associate Dean Student & Enroll Svs Associate Dean Student & Enroll Svs Associate Dean Student & Enroll Svs Admissions & Advising Admissions & Advising Admissions & Advising Courseling Testing & Assessment Testing & Assessment Assoc Dean 2 Student & Enroll Svs Associate Dean Student & Enroll Svs Associate Dean Student & Enroll Svs Courseling Testing & Assessment Assoc Dean 2 Student & Enroll Svs Admissions and Records Programs for New Students Admissions and Records Career Services	CYC McKinney Plano Frisco Rockwall ISD Allen ISD Allen ISD Tech Wylie McKinney Plano Admin Frisco McKinney Plano Admin Frisco Tech Wylie McKinney Plano Admin Frisco Tech Wylie McKinney Plano Admin Frisco Tech Wylie McKinney Plano Admin Frisco Tech Wylie Plano Admin Frisco Tech Wylie Plano Admin Frisco Tech Wylie Plano Admin Frisco Tech Wylie Plano Admin Frisco Tech Wylie McKinney Plano Admin Frisco Tech Wylie	470305 - 420000 420002 420002 420002 420008 420009 420010 420012 420105 420105 420106 420202 420205 420205 420205 420205 420205 420205 420305 420305 420305 420305 420305 420305 420305 420305 420305 420305 420305 420305 420305 420402 420405	61,948 514,552 1,059,172 13,092,439 223,350 165,016 225,315 35,501 18,943 79,002 85,456 93,030 410,464 925,166 1,153,482 528,225 17,373 22,786 172,618 313,887 729,677 173,934 17,064 34,127 88,802 16,674,580 40,000 207,325 35,124 27,595 84,489 126,157 637,835 27,850 104,450 139,267	11,167 76,891 150,462 1,789,871 36,635 20,850 29,709 498 266 12,321 12,934 11,619 19,307 72,999 13,022 58,567 133,868 121,723 78,632 3,151 331 22,605 50,972 109,941 21,462 1,377 3,528 11,274 244,472 - 19,393 4,109 247 9,836 15,288 99,258 230 16,240 21,654	28,277 278,424 3,117,065 61,194 22,162 10,140 87,141 21,410 6,000 10,000 1,500 25,904 5,800 10,953 31,906 84,793 16,621 1,500 4,251 36,820 2,6,550 39,035 750 1,500 763 310,317 65,379 6,300 1,500 3,608 10,000 6,275 5,6,580 1,450 6,000 8,000 8,000	1,852,426	619,720 1,488,058 19,851,801 321,179 208,028 265,164 133,140 40,619 97,323 108,390 106,149 157,426 641,323 101,852 479,984 1,090,940 1,359,998 623,478 22,024 479,984 1,090,940 1,359,998 623,478 22,024 40,679 8866,168 241,931 19,191 19,191 19,195 100,839 2,229,369 105,379 233,018 40,733 31,450 104,325 147,720 793,673 29,530 126,690 168,921
Workforce - Skills Grant Total Academic Support - Continuing Education Total Academic Support - Continuing Education Total Academic Support Student Services Admissions and Advising Dean of Student & Enroll Svos Associate Dean Student & Enroll Svs Associate Dean Student & Enroll Svs Admissions & Advising Testing & Assessment Counseling Testing & Assessment Testing & Assessment Case Assessment Associate Dean Student & Enroll Svs Asge Assessment Case Asecovices Admissions a	CYC McKinney Plano Frisco Rockwall ISD Allen ISD Tech Wylie McKinney Plano Admin Frisco McKinney Plano Admin Frisco Tech Wylie McKinney Plano Admin Frisco Tech Wylie Plano Admin Frisco Tech Wylie Plano Admin Frisco CYC Wylie McKinney Plano Admin Frisco CYC Wylie McKinney Plano CYC CYC Admin	470305 420000 420002 420002 420002 420009 420010 420010 420102 420100 420102 420100 420102 420105 420106 420200 420202 420205 420205 420206 420210 420302 420302 420302 420302 420302 420302 420302 420305 420306 420302 420305 420306 420302 420305 420306 420302 420405 42055 42065 42065 42065 420702 420702 420705 420707 42	61,948 514,552 1,059,172 13,092,439 223,350 165,016 225,315 35,501 18,943 79,002 85,456 93,030 138,119 542,420 93,030 410,464 925,166 1,153,482 528,225 17,373 22,786 172,618 313,887 729,677 173,934 17,064 34,127 88,802 1,674,580 40,000 207,325 35,124 27,595 84,489 126,157 637,835 27,850 104,450	11,167 76,891 150,462 1,789,871 36,635 20,850 29,709 498 266 12,321 12,934 11,619 19,307 72,999 133,868 121,723 78,652 3,151 331 22,605 50,972 109,941 21,462 1,377 3,528 11,274 244,472 9,836 15,288 99,258 230 16,240	28,277 278,424 3,117,065 61,194 22,162 10,140 87,141 21,410 6,000 10,000 1,500 25,904 5,800 10,953 31,906 84,793 16,621 1,500 4,251 36,820 26,550 39,035 750 1,500 763 310,317 65,379 6,300 1,500 3,608 10,000 6,275 56,580 1,450 6,000	1,852,426	619,720 1,488,058 19,851,801 321,179 208,028 265,164 133,140 40,619 97,323 108,390 106,149 97,323 108,390 106,144 133,140 40,619 97,323 108,390 106,149 97,323 111,852 479,984 1,090,940 1,359,998 623,478 22,024 23,117 199,474 401,679 866,168 241,931 19,191 39,155 100,839 2,229,369 105,379 23,018 40,733 31,450 104,325 147,720 793,673 29,530 126,690

					Operating		
	Campus	Org	Salaries	Benefits	Expenses	Capital	Total
Access - Stabilization & Startup Counseling - Stabilization & Startup	Admin Admin	421305 421405	43,166 27,742	3,809 4,002	1,500 1,500	-	48,475 33,244
Total Admissions and Advising	Admin	421403 _	9,578,577	1,299,603	992,352	17,500	11,888,032
Stadart Firmarial Aid							
Student Financial Aid Financial Aid	Admin	420805	1,683,270	226,470	366,344	-	2,276,084
Call Center	Admin	420905	172,989	23,499	36,000	-	232,488
Financial Aid - Stabilization & Startup	Admin	421005	103,386	12,622	5,750	<u> </u>	121,758
Total Student Financial Aid			1,959,645	262,591	408,094	-	2,630,330
Student Activities							
Intramurals/Athletics/Fitness	Admin	420005	85,291	14,289	3,225	-	102,805
Intramural/Fitness Intramural/Fitness	McKinney Plano	420500 420502	132,221 58,809	11,953 362	1,480 18,000	-	145,654 77,171
Intramural/Fitness	Frisco	420506	126,486	9,553	3,872	-	139,911
Intramural/Fitness	Wylie	420512	9,247	816	500	-	10,563
Student Engagement	McKinney	420600	96,181	13,121	7,160	-	116,462
Student Engagement Student Engagement	Plano Frisco	420602 420606	144,309 157,485	17,091 19,155	14,000 10,318	-	175,400 186,958
Student Engagement	Admin	880005		-	667,372	-	667,372
SAFAC-Fine Arts Fund	Admin	880006	-	-	80,000	-	80,000
SAFAC-Career Services	Admin	880007	-	-	33,795	-	33,795
SAFAC-Political Justice League/Mock Trial	Admin	880010 880013	-	-	25,175 4,350	-	25,175 4,350
SAFAC-Veterans Day SAFAC-Veterans Early Registration	Frisco Admin	880013	-	-	4,401	-	4,330
SAFAC-Hispanic Heritage Month	Admin	880015	-	-	6,683	-	6,683
SAFAC-Rockin the Ridge	Frisco	880016	-	-	12,300	-	12,300
SAFAC-KIP	Admin	880017	-	-	2,749	-	2,749
SAFAC-Natl Student Employ Wk SAFAC-Wild West at the Park	Admin McKinney	880018 880019	-	-	5,000 5,000	-	5,000 5,000
SAFAC-Open Doors Open Minds	Admin	880019	-		7,500	-	7,500
SAFAC-Military Ball	Admin	880021	-	-	16,310	-	16,310
SAFAC-Dignity Initiative	Admin	880022	-	-	10,000	-	10,000
SAFAC-African American Hist Month	Admin	880023	-	-	11,000	-	11,000
SAFAC-Gamma Alpha Epsilon SAFAC-Respiratory Care Club	Admin McKinney	880024 880025	-	-	35,365 10,649	-	35,365 10,649
SAFAC-TX Ctr for Working Class	Admin	880026	-	-	5,861	-	5,861
SAFAC-Intramurals	Admin	880027	-	-	25,000	-	25,000
SAFAC-Health & Safety Fair	Admin	880028	-	-	3,845	-	3,845
SAFAC-Holocaust Remembrance Day SAFAC-Gov't Department	Frisco Admin	880029 880030	-	-	3,050 20,000	-	3,050 20,000
SAFAC-Be Fit	Admin	880030			7,473	-	7,473
SAFAC-Veterans Day	McKinney	880033	-	-	4,750	-	4,750
SAFAC-Veterans Day	Plano	880034			2,542		2,542
Total Student Activities			810,029	86,340	1,068,725	-	1,965,094
al Student Services		-	12,348,251	1,648,534	2,469,171	17,500	16,483,456
itutional Support							
Business and Fiscal Management		100105	204.424				
Chief Financial Officer Chief Financial Officer - Salary Reserves	Admin Admin	402105 402105	284,434 4,619,110	30,041	2,931,464	22,500	3,268,439
Finance and Budgeting	Admin	402405					
Financial Services			1,004,060	151,598	544,639	-	4,619,110
Purchasing	Admin	402505	1,004,060 1,382,452	151,598 204,876	544,639 234,416	-	
	Admin	402705	1,382,452 642,663	204,876 102,906			4,619,110 1,700,297 1,821,744 931,716
Purchasing - Construction	Admin Admin	402705 403605	1,382,452 642,663 59,366	204,876 102,906 9,874	234,416 186,147	- - - -	4,619,110 1,700,297 1,821,744 931,716 69,240
Purchasing - Construction Financial Services - Stabilization & Startup Total Business and Fiscal Management	Admin	402705	1,382,452 642,663	204,876 102,906	234,416	22,500	4,619,110 1,700,297 1,821,744 931,716
Financial Services - Stabilization & Startup Total Business and Fiscal Management Campus Security	Admin Admin	402705 403605	1,382,452 642,663 59,366 51,798	204,876 102,906 9,874 7,767 507,062	234,416 186,147 3,750	22,500	4,619,110 1,700,297 1,821,744 931,716 69,240 63,315
Financial Services - Stabilization & Startup Total Business and Fiscal Management Campus Security Police Department	Admin Admin	402705 403605 404405 402805	1,382,452 642,663 59,366 51,798 8,043,883 3,578,104	204,876 102,906 9,874 7,767 507,062	234,416 186,147 - 3,750 3,900,416 413,536	22,500	4,619,110 1,700,297 1,821,744 931,716 69,240 63,315 12,473,861 4,568,399
Financial Services - Stabilization & Startup Total Business and Fiscal Management Campus Security Police Department Emergency Management	Admin Admin Admin Admin	402705 403605 404405 402805 403305	1,382,452 642,663 59,366 51,798 8,043,883	204,876 102,906 9,874 7,767 507,062	234,416 186,147 3,750 3,900,416 413,536 6,600	22,500	4,619,110 1,700,297 1,821,744 931,716 69,240 63,315 12,473,861 4,568,399 155,350
Financial Services - Stabilization & Startup Total Business and Fiscal Management Campus Security Police Department Emergency Management Safety Plan	Admin Admin Admin Admin Admin	402705 403605 404405 402805 403305 403405	1,382,452 642,663 59,366 51,798 8,043,883 3,578,104 131,465	204,876 102,906 9,874 7,767 507,062 576,759 17,285	234,416 186,147 3,750 3,900,416 413,536 6,600 3,873,180	-	4,619,110 1,700,297 1,821,744 931,716 69,240 63,315 12,473,861 4,568,399 155,350 3,873,180
Financial Services - Stabilization & Startup Total Business and Fiscal Management Campus Security Police Department Emergency Management	Admin Admin Admin Admin	402705 403605 404405 402805 403305	1,382,452 642,663 59,366 51,798 8,043,883 3,578,104	204,876 102,906 9,874 7,767 507,062	234,416 186,147 3,750 3,900,416 413,536 6,600	22,500	4,619,110 1,700,297 1,821,744 931,716 69,240 63,315 12,473,861 4,568,399 155,350
Financial Services - Stabilization & Startup Total Business and Fiscal Management Campus Security Police Department Emergency Management Safety Plan Police Department - Stabilization & Startup	Admin Admin Admin Admin Admin	402705 403605 404405 402805 403305 403405	1,382,452 642,663 59,366 51,798 8,043,883 3,578,104 131,465 - 485,000	204,876 102,906 9,874 7,767 507,062 576,759 17,285 - 66,437	234,416 186,147 3,750 3,900,416 413,536 6,600 3,873,180 10,500	413,500	4,619,110 1,700,297 1,821,744 931,716 69,240 63,315 12,473,861 4,568,399 155,350 3,873,180 975,437
Financial Services - Stabilization & Startup Total Business and Fiscal Management Campus Security Police Department Emergency Management Safety Plan Police Department - Stabilization & Startup Total Campus Security	Admin Admin Admin Admin Admin	402705 403605 404405 402805 403305 403405	1,382,452 642,663 59,366 51,798 8,043,883 3,578,104 131,465 - 485,000	204,876 102,906 9,874 7,767 507,062 576,759 17,285 - 66,437	234,416 186,147 3,750 3,900,416 413,536 6,600 3,873,180 10,500	413,500	4,619,110 1,700,297 1,821,744 931,716 69,240 63,315 12,473,861 4,568,399 155,350 3,873,180 975,437
Financial Services - Stabilization & Startup Total Business and Fiscal Management Campus Security Police Department Emergency Management Safety Plan Police Department - Stabilization & Startup Total Campus Security Information Technology Dean of Strategic Initiatives Inform Systems Office	Admin Admin Admin Admin Admin Admin Admin	402705 403605 404405 402805 403305 403305 403405 404105 401405	1,382,452 642,663 59,366 51,798 8,043,883 3,578,104 131,465 485,000 4,194,569 447,052 233,782	204,876 102,906 9,874 7,767 507,062 576,759 17,285 - - 66,437 660,481 65,353 29,188	234,416 186,147 3,750 3,900,416 413,536 6,600 3,873,180 10,500 4,303,816 120,370 591,572	413,500	4,619,110 1,700,297 1,821,744 931,716 69,240 63,315 12,473,861 4,568,399 155,350 3,873,180 975,437 9,572,366 632,775 854,542
Financial Services - Stabilization & Startup Total Business and Fiscal Management Campus Security Police Department Emergency Management Safety Plan Police Department - Stabilization & Startup Total Campus Security Information Technology Dean of Strategic Initiatives Inform Systems Office Software Support Services	Admin Admin Admin Admin Admin Admin Admin Admin	402705 403605 404405 402805 403305 403305 403405 404105 401405 401705 401805	1,382,452 642,663 59,366 51,798 3,578,104 131,465 485,000 4,194,569 447,052 233,782 1,775,699	204,876 102,906 9,874 7,767 507,062 576,759 17,285 - - 66,437 660,481 - 65,353 29,188 248,006	234,416 186,147 3,750 3,900,416 413,536 6,600 3,873,180 10,500 4,303,816 120,370 591,572 82,750	413,500 413,500	4,619,110 1,700,297 1,821,744 931,716 69,240 63,315 12,473,861 4,568,399 155,330 9,75,437 9,572,366 632,775 854,542 2,106,455
Financial Services - Stabilization & Startup Total Business and Fiscal Management Campus Security Police Department Emergency Management Safety Plan Police Department - Stabilization & Startup Total Campus Security Information Technology Dean of Strategie Initiatives Inform Systems Office Software Support Services Academic Tech & Network Services	Admin Admin Admin Admin Admin Admin Admin Admin Admin Admin	402705 403605 404405 402805 403305 403305 403405 404105 401405 401705 401805 401905	1,382,452 642,663 59,366 51,798 8,043,883 3,578,104 131,465 485,000 4,194,569 447,052 233,782 1,775,699 1,017,761	204,876 102,906 9,874 7,767 507,062 576,759 17,285 - 66,437 660,481 - 65,353 29,188 248,006 146,833	234,416 186,147 3,750 3,900,416 413,536 6,600 3,873,180 10,500 4,303,816 120,370 591,572 82,750 3,359,878	413,500	4,619,110 1,700,297 1,821,744 931,716 69,240 63,315 12,473,861 4,568,399 155,350 3,873,180 975,437 9,572,366 632,775 854,542 2,106,455 4,5224,472
Financial Services - Stabilization & Startup Total Business and Fiscal Management Campus Security Police Department Emergency Management Safety Plan Police Department - Stabilization & Startup Total Campus Security Information Technology Dean of Strategic Initiatives Inform Systems Office Software Support Services	Admin Admin Admin Admin Admin Admin Admin Admin	402705 403605 404405 402805 403305 403405 404105 401405 401405 401705	1,382,452 642,663 59,366 51,798 3,578,104 131,465 485,000 4,194,569 447,052 233,782 1,775,699	204,876 102,906 9,874 7,767 507,062 576,759 17,285 - - 66,437 660,481 - 65,353 29,188 248,006	234,416 186,147 3,750 3,900,416 413,536 6,600 3,873,180 10,500 4,303,816 120,370 591,572 82,750	413,500 413,500	4,619,110 1,700,297 1,821,744 931,716 69,240 63,315 12,473,861 4,568,399 155,350 3,873,180 975,437 9,572,366 632,775 854,542 2,106,455 4,524,472 3,01,129
Financial Services - Stabilization & Startup Total Business and Fiscal Management Campus Security Police Department Emergency Management Safety Plan Police Department - Stabilization & Startup Total Campus Security Information Technology Dean of Strategic Initiatives Inform Systems Office Software Support Services Academic Tech & Network Services Chief Innovation Officer	Admin Admin Admin Admin Admin Admin Admin Admin Admin Admin	402705 403605 404405 402805 403305 403305 403405 404105 401405 401705 401805 401905	1,382,452 642,663 59,366 51,798 3,578,104 131,465 485,000 4,194,569 447,052 233,782 1,775,699 1,017,761 218,746	204,876 102,906 9,874 7,767 507,062 576,759 17,285 	234,416 186,147 3,750 3,900,416 413,536 6,600 3,873,180 10,500 4,303,816 120,370 591,572 82,750 82,750 3,359,878 55,000	413,500 413,500	4,619,110 1,700,297 1,821,744 931,716 69,240 4,568,399 155,350 3,873,180 975,437 9,572,366 632,775 854,542 2,106,455 4,524,472 3,01,129
Financial Services - Stabilization & Startup Total Business and Fiscal Management Campus Security Police Department Emergency Management Safety Plan Police Department - Stabilization & Startup Total Campus Security Inform Systems Office Software Support Services Academic Tech & Network Services Chief Innovation Officer Total Information Technology Executive Offices District President	Admin Admin Admin Admin Admin Admin Admin Admin Admin Admin Admin Admin	402705 403605 404405 404405 403305 403305 403405 404105 401705 401705 401805 401905 403105 403005	1,382,452 642,663 59,366 51,798 3,578,104 131,465 485,000 4,194,569 447,052 233,782 1,775,699 1,017,761 218,746 3,693,040 511,445	204,876 102,906 9,874 7,767 507,062 576,759 17,285 66,437 660,481 65,353 29,188 248,006 146,833 27,383 516,763 50,345	234,416 186,147 3,750 3,900,416 413,536 6,600 3,873,180 10,500 4,303,816 120,370 591,572 82,750 82,750 3,359,878 55,000	413,500 413,500	4,619,110 1,700,297 1,821,744 931,716 69,240 63,315 12,473,861 4,568,399 155,350 3,873,80 9,75,437 9,572,366 632,775 8,54,542 2,106,455 4,524,472 301,129 8,419,373 3,213,005
Financial Services - Stabilization & Startup Total Business and Fiscal Management Campus Security Police Department Emergency Management Safety Plan Police Department - Stabilization & Startup Total Campus Security Information Technology Dean of Strategie Initiatives Inform Systems Office Software Support Services Academic Tech & Network Services Chief Innovation Officer Total Information Technology Executive Offices District President Internal Audit	Admin Admin Admin Admin Admin Admin Admin Admin Admin Admin Admin	402705 403605 404405 404405 403305 403305 403405 404105 401405 401405 401905 401905 403105 403005	1,382,452 642,663 59,366 51,798 8,043,883 3,578,104 131,465 485,000 4,194,569 447,052 233,782 1,775,699 1,017,761 218,746 3,693,040 511,445	204,876 102,906 9,874 7,767 507,062 576,759 17,285 - 66,437 660,481 - 65,353 29,188 248,006 146,833 27,383 516,763 - 50,345 15,523	234,416 186,147 3,750 3,900,416 413,536 6,600 3,873,180 10,500 4,303,816 120,370 591,572 82,750 3,359,878 55,000 4,209,570 2,651,215	413,500 413,500	4,619,110 1,700,297 1,821,744 931,716 69,240 63,315 12,473,861 4,568,399 155,350 3,873,180 975,437 9,572,366 632,775 854,542 2,106,455 4,524,472 301,129 8,419,373 3,213,005 141,762
Financial Services - Stabilization & Startup Total Business and Fiscal Management Campus Security Police Department Emergency Management Safety Plan Police Department - Stabilization & Startup Total Campus Security Information Technology Dean of Strategic Initiatives Inform Systems Office Software Support Services Academic Tech & Network Services Chief Innovation Officer Total Information Technology Executive Offices District President Internal Audit Executive Vice President	Admin Admin Admin Admin Admin Admin Admin Admin Admin Admin Admin Admin	402705 403605 404405 404405 403305 403305 403405 401405 401705 401805 401905 403105 400005 400305	1,382,452 642,663 59,366 51,798 8,043,883 3,578,104 131,465 485,000 4,194,569 447,052 233,782 1,775,699 1,017,761 218,746 3,693,040	204,876 102,906 9,874 7,767 507,062 576,759 17,285 - - 66,437 - 660,481 - - 660,481 - - 660,481 - - 660,481 - - 660,481 - - - - 660,481 - - - - - - - - - - - - - - - - - - -	234,416 186,147 3,750 3,900,416 413,536 6,600 3,873,180 10,500 4,303,816 120,370 591,572 82,750 3,359,878 55,000 4,209,570 2,651,215 1,309,200	413,500 413,500	4,619,110 1,700,297 1,821,744 931,716 69,240 4,568,399 155,350 3,873,180 975,437 9,572,366 632,775 854,542 2,106,455 4,524,472 30,1129 8,419,373 3,213,005
Financial Services - Stabilization & Startup Total Business and Fiscal Management Campus Security Police Department Emergency Management Safety Plan Police Department - Stabilization & Startup Total Campus Security Information Technology Dean of Strategie Initiatives Inform Systems Office Software Support Services Academic Tech & Network Services Chief Innovation Officer Total Information Technology Executive Offices District President Internal Audit	Admin Admin Admin Admin Admin Admin Admin Admin Admin Admin Admin	402705 403605 404405 404405 403305 403305 403405 404105 401405 401405 401905 401905 403105 403005	1,382,452 642,663 59,366 51,798 8,043,883 3,578,104 131,465 485,000 4,194,569 447,052 233,782 1,775,699 1,017,761 218,746 3,693,040 511,445	204,876 102,906 9,874 7,767 507,062 576,759 17,285 - 66,437 660,481 - 65,353 29,188 248,006 146,833 27,383 516,763 - 50,345 15,523	234,416 186,147 3,750 3,900,416 413,536 6,600 3,873,180 10,500 4,303,816 120,370 591,572 82,750 3,359,878 55,000 4,209,570 2,651,215	413,500 413,500	4,619,110 1,700,297 1,821,744 931,716 69,240 63,315 12,473,861 4,568,399 155,350 3,873,180 975,437 9,572,366 632,775 854,542 2,106,455 4,524,472 301,129 8,419,373 3,213,005 141,762
Financial Services - Stabilization & Startup Total Business and Fiscal Management Campus Security Police Department Emergency Management Safety Plan Police Department - Stabilization & Startup Total Campus Security Information Technology Dean of Strategic Initiatives Inform Systems Office Software Support Services Academic Tech & Network Services Chief Innovation Officer Total Information Technology Executive Offices District President Internal Audit Executive Vice President Serior Vice President Serior Vice President Serior Vice President Serior Vice Staff	Admin Admin Admin Admin Admin Admin Admin Admin Admin Admin Admin Admin Admin Admin	402705 403605 404405 403305 403305 403305 403305 403405 401405 401705 401805 401905 401905 400305 400305 400305 400305 400305 401305	1,382,452 642,663 59,366 51,798 8,043,883 3,578,104 131,465 485,000 4,194,569 447,052 233,782 1,775,699 1,017,761 218,746 3,693,040 511,445 126,239 321,876 290,782 258,611 397,629	204,876 102,906 9,874 7,767 507,062 576,759 17,285 	234,416 186,147 3,750 3,900,416 413,536 6,600 3,873,180 10,500 4,303,816 120,370 591,572 82,750 3,359,878 55,000 4,209,570 2,651,215 1,309,200 8,231	413,500 413,500	4,619,110 1,700,297 1,821,744 931,716 69,240 4,568,399 155,350 3,873,180 975,437 9,572,366 632,775 854,542 2,106,455 4,524,472 30,129 8,419,373 3,213,005 141,762 1,669,815 333,588 497,568
Financial Services - Stabilization & Startup Total Business and Fiscal Management Campus Security Police Department Emergency Management Safety Plan Police Department - Stabilization & Startup Total Campus Security Information Technology Dean of Strategic Initiatives Inform Systems Office Software Support Services Academic Tech & Network Services Chief Innovation Officer Total Information Technology Executive Offices District President Internal Audit Executive Vice President Senior Vice President Senior Vice President Senior Vice President Senior Vice President Senior Vice President	Admin Admin Admin Admin Admin Admin Admin Admin Admin Admin Admin Admin Admin Admin	402705 403605 404405 404405 403305 403305 403405 404105 401405 401405 401705 401805 401905 401905 403005 400305 400305 400305	1,382,452 642,663 59,366 51,798 8,043,883 3,578,104 131,465 485,000 4,194,569 447,052 233,782 1,775,699 1,017,761 218,746 3,693,040 511,445 126,239 321,876 290,782 2288,611	204,876 102,906 9,874 7,767 507,062 576,759 17,285 - 66,437 660,481 - 65,353 29,188 248,006 146,833 27,383 516,763 - 50,345 15,523 38,739 34,575 33,985	234,416 186,147 3,750 3,900,416 413,536 6,600 3,873,180 10,500 4,303,816 120,370 591,572 82,750 3,359,878 55,000 4,209,570 2,651,215 1,309,200 8,231 204,972	413,500 413,500	4,619,110 1,700,297 1,821,744 931,716 69,240 63,315 12,473,861 4,568,399 155,350 3,873,180 975,437 9,572,366 632,775 8,84,542 2,106,455 4,524,472 301,129 8,419,373 3,213,005 141,762 1,669,815 333,588 497,568 599,649 209,308
Financial Services - Stabilization & Startup Total Business and Fiscal Management Campus Security Police Department Emergency Management Safety Plan Police Department - Stabilization & Startup Total Campus Security Inform Systems Office Software Support Services Academic Tech & Network Services Chief Innovation Officer Total Information Technology Executive Offices District President Information Technology Executive Offices District President Internal Audit Executive Vice President Senior Vice President Senior Vice President VP Student & Enroll Sves Chief of Staff Academic Affairs	Admin Admin Admin Admin Admin Admin Admin Admin Admin Admin Admin Admin Admin Admin	402705 403605 404405 403305 403305 403305 403305 403405 401405 401705 401805 401905 401905 400305 400305 400305 400305 400305 401305	1,382,452 642,663 59,366 51,798 8,043,883 3,578,104 131,465 485,000 4,194,569 447,052 233,782 1,775,699 1,017,761 218,746 3,693,040 511,445 126,239 321,876 290,782 258,611 397,629 188,298	204,876 102,906 9,874 7,767 507,062 576,759 17,285 66,437 660,481 65,353 29,188 248,006 146,833 27,383 516,763 50,345 15,523 38,739 34,575 33,985 52,241 21,010	234,416 186,147 3,750 3,900,416 413,536 6,600 3,873,180 10,500 4,303,816 120,370 591,572 82,750 3,359,878 55,000 4,209,570 2,651,215 1,309,200 8,231 204,972 149,779	413,500 413,500	4,619,110 1,700,297 1,821,744 931,716 69,240 4,568,399 155,350 3,873,180 975,437 9,572,366 632,775 854,542 2,106,455 4,524,472 30,129 8,419,373 3,213,005 141,762 1,669,815 333,588 497,568
Financial Services - Stabilization & Startup Total Business and Fiscal Management Campus Security Police Department Safety Plan Police Department - Stabilization & Startup Total Campus Security Information Technology Dean of Strategic Initiatives Inform Systems Office Software Support Services Academic Tech & Network Services Chief Innovation Officer Total Information Technology Executive Offices District President Internal Audit Executive Vice President Service Services Chief of Staff Academic Affairs Total Executive Offices	Admin Admin Admin Admin Admin Admin Admin Admin Admin Admin Admin Admin Admin Admin Admin Admin Admin Admin Admin	402705 403605 404405 404405 403305 403305 403405 404105 401705 401805 401905 401905 400305 400305 400305 400305 400305 400305 401305 401305 403705	1,382,452 642,663 59,366 51,798 8,043,883 3,578,104 131,465 485,000 4,194,569 447,052 233,782 1,775,699 1,017,761 218,746 3,693,040 511,445 126,239 321,876 290,782 258,611 397,629 188,298 2,094,880	204,876 102,906 9,874 7,767 507,062 576,759 17,285 - - 66,437 660,481 65,353 29,188 248,006 146,833 27,383 516,763 50,345 15,523 38,739 34,575 33,985 52,241 21,010 246,418	234,416 186,147 3,750 3,900,416 413,536 6,600 3,873,180 10,500 4,303,816 120,370 591,572 82,750 82,750 3,359,878 55,000 4,209,570 2,651,215 1,309,200 8,231 204,972 149,779 - 4,323,397	413,500 413,500	4,619,110 1,700,297 1,821,744 931,716 69,240 4,568,399 155,350 3,873,180 975,437 9,572,366 632,775 854,542 2,106,455 4,524,472 301,129 8,419,373 3,213,005 141,762 1,669,815 333,588 497,568 599,649 209,308 6,664,695
Financial Services - Stabilization & Startup Total Business and Fiscal Management Campus Security Police Department Safety Plan Police Department - Stabilization & Startup Total Campus Security Information Technology Dean of Strategic Initiatives Inform Systems Office Software Support Services Academic Tech & Network Services Chief Innovation Officer Total Information Technology Executive Offices District President Internal Audit Executive Viee President Senior Vice President VP Student & Enroll Sves Chief of Staff Total Executive Offices Total Executive Offices Chief of Staff Total Executive Offices Chief of Staff Data Comparison Total Executive Offices Grants Management Public Relations/Development Public Relations	Admin Admin	402705 403605 404405 402805 403305 403305 403405 401405 401405 401405 401405 401405 401405 401405 401405 401405 401005 400005 400005 400005 400005 400005 401305 401305 403705 401005 401005 402005	1,382,452 642,663 59,366 51,798 8,043,883 3,578,104 131,465 485,000 4,194,569 447,052 233,782 1,775,699 1,017,761 218,746 3,693,040 511,445 126,239 321,876 290,782 258,611 397,629 188,298 2,094,880 324,725 1,054,703	204,876 102,906 9,874 7,767 507,062 - 576,759 17,285 - 66,437 - 660,481 - 65,353 29,188 248,006 146,833 27,383 27,383 516,763 - 50,345 15,523 38,739 34,575 33,985 52,241 21,010 - 246,418 - 52,726 - 155,794	234,416 186,147 3,750 3,900,416 413,536 6,600 3,873,180 10,500 4,303,816 120,370 591,572 82,750 3,359,878 55,000 4,209,570 2,651,215 1,309,200 8,231 204,972 149,779 4,323,397 4,581,040 1,196,830	413,500 413,500	4,619,110 1,700,297 1,821,744 931,716 69,240 63,315 12,473,861 4,568,399 155,350 3,873,180 975,437 9,572,366 632,775 8,54,542 2,106,455 4,524,472 2,106,455 1,41,762 3,3213,005 1,41,762 1,669,815 3,33,588 497,558 599,649 209,308 6,664,695 4,958,491 2,407,327
Financial Services - Stabilization & Startup Total Business and Fiscal Management Campus Security Police Department Safety Plan Police Department - Stabilization & Startup Total Campus Security Information Technology Dean of Strategic Initiatives Inform Systems Office Software Support Services Academic Tech & Network Services Chief Innovation Officer Total Information Technology Executive Offices District President Internal Audit Executive Vice President Service of Staff Academic Affairs Total Executive Offices Chief of Staff Academic Affairs Total Executive Offices Chief of Staff Academic Affairs Total Executive Offices Bistrice President Public Relations/Development	Admin Admin Admin Admin Admin Admin Admin Admin Admin Admin Admin Admin Admin Admin Admin Admin Admin Admin Admin Admin	402705 403605 404405 404405 403305 403305 403305 403405 401405 401705 401805 401905 400305 401405 400305 4005 40	1,382,452 642,663 59,366 51,798 8,043,883 3,578,104 131,465 485,000 4,194,569 447,052 233,782 1,775,699 1,017,761 218,746 3,693,040 511,445 126,239 321,876 290,782 258,611 397,629 188,298 2,094,880 324,725	204,876 102,906 9,874 7,767 507,062 576,759 17,285 - - 66,437 - 660,481 - - 660,481 - - 660,481 - - 660,481 - - 660,481 - - 66,353 29,188 248,006 146,833 27,383 - 516,763 - - 50,345 15,523 33,739 34,575 33,985 52,241 21,010 - 246,418 - 52,726	234,416 186,147 3,750 3,900,416 413,536 6,600 3,873,180 10,500 4,303,816 120,370 591,572 82,750 3,359,878 55,000 4,209,570 2,651,215 1,309,200 8,231 204,972 149,779 4,581,040	413,500 413,500	4,619,110 1,700,297 1,821,744 931,716 69,240 4,568,399 155,350 3,873,180 975,437 9,572,366 632,775 854,542 2,106,455 4,524,472 301,129 8,419,373 3,213,005 141,762 1,669,815 333,588 497,568 599,649 209,308 6,664,695 4,958,491

	Campus	Org	Salaries	Benefits	Operating Expenses	Capital	Total
Human Resources Human Resources	Admin	402005	1,495,840	427,267	365,337		2,288,444
Human Resources - Stabilization & Startup	Admin	402005	114,716	18,640	30,000	_	163,356
Total Human Resources			1,610,556	445,907	395,337	-	2,451,800
General College	Admin	402205	-	1,410,329	1,533,965	-	2,944,294
TIF Payments	Admin	402305	-	-	1,496,287	-	1,496,287
Institutional Research	Admin	401605	739,961	100,766	362,436	-	1,203,163
Other General Institutional							
Faculty Council	Admin	400405	-	-	7,000	-	7,000
Staff Development / Excellence	Admin	400605	70,000	-	331,662	-	401,662
Academic Services	Admin	400905	73,737	9,459	9,200	-	92,396
Sacs Accreditation	Admin	401105		-	13,050	-	13,050
Curriculum	Admin	401205	200,959	25,724	15,750	-	242,433
Mail Services	Admin	402605	80,769	15,967	19,474	-	116,210
QEP - SACS Wellness	Admin Admin	403205 405002	77,927 24,960	9,668	72,500 1,300	-	160,095 26,260
Total Other General Institutional	Admin	405002	528,352	60,818	469,936		1,059,106
Tax Appraisal/Collecting/Legal	Admin	402305	-		1,174,005		1,174,005
Government of Institution	Admin	400105	29,754	5,408	30,200	-	65,362
Total Institutional Support			22,710,147	4,217,691	28,174,424	436,000	55,538,262
Operation and Maintenance of Plant			22,710,147	4,217,071	20,174,424	450,000	33,330,202
Plant Operations	M-12:	460000	700 704	337.000	1.014.000		1 001 714
Physical Plant Support Svcs	McKinney Plano	460000 460002	730,736 907,580	237,899 291,620	1,914,089 2,531,056	-	2,882,724 3,730,256
Physical Plant Support Svcs Physical Plant Support Svcs	CYC	460002	243,963	83,918	405,596	-	733,477
Facilities Administration	Admin	460004	478,649	113,527	3,566,330	_	4,158,506
Physical Plant Support Svcs	Frisco	460006	793,945	243,312	2,238,240	-	3,275,497
Physical Plant Support Svcs	CHEC	460007	224,823	81,116	630,637	-	936,576
Physical Plant Support Svcs	Tech	460010	207,081	51,079	195,998	69,000	523,158
Physical Plant Support Svcs	McKinney	460011	165,989	56,741	498,900	-	721,630
Physical Plant Support Svcs	Wylie	460012	183,367	42,108	239,843	69,000	534,318
Total Plant Operations			3,936,133	1,201,320	12,220,689	138,000	17,496,142
Grounds Maintenance	McKinney	460205	339,312	122,090	746,989	-	1,208,391
Total Operations and Maintenance of Plant			4,275,445	1,323,410	12,967,678	138,000	18,704,533
Scholarship Allowances	Admin	402205	-	-	(7,700,000)	-	(7,700,000)
Auxiliary Fund	Admin	310010	1,360,117	334,695	2,502,505	-	4,197,317
Reserve for Supplemental Requests							
Reserve for Supplemental Requests - Unrestricted Fund	Admin	480005	-	-	7,099,972	-	7,099,972
Reserve for Supplemental Requests - Auxiliary Fund Total Reserve for Supplemental Requests	Admin	310010			93,164 7,193,136		93,164 7,193,136
Building Fund	Admin	910010	-		21,081,718	97,047,363	118,129,081
Total Unrestricted Funds			123,290,223	16,001,072	75,435,539	99,524,010	314,250,844
Restricted Funds							
Grants and Contracts	Admin	700000	1,966,152	437,982	30,108,427	562,177	33,074,738
State Allocation - On-behalf Benefits	Admin	445005	-	8,581,602	-	-	8,581,602
Debt Service - General Obligation	Admin	940100	-	-	23,522,732	-	23,522,732
2018 Limited Tax Bond Series	Admin	910101	-	-	-	34,429,100	34,429,100
2020 Limited Tax Bond Series Total Restricted Funds	Admin	910102	1,966,152	9,019,584	<u>5,039,344</u> 58,670,503	82,374,623 117,365,900	87,413,967 187,022,139
			1,900,132	3,013,304	30,070,305	117,505,500	107,022,137
Transfers Transfer out - Unrestricted to Stabilization and Startup Fund	Admin	480005	-	-	30,300,000	-	30,300,000
Transfer out - Unrestricted (SAFAC) to Auxiliary Fund	Admin	480005	-	-	220,000	-	220,000
Transfer out - Unrestricted to Grant Fund - Matching	Admin	480005	-	-	110,244	-	110,244
Transfer out - Unrestricted to Debt Service Fund	Admin	480005	-	-	15,776,066	-	15,776,066
Transfer out - Stabilization and Startup to Debt Service Fund	Admin	480005	-	-	1,600,523	-	1,600,523
Transfer out - 2020 Limited Tax Bond to Building Fund Total Transfers	Admin	480005			115,629,081 163,635,914		115,629,081 163,635,914
Other Adjustments							
Depreciation	Admin	402205	-	-	12,354,681	-	12,354,681
Bond Principal - General Obligation Bonds	Admin	940100	-	-	(10,520,000)	-	(10,520,000)
Capitalized Expenses - Operating			-	-	-	(2,476,647)	(2,476,647
Capitalized Expenses - Supplemental Requests			-	-	-	(1,146,900)	(1,146,900)
Capitalized Expenses - Building Fund			-	-	-	(97,047,363)	(97,047,363)
Capitalized Expenses - 2018 Limited Tax Bond Series			-	-	-	(34,429,100)	(34,429,100
Capitalized Expenses - 2020 Limited Tax Bond Series Total Other Adjustments					1,834,681	(82,374,623) (217,474,633)	(82,374,623) (215,639,952)
Grand Total Expenses			\$ 125,256,375	\$ 25,020,656	\$ 299,576,637	\$ (584,723)	\$ 449,268,945

This page intentionally left blank.

Detail by Leadership Unit

Collin County Community College District Leadership Unit Expense Summary Fiscal Year Ending August 31, 2020

			Cu	rrent	Unrestricted I	Fund			
Leadership Unit	Salaries	Ben	Benefits		Operating		Capital		Total
District President	\$ 4,250,76	8 \$	549,797	\$	3,108,551	\$	-	\$	8,009,116
Executive Vice President	3,768,95	0	513,843		7,801,549		10,000		12,094,342
VP - Student & Enrollment Services	11,208,19	0 1,	482,867		2,493,637		7,500		15,192,194
VP - Institutional Research	739,96	1	100,766		362,436		-		1,203,163
Sr VP - Campus Operations	22,811,77	5	33,468		436,662		-		23,281,905
VP/Provost - McKinney Campus	15,041,61	1 2,	021,727		2,032,192		96,333		19,191,863
VP/Provost - Plano Campus	21,408,67	8 3,	095,706		1,773,584		187,721		26,465,689
VP/Provost - Frisco Campus	15,061,53	8 2,	278,085		1,000,368		101,093		18,441,084
VP/Provost - Tech Campus	1,735,14	6	126,642		933,547		-		2,795,335
Chief of Staff	523,86	8	67,764		149,779		-		741,411
Chief Talent Officer	1,495,84	0	427,267		365,337		-		2,288,444
Chief Innovation Officer	6,722,92	3	933,739		5,622,304		-		13,278,966
VP - Advancement	395,72	4	55,219		82,189		-		533,132
Chief Financial Officer	7,932,71	9 1,	899,750		11,974,103		22,500		21,829,072
Executive Director - Facilities	3,965,76	6 1,	246,190		12,551,311		-		17,763,267
Total	\$ 117,063,45	7 \$ 14,	932,830	\$	50,687,549	\$	425,147	\$	183,108,983

	Stabilization and Startup Fund									
Leadership Unit	Salaries		Benefits		Operating		Capital		Total	
District President	\$	485,000	\$	66,437	\$	10,500	\$	413,500	\$	975,437
Executive Vice President		-		-		115,000		-		115,000
VP - Student & Enrollment Services		834,400		110,368		51,750		-		996,518
VP/Provost - Wylie Campus		1,036,015		143,352		361,270		750,000		2,290,637
VP/Provost - Tech Campus		1,835,487		277,952		657,270		750,000		3,520,709
Chief Talent Officer		114,716		18,640		30,000		-		163,356
Chief Innovation Officer		59,419		5,970		5,250		-		70,639
Chief Financial Officer		111,164		17,641		3,750		-		132,555
Executive Director - Facilities		390,448		93,187		435,841		138,000		1,057,476
Total	\$	4,866,649	\$	733,547	\$	1,670,631	\$	2,051,500	\$	9,322,327

Leadership Unit

Total

VP - Student & Enrollment Services VP/Provost - Plano Campus Chief Financial Officer

cholarship Allowances		Auxiliary Fund								
Total	 Salaries		Benefits		Operating		Total			
\$ -	\$ 229,652	\$	42,286	\$	528,615	\$	800,553			
-	-		-		17,100		17,100			
(7,700,000)	1,130,465		292,409		1,956,790		3,379,664			
\$ (7,700,000)	\$ 1,360,117	\$	334,695	\$	2,502,505	\$	4,197,317			

	Reserve for Supplemental		Building Fund		Restricted Funds		ransfers & djustments	(Grand Total
Leadership Unit		Total	Total		Total		 Total		
District President	\$	266,893	\$	-	\$	-	\$ -	\$	9,251,446
Executive Vice President		675,081		-		-	-		12,884,423
VP - Student & Enrollment Services		312,872		-		-	-		17,302,137
VP - Institutional Research		52,225		-		-	-		1,255,388
Sr VP - Campus Operations		114,000		-		-	-		23,395,905
VP/Provost - McKinney Campus		755,787		-		-	-		19,947,650
VP/Provost - Plano Campus		331,445		-		-	-		26,814,234
VP/Provost - Frisco Campus		421,179		-		-	-		18,862,263
VP/Provost - Wylie Campus		-		-		-	-		2,290,637
VP/Provost - Tech Campus		-		-		-	-		6,316,044
Chief of Staff		201,500		-		-	-		942,911
Chief Talent Officer		409,677		-		-	-		2,861,477
Chief Innovation Officer		2,575,721		-		-	-		15,925,326
VP - Advancement		85,500		-		-	-		618,632
Chief Financial Officer		317,664		-		65,179,072	(52,004,038)		31,133,989
Executive Director - Facilities		673,592		118,129,081		121,843,067	-		259,466,483
Total	\$	7,193,136	\$	118,129,081	\$	187,022,139	\$ (52,004,038)	\$	449,268,945

Collin County Community College District Leadership Unit Expense Detail District President Fiscal Year Ending August 31, 2020

Current Unrestricted Fund

	Organization	Campus	Salaries	H	Benefits	Operating	С	apital	Total
400005	District President	Admin	\$ 511,445	\$	50,345	\$ 2,651,215	\$	-	\$ 3,213,005
400105	Board of Trustees	Admin	29,754		5,408	30,200		-	65,362
400405	Faculty Council	Admin	-		-	7,000		-	7,000
402805	Police Department	Admin	3,578,104		576,759	413,536		-	4,568,399
403305	Emergency Management	Admin	131,465		17,285	6,600		-	155,350
Total Cu	rrent Unrestricted Fund		\$ 4,250,768	\$	649,797	\$ 3,108,551	\$	-	\$ 8,009,116

Stabilization and Startup Fund

Organization	Campus	us Salaries Benefits		Benefits	Operating		Capital		 Total	
404105 Police Department	Admin	\$	485,000	\$	66,437	\$	10,500	\$	413,500	\$ 975,437
Total Stabilization and Startup Fund		\$	485,000	\$	66,437	\$	10,500	\$	413,500	\$ 975,437

	Organization	Campus	S	Salaries	Ben	efits	C	perating	Ca	pital	 Total
400005	District President	Admin	\$	-	\$	-	\$	10,000	\$	-	\$ 10,000
400105	Board of Trustees	Admin		-		-		10,000		-	10,000
402805	Police Department	Admin		20,000		-		112,100		-	132,100
403305	Emergency Management	Admin		-		-		114,793		-	 114,793
Total Res	serve for Supplemental Requests		\$	20,000	\$	-	\$	246,893	\$	-	\$ 266,893

Grand Total	\$ 4,755,768	S	716.234	\$ 3.365.944		413,500	\$ 9.251.446
orana romi	\$ 1,00,00	Ψ		<i>•••••••••••••••••••••••••••••••••••••</i>	Ψ		\$,=01,

Collin County Community College District Leadership Unit Expense Detail Executive Vice President Fiscal Year Ending August 31, 2020

Current Unrestricted Fund

	Organization	Campus	Salaries	I	Benefits	Operating	(Capital	Total
400505	Executive Vice President	Admin	\$ 321,876	\$	38,739	\$ 1,309,200	\$	-	\$ 1,669,815
400805	Senior Vice President	Admin	290,782		34,575	8,231		-	333,588
400905	Academic Services	Admin	73,737		9,459	9,200		-	92,396
401005	Grants Management	Admin	324,725		52,726	4,581,040		-	4,958,491
401105	Sacs Accreditation	Admin	-		-	13,050		-	13,050
401205	Curriculum	Admin	200,959		25,724	15,750		-	242,433
403205	QEP - SACS	Admin	77,927		9,668	72,500		-	160,095
403705	Academic Affairs	Admin	188,298		21,010	-		-	209,308
402905	Public Relations	Admin	1,054,703		155,794	1,196,830		-	2,407,327
420008	Rockwall Higher Ed Center	Rockwall ISD	35,501		498	87,141		10,000	133,140
420009	Collin College Allen Center	Allen ISD	18,943		266	21,410		-	40,619
420705	Dual Credit	Admin	637,835		99,258	56,580		-	793,673
450007	Collin Higher Education Center	Admin	186,378		20,975	12,100		-	219,453
452007	Assoc Provost-Instruction	Admin	225,838		33,984	21,067		-	280,889
470305	Workforce - Skills Grant	CYC	61,948		11,167	6,750		-	79,865
650305	Workforce - Skills Grant	CYC	 69,500		-	390,700		-	 460,200
Total Cu	rrent Unrestricted Fund		\$ 3,768,950	\$	513,843	\$ 7,801,549	\$	10,000	\$ 12,094,342

Stabilization and Startup Fund

Organization	Campus	Sala	aries	Ber	nefits	_ (Operating	Ca	pital	 Total
404905 Public Relations	Admin	\$	-	\$	-	\$	115,000	\$	-	\$ 115,000
Total Reserve for Supplemental Requests		\$	-	\$		\$	115,000	\$	-	\$ 115,000

	Organization	Campus	Salaries	Ben	efits	C	perating	Ca	pital	 Total
400905	Academic Services	Admin	\$ 52,225	\$	-	\$	-	\$	-	\$ 52,225
402905	Public Relations	Admin	7,500		-		337,000		-	344,500
403705	Academic Affairs	Admin	54,856		-		19,500		-	74,356
420008	Rockwall Higher Ed Center	Rockwall ISD	30,000		-		8,000		-	38,000
420705	Dual Credit	Admin	118,000		-		43,000		-	161,000
452007	Assoc Provost-Instruction	Admin	 -		-		5,000		-	 5,000
Total Res	serve for Supplemental Requests		\$ 262,581	\$	-	\$	412,500	\$	-	\$ 675,081

Grand Total	\$ 4.031.531	S	513.843	\$ 8.329.049	\$ 10.000	\$ 12.884.423
	* 1,00-1,00-			4 0,0 = 2, 7 0 1 2	 	*

Collin County Community College District Leadership Unit Expense Detail VP - Student & Enrollment Services Fiscal Year Ending August 31, 2020

Current Unrestricted Fund

	Organization	Campus	Salaries	Benefits	Operating	Capital	Total
401305	VP Student & Enroll Svcs	Admin	\$ 258,611	\$ 33,985	\$ 204,972	\$ -	\$ 497,568
420000	Dean of Student & Enroll Svcs	McKinney	223,350	36,635	61,194	-	321,179
420002	Dean of Student & Enroll Svcs	Plano	165,016	20,850	22,162	-	208,028
420005	Intramurals/Athletics/Fitness	Admin	85,291	14,289	3,225	-	102,805
420006	Dean of Student & Enroll Svcs	Frisco	225,315	29,709	10,140	-	265,164
420100	Associate Dean Student & Enroll Svs	McKinney	93,030	11,619	1,500	-	106,149
420102	Associate Dean Student & Enroll Svs	Plano	138,119	19,307	-	-	157,426
420105	Dean of Students	Admin	542,420	72,999	25,904	-	641,323
420106	Associate Dean Student & Enroll Svs	Frisco	93,030	13,022	5,800	-	111,852
420200	Admissions & Advising	McKinney	410,464	58,567	10,953	-	479,984
420202	Admissions & Advising	Plano	925,166	133,868	31,906	-	1,090,940
420205	Access	Admin	1,153,482	121,723	84,793	-	1,359,998
420206	Admissions & Advising	Frisco	528,225	78,632	16,621	-	623,478
420300	Testing & Assessment	McKinney	172,618	22,605	4,251	-	199,474
420302	Testing & Assessment	Plano	313,887	50,972	36,820	-	401,679
420305	Counseling	Admin	729,677	109,941	26,550	-	866,168
420306	Testing & Assessment	Frisco	173,934	21,462	39,035	7,500	241,931
420402	Assoc Dean 2 Student & Enroll Svs	Plano	88,802	11,274	763	-	100,839
420405	Registration and Records	Admin	1,674,580	244,472	310,317	-	2,229,369
420500	Intramural/Fitness	McKinney	132,221	11,953	1,480	-	145,654
420502	Intramural/Fitness	Plano	58,809	362	18,000	-	77,171
420505	Programs for New Students	Admin	40,000	-	65,379	-	105,379
420506	Intramural/Fitness	Frisco	126,486	9,553	3,872	-	139,911
420600	Student Engagement	McKinney	96,181	13,121	7,160	-	116,462
420602	Student Engagement	Plano	144,309	17,091	14,000	-	175,400
420605	Admissions and Records - CE	CYC	207,325	19,393	6,300	-	233,018
420606	Student Engagement	Frisco	157,485	19,155	10,318	-	186,958
420700	Career Services	McKinney	27,595	247	3,608	-	31,450
420702	Career Services	Plano	84,489	9,836	10,000	-	104,325
420704	Career Services	CYC	126,157	15,288	6,275	-	147,720
420706	Career Services	Frisco	27,850	230	1,450	-	29,530
420805	Financial Aid	Admin	1,683,270	226,470	366,344	-	2,276,084
420905	Call Center	Admin	172,989	23,499	36,000	-	232,488
451302	Business & Community Outreach	Admin	128,007	10,738	36,375	-	175,120
880005	Student Activities	Admin	-	-	667,372	-	667,372
880006	SAFAC-Fine Arts Fund	Admin	-	-	80,000	-	80,000
880007	SAFAC-Career Services	Admin	-	-	33,795	-	33,795
880010	SAFAC-Political Justice League/Mock Trial	Admin	-	-	25,175	-	25,175
880013	SAFAC-Veterans Day	Frisco	-	-	4,350	-	4,350
880014	SAFAC-Veterans Early Registration	Admin	-	-	4,401	-	4,401
880015	SAFAC-Hispanic Heritage Month	Admin	-	-	6,683	-	6,683
880016	SAFAC-Rockin the Ridge	Frisco	-	-	12,300	-	12,300
880017	SAFAC-KIP	Admin	-	-	2,749	-	2,749
880018	SAFAC-Natl Student Employ Wk	Admin	-	-	5,000	-	5,000
880019	SAFAC-Wild West at the Park	McKinney	-	-	5,000	-	5,000
880020	SAFAC-Open Doors Open Minds	Admin	-	-	7,500	-	7,500
880021	SAFAC-Military Ball	Admin	-	-	16,310	-	16,310
880022	SAFAC-Dignity Initiative	Admin	-	-	10,000	-	10,000
880023	SAFAC-African American Hist Month	Admin	-	-	11,000	-	11,000
880024	SAFAC-Gamma Alpha Epsilon	Admin	-	-	35,365	-	35,365
880025	SAFAC-Respiratory Care Club	McKinney	-	-	10,649	-	10,649
880026	SAFAC-TX Ctr for Working Class	Admin	-	-	5,861	-	5,861
880027	SAFAC-Intramurals	Admin	-	-	25,000	-	25,000
880028	SAFAC-Health & Safety Fair	Admin	-	-	3,845	-	3,845
880029	SAFAC-Holocaust Remembrance Day	Frisco	-	-	3,050	-	3,050
880030	SAFAC-Gov't Department	Admin	-	-	20,000	-	20,000
880031	SAFAC-Be Fit	Admin	-	-	7,473	-	7,473
880033	SAFAC-Veterans Day	McKinney	-	-	4,750	-	4,750
880034	SAFAC-Veterans Day	Plano	-	-	2,542	-	2,542
	rrent Unrestricted Fund	- 10000	\$ 11,208,190	\$ 1,482,867	\$ 2,493,637	\$ 7,500	\$ 15,192,194
				. , . ,	. , ,	. ,	

Stabilization and Startup Fund

Organization	Campus	5	Salaries	E	Benefits	OF	erating	Ca	pital	Total
420010 Dean of Students & Enroll Svcs	Tech	\$	79,002	\$	12,321	\$	6,000	\$	-	\$ 97,323

Collin County Community College District Leadership Unit Expense Detail VP - Student & Enrollment Services Fiscal Year Ending August 31, 2020

Stabilization and Startup Fund

	Organization	Campus	Salaries	Benefits	Operating	Capital	Total
420012	Dean of Students & Enroll Svcs	Wylie	85,456	12,934	10,000	-	108,390
420210	Admissions & Advising	Tech	17,373	3,151	1,500	-	22,024
420212	Admissions & Advising	Wylie	22,786	331	-	-	23,117
420310	Testing & Assessment	Tech	17,064	1,377	750	-	19,191
420312	Testing & Assessment	Wylie	34,127	3,528	1,500	-	39,155
420512	Intramural/Fitness	Wylie	9,247	816	500	-	10,563
420612	Student Life	Wylie	35,124	4,109	1,500	-	40,733
420710	Career Services	Tech	104,450	16,240	6,000	-	126,690
420712	Career Services	Wylie	139,267	21,654	8,000	-	168,921
421005	Financial Aid	Admin	103,386	12,622	5,750	-	121,758
421105	Registration and Records	Admin	79,873	8,713	5,250	-	93,836
421205	Dean of Students	Admin	36,337	4,761	2,000	-	43,098
421305	Access	Admin	43,166	3,809	1,500	-	48,475
421405	Counseling	Admin	27,742	4,002	1,500	-	33,244
Total Sta	bilization and Startup Fund		\$ 834,400	\$ 110,368	\$ 51,750	<u>s -</u>	\$ 996,518

Auxiliary Fund

Organization	Campus	5	Salaries	E	Benefits	C	perating	С	apital	Total
840005 Athletics	Admin	\$	65,205	\$	18,658	\$	63,530	\$	-	\$ 147,393
840010 Basketball - Men	Plano		59,020		9,261		164,400		-	232,681
840011 Basketball - Women	Plano		46,643		7,425		164,838		-	218,906
840020 Tennis	Plano		58,784		6,942		135,847		-	201,573
Total Auxiliary Fund		\$	229,652	\$	42,286	\$	528,615	\$	-	\$ 800,553

Reserve for Supplemental Requests

	Organization	Campus	 Salaries	Ben	efits	Oper	ating	Ca	pital	Total
401305 VP Stud	ent & Enroll Svcs	Admin	\$ 130,000	\$	-	\$	-	\$	-	\$ 130,000
420200 Admissi	ons & Advising	McKinney	52,000		-		-		-	52,000
420205 Access		Admin	45,572		-		-		-	45,572
420206 Admissi	ons & Advising	Frisco	28,000		-		-		-	28,000
420600 Student	Engagement	McKinney	16,000		-		-		-	16,000
420905 Call Cen	ter	Admin	 41,300		-		-		-	 41,300
Total Reserve for S	Supplemental Requests		\$ 312,872	\$	-	\$	-	\$	-	\$ 312,872

Grand T	otal
---------	------

<u>\$ 12,585,114</u> <u>\$ 1,635,521</u> <u>\$ 3,074,002</u> <u>\$ 7,500</u> <u>\$ 17,302,137</u>

Collin County Community College District Leadership Unit Expense Detail VP - Institutional Research Fiscal Year Ending August 31, 2020

Current Unrestricted Fund

Organization	Campus	Salaries	Benefits	_ (Operating	 Capital	Total
401605 Institutional Research Office	Admin	\$ 739,961	\$ 100,766	\$	362,436	\$ -	\$ 1,203,163
Total Current Unrestricted Fund		\$ 739,961	\$ 100,766	\$	362,436	\$ -	\$ 1,203,163

Organization	Campus	5	Salaries	Ber	nefits	Oper	ating	Ca	pital	Total
401605 Institutional Research Office	Admin	\$	52,225	\$	-	\$	-	\$	-	\$ 52,225
Total Reserve for Supplemental Requests		\$	52,225	\$	-	\$	-	\$	-	\$ 52,225

Grand Total	\$ 792,186	\$ 100,766	\$ 362,436	\$ -	\$ 1,255,388	=

Collin County Community College District Leadership Unit Expense Detail Sr VP - Campus Operations Fiscal Year Ending August 31, 2020

Current Unrestricted Fund

	Organization	Campus	5	Salaries	E	enefits	0	Operating	Са	pital		Total
400605	Staff Development / Excellence	Admin	\$	70,000	\$	-	\$	331,662	\$	-	\$	401,662
452105	SVP Campus Operations	Admin		347,527		33,468		105,000		-		485,995
452105	SVP Campus Operations - PT Faculty Salaries	Admin	2	2,394,248		-		-		-	2	22,394,248
Total Cu	rrent Unrestricted Fund		\$ 2	2,811,775	\$	33,468	\$	436,662	\$	-	\$ 2	23,281,905

Organization	Campus	Salaries	В	enefits	C	Operating	Са	pital		Total
400605 Staff Development / Excellence	Admin	\$ 114,000	\$	-	\$	-	\$	-	\$	114,000
Total Reserve for Supplemental Requests		\$ 114,000	\$	-	\$	-	\$	-	\$	114,000
Grand Total		\$ 22,925,775	\$	33,468	\$	436,662	\$	-	\$ 2	23,395,905

Collin County Community College District Leadership Unit Expense Detail VP/Provost - McKinney Campus Fiscal Year Ending August 31, 2020

Current Unrestricted Fund

	Organization	Campus	Salaries	Benefits	Operating		Capital	Total
450000	Office - Provost	McKinney	\$ 309,656	\$ 41,4	98 \$ 76,227	\$	-	\$ 427,381
450100	Instructional Office	McKinney	97,267	14,7	97 2,697		-	114,761
450200	Honors & CSCE	McKinney	7,500		- 11,015		-	18,515
450300	Academic Affairs Dean	McKinney	243,278	31,2	31 25,021		-	299,530
450400	Associate Dean	McKinney	103,343	13,8	69 3,350		-	120,562
450500	Associate Dean	McKinney	107,967	13,8			-	125,176
450600	Workforce Dean	McKinney	285,572	52,7			-	361,830
450700	Associate Dean	McKinney	96,446	11,9			-	111,696
451500	Library	McKinney	595,943	70,7			96,333	918,387
451700	Dean - Nursing	McKinney	327,884	49,1				389,735
451800	RN Nursing Admin - McKinney	McKinney	96,446	15,3			-	115,719
451900	RN-to-BSN Nursing - McKinney	McKinney	102,475	13,3			-	115,884
451900	HSA - Director	Plano ISD	82,608				-	
				14,2 12,6				104,746
470205	CE-Healthcare Administrative	McKinney	88,530		· · · ·		-	105,583
600300	Kinesiology	McKinney	194,465	30,2			-	229,166
600600	Foreign Languages	McKinney	-		- 50		-	50
600700	Nutrition	McKinney	-		- 50		-	50
600800	English	McKinney	723,539	114,6			-	839,240
600900	Speech	McKinney	121,927	24,3	75 275		-	146,577
601000	Writing Center	McKinney	249,282	19,1	02 5,280		-	273,664
601100	Biology	McKinney	873,274	124,3	35 63,891		-	1,061,500
601200	Mathematics	McKinney	583,861	101,9	47 675		-	686,483
601300	Math Lab	McKinney	143,129	1,9	13 1,680		-	146,722
601400	Humanities	McKinney	126,055	17,2			-	143,705
601500	Integrated Reading/Writing	McKinney	53,984	8,0			-	62,129
601600	Developmental - Math	McKinney	255,365	38,4				294,419
601800	Philosophy	McKinney	73,415	12,1				85,694
601900	Chemistry	McKinney	301,110	46,1				373,405
602000	Geology	McKinney	97,876	16,0			_	121,754
602100	Physics	McKinney	111,251	10,0			-	131,277
		McKinney					-	
602200	Psychology	-	248,476	44,6				293,739
602500	Economics	McKinney	141,563	25,9			-	167,775
602700	History	McKinney	323,715	46,8			-	371,285
602800	Political Science	McKinney	278,103	43,1			-	321,686
602900	Sociology	McKinney	84,167	13,3			-	97,673
603000	Visual and Performing Arts	McKinney	-		- 118		-	118
603300	Art	McKinney	131,925	22,1	80 1,250		-	155,355
603400	Music	McKinney	82,355	14,5	62 500		-	97,417
604300	Accounting	McKinney	63,732	8,8	36 50		-	72,618
605300	Fire Protection Tech	McKinney	702,791	63,0	32 188,738		-	954,561
605400	Nursing	McKinney	2,049,322	259,3	37 290,862		-	2,599,521
605401	Nursing-HSA	Plano ISD	46,911	9,5			-	71,174
605500	Simulation Lab	McKinney	393,407	29,3			-	606,317
605600	Respiratory Therapy	McKinney	414,986	47,6			-	515,054
605601	Respiratory Therapy-HSA	Plano ISD	21,420	4,7				26,174
605700	Polysomnography	McKinney	151,578	20,0			_	198,204
605800	Diagnostic Medical Sonography	McKinney	204,652	20,0			-	259,505
606200	Dental Hygiene	McKinney	398,876	48,9			-	513,490
	Emergency Medical Tech						-	
606300		McKinney	677,341	69,4			-	857,304
606301	Emergency Medical Tech-HSA	Plano ISD	4,066		14 10,318		-	14,998
606400	Health Professions	McKinney	349,090	52,2			-	429,933
606800	Health Information Management	McKinney	190,257	30,4			-	235,607
606801	Health Information Management - HSA	Plano ISD	86,119	15,4			-	101,571
607400	Environmental Tech	McKinney	60,602	8,9			-	73,653
607900	Surgical	McKinney	276,686	38,1	05 41,299		-	356,090
609200	RN-to-BSN Nursing	McKinney	60,000	10,7	- 05		-	70,705
650205	CE Law Enforcement	McKinney	708,108	79,7	92 155,891		-	943,791
650405	CE - Emergency Med Services	McKinney	-		- 180		-	180
650505	CE - Healthcare	McKinney	183,797	28,6			-	528,366
650605	CE-Veterinary Assistant	McKinney	58,637	8,4			-	75,754
650705	CE - Fire Protection	McKinney	133,667	10,7			-	172,331
650805	CE-Dental Assisting	McKinney	61,814	9,0			-	84,574
	rrent Unrestricted Fund		\$ 15,041,611	\$ 2,021,7		\$	96,333	\$ 19,191,863
i otai Cu	richt om tstricttu runu		· 10,041,011	<i>• •</i> ,•••1,7		-	,,,,,,,,,,,,,,,,,,,,,,,,,,,,,,,,,,,,,,,	÷ 17,171,005

Collin County Community College District Leadership Unit Expense Detail VP/Provost - McKinney Campus Fiscal Year Ending August 31, 2020

	Organization	Campus	:	Salaries	Ber	nefits	0	perating	Capital	Total
451700	Dean - Nursing	McKinney	\$	61,272	\$	-	\$	-	\$ -	\$ 61,272
451900	RN-to-BSN Nursing - McKinney	McKinney		-		-		3,875	-	3,875
601100	Biology	McKinney		2,134		-		12,681	-	14,815
605300	Fire Protection Tech	McKinney		-		-		242,840	-	242,840
605500	Simulation Lab	McKinney		48,000		-		-	31,400	79,400
605800	Diagnostic Medical Sonography	McKinney		13,440		-		-	91,047	104,487
606200	Dental Hygiene	McKinney		-		-		11,294	14,853	26,147
606300	Emergency Medical Tech	McKinney		-		-		-	79,963	79,963
606400	Health Professions	McKinney		14,000		-		-	-	14,000
607900	Surgical	McKinney		-		-		-	22,400	22,400
609200	RN-to-BSN Nursing	McKinney		16,150		-		9,000	-	25,150
650205	CE Law Enforcement	McKinney		-		-		24,464	8,000	32,464
650605	CE-Veterinary Assistant	McKinney		-		-		8,974	-	8,974
650705	CE - Fire Protection	McKinney		40,000		-		-	-	40,000
Total Res	serve for Supplemental Requests		\$	194,996	\$	-	\$	313,128	\$ 247,663	\$ 755,787

Grand Total	\$ 15,236,607	\$ 2,021,727	\$ 2,345,320	\$ 343,996	\$ 19,947,650

Collin County Community College District Leadership Unit Expense Detail VP/Provost - Plano Campus Fiscal Year Ending August 31, 2020

Current Unrestricted Fund

	Organization	Campus	Salaries	Benefits	Operating	Capital	Total
450002	Office - Provost	Plano	\$ 322,820	\$ 37,779	\$ 149,532	\$ -	\$ 510,131
450102	Instructional Office	Plano	122,571	17,714	12,130	-	152,415
450202	Honors & CSCE	Plano	18,500	-	28,000	-	46,500
450302	Academic Affairs Dean	Plano	520,824	75,108	91,773	-	687,705
450402	Associate Dean	Plano	100,304	8,227	3,300	-	111,831
450502	Associate Dean	Plano	103,343	12,466	3,300	-	119,109
450602	Workforce Dean	Plano	231,345	34,094	44,886	-	310,325
450702	Associate Dean	Plano	103,304	13,620	5,500	-	122,424
450802	Associate Dean	Plano	106,986	15,171	5,500	-	127,657
450902	Associate Dean	Plano	103,814	12,505	5,500	-	121,819
451002	Academic Affairs Dean	Plano	221,042	30,970	68,765	-	320,777
451102	Associate Dean	Plano	107,968	14,249	3,600	-	125,817
451202	Associate Dean	Plano	100,304	15,715	3,600	-	119,619
451502	Library	Plano	922,810	114,212	333,849	155,000	1,525,871
451505	Library Technical Services	Plano	253,340	39,414	110,151	-	402,905
451602	Associate Dean	Plano	100,304	14,925	3,600	-	118,829
405002	Wellness	Admin	24,960	-	1,300	-	26,260
600002	Communications	Plano	84,771	10,943	1,900	-	97,614
600200	Education	McKinney	38,122	5,875	200	-	44,197
600202	Education	Plano	217,008	30,793	5,830	-	253,631
600206	Education	Frisco	14,445	1,984	675	-	17,104
600302	Kinesiology	Plano	302,832	49,217	28,500	-	380,549
600602	Foreign Languages	Plano	374,030	59,035	2,700	-	435,765
600702	Nutrition	Plano	95,621	14,114	1,500	-	111,235
600802	English	Plano	2,074,424	326,035	21,800	-	2,422,259
600809	English	Allen ISD	199,578	32,750	500	-	232,828
600902	Speech	Plano	371,497	54,186	3,220	-	428,903
601002	Writing Center	Plano	388,785	16,557	36,915	-	442,257
601102	Biology	Plano	1,474,744	211,631	149,150	-	1,835,525
601202	Mathematics	Plano	1,655,607	262,746	17,700	-	1,936,053
601302	Math Lab	Plano	540,674	32,045	1,300	-	574,019
601402	Humanities	Plano	303,913	43,295	1,900	-	349,108
601409	Humanities	Allen ISD	-	-	50	-	50
601502	Integrated Reading/Writing	Plano	259,655	43,434	2,200	-	305,289
601602	Developmental - Math	Plano	440,852	77,931	3,500	-	522,283
601702	Developmental - ESL	Plano	207,023	35,546	5,700	-	248,269
601802	Philosophy	Plano	179,449	26,286	1,750	-	207,485
601902	Chemistry	Plano	383,701	56,349	49,725	-	489,775
602002	Geology	Plano	195,732	28,790	12,500	-	237,022
602102	Physics	Plano	322,274	50,454	22,500	-	395,228
602202	Psychology	Plano	411,354	61,468	5,600	-	478,422
602402	Anthropology	Plano	77,780	13,191	3,000	-	93,971
602502	Economics	Plano	467,387	73,609	2,240	-	543,236
602508	Economics	Rockwall ISD	57,094	11,417	_,	-	68,511
602702	History	Plano	960,785	151,250	9,506	-	1,121,541
602709	History	Allen ISD	37,839	6,756	-	-	44,595
602802	Political Science	Plano	776,322	124,888	10,416	-	911,626
602808	Political Science	Rockwall ISD			85	-	85
602809	Political Science	Allen ISD	13,139	1,837	275	-	15,251
602902	Sociology	Plano	266,599	40,812	2,300	-	309,711
603002	Visual and Performing Arts	Plano	186,852	25,742	29,073	-	241,667
603102	Theater	Plano	565,466	81,491	105,453	-	752,410
603102	Theater	Frisco	505,400	-	250	_	250
603202	Photography	Plano	313,846	48,212	27,296	_	389,354
603202 603302	Art	Plano	751,842	101,137	78,394	19,371	950,744
603402	Music	Plano	548,428	77,416	41,217	19,571	667,061
603402 603502	Audio Engineering	Plano	276,938	42,358	13,990	4,500	337,786
603502 603506	Audio Engineering	Frisco	33,497	42,538 5,573	8,520	4,000	51,590
603602	American Sign Language	Plano	117,174	13,223	8,320 1,050	4,000	131,447
603702	Child Development-Lab	Plano	410,763	66,316	67,738	4,850	549,667
603702 603800		McKinney	410,703	00,510		4,650	549,667 760
603800	Child Development	Plano	251 640	25 104	760 14 734	-	
	Child Development		251,648	35,184	14,734	-	301,566
603806	Child Development	Frisco	72,172	12,005	1,767	-	85,944 104,397
604202	Duainaga Administration	D1					
604202	Business Administration	Plano	91,965	11,532	900	-	
604302	Accounting	Plano	247,020	36,002	2,900	-	285,922
						-	

Collin County Community College District Leadership Unit Expense Detail VP/Provost - Plano Campus Fiscal Year Ending August 31, 2020

Current Unrestricted Fund

	Organization	Campus	Salaries	Benefits	Operating	Capital	Total
605102	Communication Design	Plano	500,524	75,143	26,710	-	602,377
605106	Communication Design	Frisco	-	-	100	-	100
606902	Interpreter Education Program	Plano	81,438	8,953	1,600	-	91,991
607102	Biotechnology	Plano	110,977	12,374	60,549	-	183,900
607402	Environmental Tech	Plano	187,051	31,609	11,160		229,820
Total Cu	rrent Unrestricted Fund		\$ 21,408,678	\$ 3,095,706	\$ 1,773,584	\$ 187,721	\$ 26,465,689

Auxiliary Fund

Organization	Campus	Sala	aries	Ber	nefits	0	perating	Ca	pital	 Total
890003 Fine Arts Performers & Scholarships	Plano	\$	-	\$	-	\$	17,100	\$	-	\$ 17,100
Total Auxiliary Fund		\$	-	\$	-	\$	17,100	\$	-	\$ 17,100

Organization	Campus	 Salaries	Ben	efits	0	perating	(Capital		Total
450002 Office - Provost	Plano	\$ 119,657	\$	-	\$	-	\$	-	\$	119,657
450602 Workforce Dean	Plano	75,000		-		-		-		75,000
451502 Library	Plano	63,000		-		45,088		-		108,088
601102 Biology	Plano	-		-		-		13,500		13,500
605102 Communication Design	Plano	3,500		-		11,700		-	_	15,200
Total Reserve for Supplemental Requests		\$ 261,157	\$	-	\$	56,788	\$	13,500	\$	331,445

Grand Total	\$ 21,669,835	\$ 3,095,706	\$ 1,847,472	\$ 201,221	\$ 26,814,234	

Collin County Community College District Leadership Unit Expense Detail VP/Provost - Frisco Campus Fiscal Year Ending August 31, 2020

Current Unrestricted Fund

	Organization	Campus	Salaries	Benefits	Operating	Capital	Total
450006	Office - Provost	Frisco	\$ 279,826	\$ 40,722	\$ 113,963	\$ -	\$ 434,511
450106	Instructional Office	Frisco	150,668	26,718	17,612	-	194,998
450206	Honors & CSCE	Frisco	58,681	6,144	14,800	-	79,625
450306	Academic Affairs Dean	Frisco	266,048	43,425	23,900	-	333,373
450406	Associate Dean	Frisco	107,968	10,259	3,800	-	122,027
450506	Associate Dean	Frisco	103,814	13,908	3,800	-	121,522
450606	Workforce Dean	Frisco	381,287	59,364	34,954	-	475,605
450706	Associate Dean	Frisco	107,968	15,652	3,800	-	127,420
450806	Associate Dean	Frisco	98,624	12,844	5,000	-	116,468
450906	Associate Dean	Frisco	111,304	13,189	4,850	-	129,343
451006	Associate Dean	Frisco	100,304	13,620	3,800	-	117,724
451506	Library	Frisco	700,473	105,278	220,465	101,093	1,127,309
451805	Weekend College	Plano	235,436	26,017	9,200	-	270,653
600102	Computer Science	Plano	188,559	22,803	1,950	-	213,312
600103	Computer Science	Online	221,948	35,957	-	-	257,905
600106	Computer Science	Frisco	65,565	10,042	1,850	-	77,457
600306	Kinesiology	Frisco	77,251	13,426	4,250	-	94,927
600402	Engineering	Plano	77,595	11,095	500	-	89,190
600403	Engineering	Online	18,354	3,380	-	-	21,734
600406	Engineering	Frisco	68,582	10,121	12,900	-	91,603
600506	Computer Maintenance	Frisco	42,774	6,577	-	-	49,351
600606	Foreign Languages	Frisco	73,415	10,966	300	-	84,681
600706	Nutrition	Frisco	74,098	10,067	300	-	84,465
600806	English	Frisco	1,219,790	195,247	8,300	-	1,423,337
600906	Speech	Frisco	214,810	30,460	350	-	245,620
601006	Writing Center	Frisco	169,872	10,886	4,425	-	185,183
601106	Biology	Frisco	1,170,568	181,526	91,100	-	1,443,194
601206	Mathematics	Frisco	942,443	154,260	4,000	-	1,100,703
601306	Math Lab	Frisco	254,049	20,226	3,350	-	277,625
601406	Humanities	Frisco	164,288	25,470	925	-	190,683
601506	Integrated Reading/Writing	Frisco	137,385	19,800	950	-	158,135
601606	Developmental - Math	Frisco	323,474	53,314	2,900	-	379,688
601806	Philosophy	Frisco	77,098	13,126	250	-	90,474
601906	Chemistry	Frisco	322,764	49,701	27,565	-	400,030
602006	Geology	Frisco	174,058	23,075	5,500	-	202,633
602106	Physics	Frisco	224,852	34,110	17,490	-	276,452
602206	Psychology	Frisco	255,630	43,725	1,675	-	301,030
602300	Criminal Justice	McKinney	44,391	3,518	1,325	-	49,234
602302	Criminal Justice	Plano	43,424	6,347	900	-	50,671
602303	Criminal Justice	Online	75,441	7,267	-	-	82,708
602306	Criminal Justice	Frisco	53,828	5,248	1,350	-	60,426
602406	Anthropology	Frisco	-	-	50	-	50
602506	Economics	Frisco	382,087	65,266	1,300	-	448,653
602606	Geography	Frisco	-	-	150	-	150
602706	History	Frisco	614,380	96,264	2,000	-	712,644
602806	Political Science	Frisco	554,581	86,409	53,379	-	694,369
602906	Sociology	Frisco	158,833	27,263	350	-	186,446
603006	Visual and Performing Arts	Frisco	70,084	12,909	4,125	-	87,118
603206	Photography	Frisco	2,000	-	5,924	-	7,924
603306	Art	Frisco	186,026	28,372	14,966	-	229,364
603406	Music	Frisco	119,910	17,771	2,400	-	140,081
603903	Real Estate	Online	67,405	11,910	-	-	79,315
603906	Real Estate	Frisco	51,437	7,941	1,900	-	61,278
604003	Culinary Arts	Online	21,222	4,495	-	-	25,717
604006	Culinary Arts	Frisco	308,458	50,099	124,500	-	483,057
604103	Hospitality	Online	22,324	4,594	,	-	26,918
604106	Hospitality	Frisco	30,824	4,594	3,200	-	38,618
604206	Business Administration	Frisco	73,074	12,337	200	-	85,611
604306	Accounting	Frisco	66,749	9,136	500	-	76,385
604502	Marketing	Plano	72,438	9,225	2,650	-	84,313
604502 604503	Marketing	Online	33,955	4,545	2,000	_	38,500
604506	Marketing	Frisco	11,518	1,097	100	_	12,715
604602	Office Systems Tech	Plano	12,439	1,820	400	-	14,659
	-	Online	161,144	23,610	500	-	185,254
604602					500	-	105,254
604603 604702	Office Systems Tech				125		45 100
604702	Legal Assistant	Plano	38,706	5,991	425	-	45,122
	-				425	-	45,122 76,560 56,791

Collin County Community College District Leadership Unit Expense Detail VP/Provost - Frisco Campus Fiscal Year Ending August 31, 2020

Current Unrestricted Fund

	Organization	Campus	Salaries	Benefits	Operating	Capital	Total
604802 E	Business	Plano	31,466	4,588	-	-	36,054
604803 E	Business	Online	75,733	13,001	-	-	88,734
604806 E	Business	Frisco	93,377	14,157	700	-	108,234
604902 Co	omputer Network Tech	Plano	38,733	6,126	-	-	44,859
604903 Co	omputer Network Tech	Online	52,697	8,727	-	-	61,424
604906 Co	omputer Network Tech	Frisco	281,317	48,062	30,145	-	359,524
605002 In	formation Tech Cisco	Plano	49,879	6,707	700	-	57,286
605003 In	formation Tech Cisco	Online	43,379	6,707	-	-	50,086
605006 In	fo Tech Cisco CCNA	Frisco	207,543	28,468	3,000	-	239,011
607202 El	lectronics Tech	Plano	-	-	800	-	800
607306 Co	onvergence Tech	Frisco	63,598	8,926	1,550	-	74,074
607406 Er	nvironmental Tech	Frisco	199,591	31,590	4,000	-	235,181
607502 Co	omputer Information System	Plano	29,175	2,745	300	-	32,220
607503 Co	omputer Information System	Online	154,261	23,596	-	-	177,857
607506 Co	omputer Information System	Frisco	130,023	20,682	4,050	-	154,755
607600 M	anagement Development	McKinney	95,174	13,717	650	-	109,541
607602 M	anagement Development	Plano	88,815	15,741	800	-	105,356
607603 M	anagement Development	Online	118,031	19,595	-	-	137,626
607606 M	anagement Development	Frisco	29,639	4,976	1,675	-	36,290
607702 CA	AD	Plano	2,500	-	-	-	2,500
607706 CA	AD	Frisco	95,062	14,925	23,900	-	133,887
607806 In	terior / Comm Design	Frisco	74,014	12,156	1,800	-	87,970
608003 Su	apply Chain Mgmt	Online	13,996	2,547	-	-	16,543
608006 Su	apply Chain Mgmt	Frisco	27,991	5,095	2,900	-	35,986
608106 H	VAC	Frisco	140,305	19,969	26,530	-	186,804
608206 Co	onstruction Management	Frisco	76,453	10,988	19,600	-	107,041
608406 W	Velding	Frisco	67,388	10,631	-	-	78,019
609706 Cy	ybersecurity	Frisco	6,600	-	1,600	-	8,200
609806 Cy	ybersecurity - BAT	Frisco	60,000	10,705	-	-	70,705
609902 In	surance Management	Plano	62,895	10,981	-	-	73,876
Total Curren	nt Unrestricted Fund		\$ 15,061,538	\$ 2,278,085	\$ 1,000,368	\$ 101,093	\$ 18,441,084

	Organization	Campus	 Salaries	Bei	nefits	C	perating	 Capital	 Total
402205	General College	Admin	\$ -	\$	-	\$	10,000	\$ -	\$ 10,000
450606	Workforce Dean	Frisco	66,075		-		-	-	66,075
600102	Computer Science	Plano	-		-		41,280	-	41,280
600106	Computer Science	Frisco	-		-		-	32,000	32,000
600406	Engineering	Frisco	-		-		6,000	-	6,000
601106	Biology	Frisco	-		-		-	17,145	17,145
603306	Art	Frisco	16,000		-		-	-	16,000
604006	Culinary Arts	Frisco	-		-		5,095	-	5,095
604906	Computer Network Tech	Frisco	-		-		13,794	-	13,794
608206	Construction Management	Frisco	-		-		32,250	-	32,250
609706	Cybersecurity	Frisco	7,000		-		144,690	-	151,690
609806	Cybersecurity - BAT	Frisco	16,000		-		-	-	16,000
609902	Insurance Management	Plano	-		-		4,700	-	4,700
610006	Sports & Recreation	Frisco	-		-		7,700	-	7,700
610106	Geospatial Information Systems	Frisco	 -		-		1,450	 -	 1,450
Total Res	serve for Supplemental Requests		\$ 105,075	\$	-	\$	266,959	\$ 49,145	\$ 421,179

Grand Total	\$ 15,166,613	\$ 2,278,085	\$ 1.267.327	\$ 150.238	\$ 18,862,263
Granu Totai	\$ 15,100,015	\$ 2,270,003	\$ 1,207,327	\$ 130,230	3 10,002,203

Collin County Community College District Leadership Unit Expense Detail VP/Provost - Wylie Campus Fiscal Year Ending August 31, 2020

Stabilization and Startup Fund

	Organization	Campus	Salaries	I	Benefits	C	perating	Capital	Total
450012	Office - Provost	Wylie	\$ 279,282	\$	34,641	\$	298,020	\$ 750,000	\$ 1,361,943
450112	Instructional Office	Wylie	10,970		1,013		1,000	-	12,983
450312	Academic Affairs/Workforce Dean	Wylie	189,908		30,280		21,000	-	241,188
450412	Associate Dean	Wylie	93,184		13,860		6,000	-	113,044
451512	Library	Wylie	116,107		12,566		11,000	-	139,673
452212	Vet Tech Admin	Wylie	74,830		11,338		6,000	-	92,168
452312	Agriculture Admin	Wylie	83,504		12,940		6,000	-	102,444
452400	LVN Admin	Wylie	74,830		12,116		6,000	-	92,946
601012	Writing Ctr (Ctr Acad Assistance)	Wylie	13,871		1,614		750	-	16,235
601112	Biology	Wylie	59,661		8,395		3,500	-	71,556
601912	Chemistry	Wylie	8,704		886		500	-	10,090
602012	Geology	Wylie	5,264		558		500	-	6,322
602112	Physics	Wylie	2,567		37		-	-	2,604
610212	Agriculture	Wylie	23,333		3,108		1,000	-	27,441
Total Sta	bilization and Startup Fund		\$ 1,036,015	\$	143,352	\$	361,270	\$ 750,000	\$ 2,290,637

Collin County Community College District Leadership Unit Expense Detail VP/Provost - Technical Campus Fiscal Year Ending August 31, 2020

Current Unrestricted Fund

	Organization	Campus	:	Salaries	I	Benefits	0	perating	0	apital	Total
440105	CE-Srs Active in Learning (SAIL)	CYC	\$	47,120	\$	-	\$	9,240	\$	-	\$ 56,360
470005	Corporate College Admin	CYC		219,612		36,640		1,350		-	257,602
470105	Workforce & Economic Devt	CYC		452,604		65,724		21,527		-	539,855
470405	Continuing Education Admin	CYC		236,478		24,278		244,397		-	505,153
650105	Corporate College	CYC		5,700		-		179,300		-	185,000
650905	CE-Community & Prof Dev	CYC		384,316		-		23,408		-	407,724
651005	CE-Training Partners	CYC		10,000		-		443,825		-	453,825
651105	CE-Computers & Workforce	CYC		379,316		-		10,500		-	389,816
Total Cu	rrent Unrestricted Fund		\$	1,735,146	\$	126,642	\$	933,547	\$	-	\$ 2,795,335

Stabilization and Startup Fund

Grand Total

	Organization	Campus	Salaries	Benefits	Operating	Capital	Total
450010	Office - Provost	Tech	\$ 227,060	\$ 29,144	\$ 545,270	\$ 750,000	\$ 1,551,474
450310	Academic Affairs Dean	Tech	163,548	27,860	18,750	-	210,158
450610	Workforce Dean	Tech	188,173	30,982	20,750	-	239,905
450810	HVAC/Welding Admin	Tech	74,829	12,116	6,000	-	92,945
450910	Construction Admin	Tech	86,427	15,701	6,000	-	108,128
451010	Auto & Collision Repair Admin	Tech	83,504	12,940	6,000	-	102,444
451510	Library	Tech	61,672	7,043	2,750	-	71,465
452500	Pharmacy Tech Admin	Tech	74,829	12,116	6,000	-	92,945
452600	Physical Therapy Assistant Admin	Tech	74,829	12,116	6,000	-	92,945
601010	Writing Ctr (Ctr Acad Assistance)	Tech	13,871	1,614	750	-	16,235
601110	Biology	Tech	13,871	1,794	750	-	16,415
606410	Health Professions	Tech	42,380	5,333	2,250	-	49,963
608110	HVAC	Tech	19,478	2,545	1,500	-	23,523
608410	Welding	Tech	19,478	2,545	1,500	-	23,523
608510	Bio-Medical Repair	Tech	67,388	10,631	3,000	-	81,019
608610	Electrical	Tech	67,388	10,631	3,000	-	81,019
608710	Plumbing	Tech	67,388	10,631	3,000	-	81,019
608810	Building Ops Mgmt	Tech	67,388	10,631	3,000	-	81,019
608910	Carpentry/Safety	Tech	67,388	10,631	3,000	-	81,019
609010	Automotive Service	Tech	115,479	16,684	6,000	-	138,163
609110	Collision Repair	Tech	92,922	13,889	4,500	-	111,311
609310	LVN	Tech	30,718	3,686	1,500	-	35,904
609510	Industrial Automation	Tech	84,235	12,707	3,750	-	100,692
609610	Construction Lab	Tech	31,244	3,982	2,250	-	37,476
Total Sta	bilization and Startup Fund		\$ 1,835,487	\$ 277,952	\$ 657,270	\$ 750,000	\$ 3,520,709

	\$ 3,570,633	\$ 404,594	\$ 1,590,817	\$ 750,000	\$ 6,316,044
--	--------------	------------	--------------	------------	--------------

Collin County Community College District Leadership Unit Expense Detail Chief of Staff Fiscal Year Ending August 31, 2020

Current Unrestricted Fund

Organization	Campus	Salaries	E	Benefits	0	Operating	C	apital	Total
400305 Internal Audit	Admin	\$ 126,239	\$	15,523	\$	-	\$	-	\$ 141,762
401505 Chief of Staff	Admin	 397,629		52,241		149,779		-	 599,649
Total Current Unrestricted Fund		\$ 523,868	\$	67,764	\$	149,779	\$	-	\$ 741,411

Organization	Campus	 Salaries	Ber	nefits	0	perating	C	apital	 Total
401505 Chief of Staff	Admin	\$ -	\$	-	\$	26,500	\$	-	\$ 26,500
400305 Internal Audit	Admin	-		-		10,000		-	10,000
403805 General Counsel	Admin	 155,000		-		10,000		-	 165,000
Total Reserve for Supplemental Requests		\$ 155,000	\$	-	\$	46,500	\$	-	\$ 201,500

Grand Total	\$ 678,868	\$ 67,764	\$ 196,279	\$ 	\$ 942,911	

Collin County Community College District Leadership Unit Expense Detail Chief Talent Officer Fiscal Year Ending August 31, 2020

Current Unrestricted Fund

Organization	Campus	Salaries	Benefits	Operating	Capital	Total
402005 Human Resources	Admin	\$ 1,495,840	\$ 427,267	\$ 365,337	\$ -	\$ 2,288,444
Total Current Unrestricted Fund		\$ 1,495,840	\$ 427,267	\$ 365,337	<u>\$</u> -	\$ 2,288,444

Stabilization and Startup Fund

Organization	Campus	 Salaries	H	Benefits	0	perating	C	Capital	 Total
404005 Human Resources	Admin	\$ 114,716	\$	18,640	\$	30,000	\$	-	\$ 163,356
Total Stabilization and Startup Fund		\$ 114,716	\$	18,640	\$	30,000	\$	-	\$ 163,356

Organization	Campus	1	Salaries]	Benefits	C	Operating	С	apital	Total
402005 Human Resources	Admin	\$	284,056	\$	-	\$	125,621	\$	-	\$ 409,677
Total Reserve for Supplemental Requests		\$	284,056	\$	-	\$	125,621	\$	-	\$ 409,677
Grand Total		\$	1,894,612	\$	445,907	\$	520,958	\$	-	\$ 2,861,477

Collin County Community College District Leadership Unit Expense Detail Chief Innovation Officer Fiscal Year Ending August 31, 2020

Current Unrestricted Fund

	Organization	Campus	Salaries]	Benefits	0	perating	0	Capital	Total
401405	Dean of Strategic Initiatives	Admin	\$ 447,052	\$	65,353	\$	120,370	\$	-	\$ 632,775
401705	Inform Systems Office	Admin	233,782		29,188		591,572		-	854,542
401805	Software Support Services	Admin	1,775,699		248,006		82,750		-	2,106,455
401905	Academic Tech & Network Services	Admin	1,017,761		146,833		3,359,878		-	4,524,472
403105	Chief Innovation Officer	Admin	218,746		27,383		55,000		-	301,129
403500	Campus Technology Support	McKinney	511,273		72,421		25,000		-	608,694
403502	Campus Technology Support	Plano	733,037		112,529		88,500		-	934,066
403504	Campus Technology Support	CYC	346,361		47,226		4,027		-	397,614
403505	Campus Technology Support	Admin	137,758		23,635		1,200,800		-	1,362,193
403506	Campus Technology Support	Frisco	548,979		79,937		51,000		-	679,916
403507	Campus Technology Support	CHEC	112,891		11,648		15,400		-	139,939
403509	Campus Technology Support	Allen ISD	89,337		8,579		-		-	97,916
450103	e-Learning Centers	Admin	550,247		61,001		28,007		-	639,255
Total Cu	rrent Unrestricted Fund		\$ 6,722,923	\$	933,739	\$	5,622,304	\$	-	\$ 13,278,966

Stabilization and Startup Fund

Organization	Campus	5	alaries	В	enefits	Op	erating	Ca	pital	 Total
403510 Campus Technology Support	Tech	\$	10,000	\$	820	\$	1,500	\$	-	\$ 12,320
403512 Campus Technology Support	Wylie		10,000		820		1,500		-	12,320
452703 e-Learning Centers	Admin		39,419		4,330		2,250		-	 45,999
Total Stabilization and Startup Fund		\$	59,419	\$	5,970	\$	5,250	\$	-	\$ 70,639

Organization	Campus	Salaries	В	enefits	0	Operating	Capital	Total
401405 Dean of Strategic Initiatives	Admin	\$ 612,440	\$	-	\$	39,400	\$ -	\$ 651,840
401905 Academic Tech & Network Services	Admin	-		-		276,670	287,110	563,780
403105 Chief Innovation Officer	Admin	40,000		-		-	-	40,000
403500 Campus Technology Support	McKinney	-		-		-	122,060	122,060
403502 Campus Technology Support	Plano	-		-		286,900	90,658	377,558
403504 Campus Technology Support	CYC	-		-		23,440	22,164	45,604
403505 Campus Technology Support	Admin	-		-		123,500	-	123,500
403506 Campus Technology Support	Frisco	-		-		72,400	137,700	210,100
403507 Campus Technology Support	CHEC	-		-		21,500	56,900	78,400
403905 Project Management Office	Admin	-		-		8,000	-	8,000
450103 e-Learning Centers	Admin	311,879		-		43,000	-	354,879
Total Reserve for Supplemental Requests		\$ 964,319	\$	-	\$	894,810	\$ 716,592	\$ 2,575,721
_		 					 	

	Grand Total	\$ 7,746,661	\$	939,709	\$ 6,522,364	\$	716,592	\$ 15,925,326
--	-------------	--------------	----	---------	--------------	----	---------	---------------

Collin County Community College District Leadership Unit Expense Detail VP - Advancement Fiscal Year Ending August 31, 2020

Current Unrestricted Fund

Organization	Campus	Salaries	F	Benefits	0	perating	Са	apital	Total
403005 Development Office	Admin	\$ 395,724	\$	55,219	\$	82,189	\$	-	\$ 533,132
Total Current Unrestricted Fund		\$ 395,724	\$	55,219	\$	82,189	\$	-	\$ 533,132

Organization	Campus	Salaries	E	Benefits	C	perating	Ca	pital	Total
403005 Development Office	Admin	\$ -	\$	-	\$	85,500	\$	-	\$ 85,500
Total Reserve for Supplemental Requests		\$ -	\$	-	\$	85,500	\$	-	\$ 85,500
Grand Total		\$ 395,724	\$	55,219	\$	167,689	\$	-	\$ 618,632

Collin County Community College District Leadership Unit Expense Detail Chief Financial Officer Fiscal Year Ending August 31, 2020

Current Unrestricted Fund

	Organization	Campus	Salaries	I	Benefits	Operating	(Capital	Total
402105	Chief Financial Officer	Admin	\$ 284,434	\$	30,041	\$ 2,931,464	\$	22,500	\$ 3,268,439
402105	Chief Financial Officer - Salary Reserves	Admin	4,619,110		-	-		-	4,619,110
402205	General College	Admin	-		1,410,329	1,533,965		-	2,944,294
402305	Tax Assessing and Collections	Admin	-		-	2,670,292		-	2,670,292
402405	Finance and Budgeting	Admin	1,004,060		151,598	544,639		-	1,700,297
402505	Financial Services	Admin	1,382,452		204,876	234,416		-	1,821,744
402705	Purchasing	Admin	642,663		102,906	186,147		-	931,716
403405	Safety Plan	Admin	 -		-	 3,873,180		-	 3,873,180
Total Cu	rrent Unrestricted Fund		\$ 7,932,719	\$	1,899,750	\$ 11,974,103	\$	22,500	\$ 21,829,072

Stabilization and Startup Fund

Organization	Campus	Salaries	E	Benefits	0	perating	Capital	Total
403605 Purchasing - Construction	Admin	\$ 59,366	\$	9,874	\$	-	\$ -	\$ 69,240
404405 Financial Services	Admin	 51,798	_	7,767		3,750	 -	 63,315
Total Stabilization and Startup Fund		\$ 111,164	\$	17,641	\$	3,750	\$ -	\$ 132,555

Scholarship Allowances

Organization	Campus	 Salaries		Ber	nefits	 Operating	 Capital	 Total
402205 General College	Admin	\$	-	\$	-	\$ (7,700,000)	\$ -	\$ (7,700,000)
Total Scholarship Allowances		\$	-	\$	-	\$ (7,700,000)	\$ -	\$ (7,700,000)

Auxiliary Fund

	Organization	Campus	 Salaries	1	Benefits	(Operating	 Capital	 Total
811000	Auxiliary Services Administration	Admin	\$ 156,765	\$	33,428	\$	289,500	\$ -	\$ 479,693
811001	General Auxiliary	Admin	2,500		-		-	-	2,500
812205	Printshop	Admin	52,717		14,132		62,650	-	129,499
813002	SCC Food Service	Plano	304,088		62,978		429,850	-	796,916
813006	PRC Food Service	Frisco	43,335		12,551		95,600	-	151,486
813007	Catering Services	Admin	8,000		-		153,100	-	161,100
813010	CPC Starbucks	McKinney	48,052		12,427		51,600	-	112,079
814010	Food Services	Tech	13,056		4,095		-	-	17,151
814012	Food Services	Wylie	37,044		9,497		-	-	46,541
822005	Facilities Rental	Admin	115,959		33,942		6,650	-	156,551
870105	Student Housing Operations	#N/A	348,949		109,359		708,340	-	1,166,648
890002	Refund Petition	Admin	-		-		27,000	-	27,000
895004	Board / President Scholarships	Admin	 -		-		132,500	 -	132,500
Total Au	xiliary Fund		\$ 1,130,465	\$	292,409	\$	1,956,790	\$ -	\$ 3,379,664

Reserve for Supplemental Requests

	Organization	Campus	 Salaries	В	enefits	0	perating	Capital	 Total
402405	Finance and Budgeting	Admin	\$ -	\$	-	\$	30,000	\$ -	\$ 30,000
402505	Financial Services	Admin	108,000		-		18,000	-	126,000
402705	Purchasing	Admin	-		-		68,500	-	68,500
812205	Printshop	Admin	-		-		16,664	-	16,664
813002	SCC Food Service	Plano	-		-		-	19,000	19,000
813007	Catering Services	Admin	-		-		12,500	45,000	57,500
Total Res	Total Reserve for Supplemental Requests		\$ 108,000	\$	-	\$	145,664	\$ 64,000	\$ 317,664

Restricted Funds

Organization		Campus	 Salaries	Benefits	 Operating	 Capital		Total
700000	Grants and Contracts	Admin	\$ 1,966,152	\$ 437,982	\$ 30,108,427	\$ 562,177	\$	33,074,738
262010	State Allocation - On-behalf Benefits	Admin	-	-	8,581,602	-		8,581,602
940100	GO Debt Service	Admin	 -	 -	 23,522,732	-	_	23,522,732
Total Restricted Funds		\$ 1,966,152	\$ 437,982	\$ 62,212,761	\$ 562,177	\$	65,179,072	

Transfers

	Organization		 Salaries	E	Benefits	 Operating	 Capital	 Total
291000	Transfer out - Unrestricted to Stabilization and Startup Fund	Admin	\$ -	\$	-	\$ 30,300,000	\$ -	\$ 30,300,000
291000	Transfer out - Unrestricted (SAFAC) to Auxiliary Fund	Admin	-		-	220,000	-	220,000
291000	Transfer out - Unrestricted to Grant Fund - Matching	Admin	-		-	110,244	-	110,244
291000	Transfer out - Unrestricted Debt Service Fund	Admin	-		-	15,776,066	-	15,776,066

Collin County Community College District Leadership Unit Expense Detail Chief Financial Officer Fiscal Year Ending August 31, 2020

Transfers

Organization	Campus	Salaries	Benefits	Operating	Capital	Total
291000 Transfer out - Stabilization and Startup to Debt Service Fund	Admin	-	-	1,600,523	-	1,600,523
291000 Transfer out - 2020 Limited Tax Bond to Building Fund	Admin			115,629,081	-	115,629,081
Total Transfers		<u>s</u> -	<u>\$</u> -	\$ 163,635,914	\$ -	\$ 163,635,914

Other Adjustments

	Organization		 Salaries	_	Benefi	ts	 Operating	 Capital	 Total
402205	General College - Depreciation	Admin	\$ -		\$	-	\$ 12,354,681	\$ -	\$ 12,354,681
940100	Bond Principal - General Obligation Bonds	Admin	-			-		(10,520,000)	(10,520,000)
-	Capitalized Expenses - Operating	Admin	-			-	-	(2, 476, 647)	(2,476,647)
-	Capitalized Expenses - Supplemental Requests	Admin	-			-	-	(1,146,900)	(1,146,900)
-	Capitalized Expenses - Building Fund	Admin	-			-	-	(97,047,363)	(97,047,363)
-	Capitalized Expenses - 2018 Limited Tax Bond Series	Admin	-			-	-	(34,429,100)	(34,429,100)
-	Capitalized Expenses - 2020 Limited Tax Bond Series	Admin	 -			-	-	 (82,374,623)	 (82,374,623)
Total Otl	Total Other Adjustments		\$ -		\$	-	\$ 12,354,681	\$ (227,994,633)	\$ (215,639,952)

Grand Total

<u>\$ 11,248,500</u> <u>\$ 2,647,782</u> <u>\$ 244,583,663</u> <u>\$ (227,345,956)</u> <u>\$ 31,133,989</u>

Collin County Community College District Leadership Unit Expense Detail Executive Director - Facilities Fiscal Year Ending August 31, 2020

Current Unrestricted Fund

	Organization	Campus	5	Salaries	Benefits	Operating	Capital	Total
402605	Mail Services	Admin	\$	80,769	\$ 15,967	\$ 19,474	\$ -	\$ 116,210
460000	Physical Plant Support Svcs	McKinney		730,736	237,899	1,914,089	-	2,882,724
460002	Physical Plant Support Svcs	Plano		907,580	291,620	2,531,056	-	3,730,256
460004	Physical Plant Support Svcs	CYC		243,963	83,918	405,596	-	733,477
460005	Facilities Administration	Admin		478,649	113,527	3,566,330	-	4,158,506
460006	Physical Plant Support Svcs	Frisco		793,945	243,312	2,238,240	-	3,275,497
460007	Physical Plant Support Svcs	CHEC		224,823	81,116	630,637	-	936,576
460011	Physical Plant Support Svcs	McKinney		165,989	56,741	498,900	-	721,630
460205	Grounds Maintenance	McKinney		339,312	 122,090	 746,989	 -	 1,208,391
Total Cu	rrent Unrestricted Fund		\$	3,965,766	\$ 1,246,190	\$ 12,551,311	\$ -	\$ 17,763,267

Stabilization and Startup Fund

Organization	Campus	 Salaries	F	Benefits	(Operating	 Capital	Total
460010 Physical Plant Support Svcs	Tech	\$ 207,081	\$	51,079	\$	195,998	\$ 69,000	\$ 523,158
460012 Physical Plant Support Svcs	Wylie	 183,367		42,108		239,843	 69,000	 534,318
Total Stabilization and Startup Fund		\$ 390,448	\$	93,187	\$	435,841	\$ 138,000	\$ 1,057,476

Reserve for Supplemental Requests

	Organization		S	alaries	Be	enefits	C	Operating	 Capital	 Total
460000	Physical Plant Support Svcs	McKinney	\$	-	\$	-	\$	100,000	\$ 30,000	\$ 130,000
460002	Physical Plant Support Svcs	Plano		-		-		10,000	-	10,000
460004	Physical Plant Support Svcs	CYC		-		-		32,000	-	32,000
460005	Facilities Administration	Admin		-		-		71,442	-	71,442
460011	Physical Plant Support Svcs	McKinney		-		-		312,150	26,000	338,150
460205	Grounds Maintenance	McKinney		92,000		-		-	 -	 92,000
Total Res	serve for Supplemental Requests		\$	92,000	\$	-	\$	525,592	\$ 56,000	\$ 673,592

Building Fund

Organization		Campus	Salaries		Benefits		Operating		Capital		Total	
964015	IT Center of Excellence	Frisco	\$	-	\$	-	\$	17,816	\$	8,701,216	\$	8,719,032
964016	Frisco - Student Union-Welcome Ctr	Frisco		-		-		-		224,660		224,660
964017	Frisco Campus (Wayfinding)	Frisco		-		-		-		29,000		29,000
964018	Frisco Campus (Existing Repurpose)	Frisco		-		-		-		98,570		98,570
964021	Renewal & Replacement	Admin		-		-		19,500,000		-		19,500,000
965013	Plano Campus (Wayfinding)	Plano		-		-		-		59,000		59,000
966012	Celina Campus	Celina		-		-		6,328		8,097,871		8,104,199
966014	Wylie Campus	Wylie		-		-		1,537,871		32,908,397		34,446,268
966016	Farmersville Center	Farmersville		-		-		-		8,498,062		8,498,062
966017	McKinney Campus (Existing Repurpose)	McKinney		-		-		-		112,302		112,302
966018	McKinney-Traffic Infrastr/Wayfindi	McKinney		-		-		-		108,967		108,967
966019	McKinney-Student Union-Welcome Ctr	McKinney		-		-		-		315,224		315,224
967010	Technical Campus	Tech		-		-		19,703		37,894,094		37,913,797
Total Building Fund		\$	-	\$	-	\$	21,081,718	\$	97,047,363	\$ 1	118,129,081	

Restricted Funds

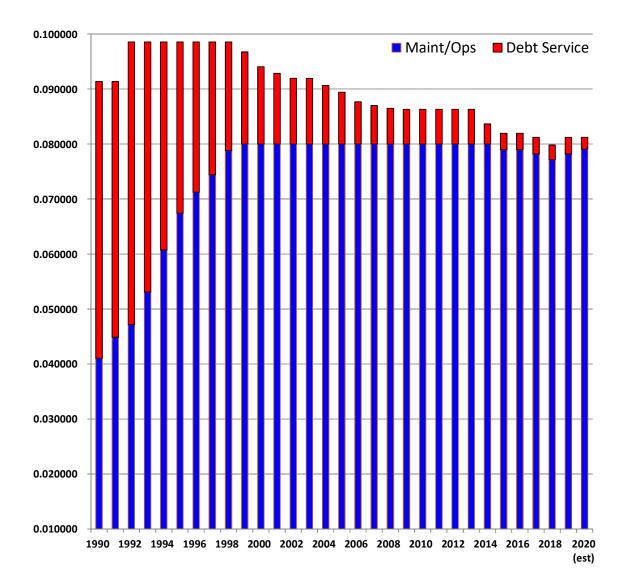
Organization	Campus	Salaries		Benefits		Operating		Capital	Total	
910101 2018 Limited Tax Bond Series	Admin	\$	-	\$	-	\$	-	\$ 34,429,100	\$ 34,429,100	
910102 2020 Limited Tax Bond Series	Admin		-		-		5,039,344	82,374,623	87,413,967	
Total Restricted Funds		\$	-	\$	-	\$	5,039,344	\$ 116,803,723	\$ 121,843,067	



Collin County Community College District Tax Rates and Assessed Values 1990-2020

Tax	Maintenance/	Debt		Taxable	Percent		
Year	Operations	Service	Total	Assessed Value	Change		
1990	0.041030	0.050350	0.091380	14,479,951,695	-		
1991	0.044890	0.046490	0.091380	14,786,788,519	2.12%		
1992	0.047150	0.051400	0.098550	14,895,617,861	0.74%		
1993	0.053075	0.045475	0.098550	15,780,825,893	5.94%		
1994	0.060737	0.037813	0.098550	17,040,410,721	7.98%		
1995	0.067433	0.031117	0.098550	19,073,164,850	11.93%		
1996	0.071263	0.027287	0.098550	21,125,763,239	10.76%		
1997	0.074383	0.024167	0.098550	23,604,560,147	11.73%		
1998	0.078800	0.019750	0.098550	27,169,551,153	15.10%		
1999	0.080000	0.016723	0.096723	31,331,924,855	15.32%		
2000	0.080000	0.014049	0.094049	36,381,510,229	16.12%		
2001	0.080000	0.012843	0.092843	41,929,246,552	15.25%		
2002	0.080000	0.011946	0.091946	46,733,205,941	11.46%		
2003	0.080000	0.011932	0.091932	49,186,131,414	5.25%		
2004	0.080000	0.010646	0.090646	52,289,610,384	6.31%		
2005	0.080000	0.009422	0.089422	56,262,029,392	7.60%		
2006	0.080000	0.007683	0.087683	61,973,486,757	10.20%		
2007	0.080000	0.006984	0.086984	68,715,640,383	10.88%		
2008	0.080000	0.006493	0.086493	73,640,375,838	7.17%		
2009	0.080000	0.006300	0.086300	74,543,801,881	1.23%		
2010	0.080000	0.006300	0.086300	73,355,330,000	-1.59%		
2011	0.080000	0.006300	0.086300	73,405,013,750	0.07%		
2012	0.080000	0.006300	0.086300	73,591,792,695	0.25%		
2013	0.080000	0.006299	0.086299	74,676,516,764	1.47%		
2014	0.080000	0.003643	0.083643	79,457,495,979	6.40%		
2015	0.078965	0.002995	0.081960	86,977,686,228	9.46%		
2016	0.078965	0.002995	0.081960	96,453,193,058	10.89%		
2017	0.078174	0.003048	0.081222	109,480,845,447	13.51%		
2018	0.077118	0.002692	0.079810	125,262,578,238	14.42%		
2019	0.078190	0.003032	0.081222	138,138,232,532	10.28%		
2020 (est)	0.079100	0.002122	0.081222	152,009,993,287	10.04%		

Collin County Community College District Tax Rates and Assessed Values 1990-2020



Grand Total	20,522,731	20,533,756	20,527,556	18,831,306	17,448,206	17,447,956	17,449,206	17,445,706	17,446,456	17,449,956	17,449,706	17,445,506	17,446,306	17,446,106	17,450,419	17,449,819	17,445,975	17,450,250	17,450,100	342,137,025
																				s
2018 Series Total	17,446,056	17,450,656	17,447,456	17,445,956	17,448,206	17,447,956	17,449,206	17,445,706	17,446,456	17,449,956	17,449,706	17,445,506	17,446,306	17,446,106	17,450,419	17,449,819	17,445,975	17,450,250	17,450,100	331,511,800
																				s
2018 Series Interest	9,561,056	9,245,656	8,917,456	8,490,956	8,043,206	7,572,956	7,079,206	6,560,706	6,016,456	5,444,956	4,844,706	4,340,506	3,816,306	3,271,106	2,810,419	2,224,819	1,710,975	1,160,250	590,100	101,701,800
																				ø
2018 Series Principal	7,885,000	8,205,000	8,530,000	8,955,000	9,405,000	9,875,000	10,370,000	10,885,000	11,430,000	12,005,000	12,605,000	13,105,000	13,630,000	14,175,000	14,640,000	15,225,000	15,735,000	16,290,000	16,860,000	229,810,000
																				s
2010 Series Total	3,076,675	3,083,100	3,080,100	1,385,350															'	10,625,225
7																				s
2010 Series Interest	441,675	323,100	185,100	40,350	'	'	ı			'	'	'	'			'	'		'	990,225
2																				s
2010 Series Principal	2,635,000	2,760,000	2,895,000	1,345,000	'	'	ı			'	'	'	'		'	'	'		'	9,635,000
2(1																				s
Fiscal Year	2019-20	2020-21	2021-22	2022-23	2023-24	2024-25	2025-26	2026-27	2027-28	2028-29	2029-30	2030-31	2031-32	2032-33	2033-34	2034-35	2035-36	2036-37	2037-38	Totals

This page intentionally left blank.



Supplemental Information

Nikon ALPHAPHOT

M12

THURSE ST.

Leadership Team	Org	Organization Name	Description	Recurring	Non-Recurring Grand Totals
Current Unrestricted Fu New Positions and Addit Full-time					
Bassett, Steven	402505	Financial Services	Travel Supervisor	\$ 50,000	
Bassett, Steven	402505	Financial Services	Assistant Bursar	58,000	
Bassett, Steven	460205	Grounds Maintenance	District Grounds Assistant Manager	52,000	
Bassett, Steven	460205	Grounds Maintenance	Irrigation Tech	40,000	
Davison, Kimberly	403805	General Counsel	General Counsel position	155,000	
Dickson, Michael	401405	Dean of Strategic Initiatives	Full Stack Developer	120,000	
Dickson, Michael	401405	Dean of Strategic Initiatives	Digital Assessment Manager	71,001	
Dickson, Michael	401405	Dean of Strategic Initiatives	e-Learning Systems Administrator	91,439	
Dickson, Michael	401405	Dean of Strategic Initiatives	Web and User Interface/Experience Designer - qty 3	330,000	
Dickson, Michael	450103	e-Learning Centers	Instructional Technologist	60,000	
Dickson, Michael	450103	e-Learning Centers	e-Learning Manager	91,439	
Dickson, Michael	450103	e-Learning Centers	Instructional Designer	55,440	
Dickson, Michael	450103	e-Learning Centers	e-Learning Center Lab Assistants - qty 3	105,000	
Jenkins, Toni	400605	Staff Development/Excellence	Director of Faculty Development	75,000	
Jenkins, Toni	400605	Staff Development/Excellence	Administrative Assistant	39,000	
Jenkins, Toni	450002	Office - Provost	Executive Dean - Collin Virtual Campus	119,657	
Jenkins, Toni	450602	Workforce Dean	Career Coach - convert grant-funded position to full-time	75,000	
Jenkins, Toni	450606	Workforce Dean	Career Coach - convert grant-funded position to full-time	66,075	
Jenkins, Toni	451502	Library	Librarian - Digital Commons	63,000	
Jenkins, Toni	601100	Biology	Biology Lab Assistant - convert part-time position to full-time - net cost	2,134	
Jenkins, Toni	605500	Simulation Lab	Stimulation Lab staff position	48,000	
Nickerson, Floyd	402005	Human Resources	Employment Coordinator	45,572	
Nickerson, Floyd	402005	Human Resources	Compensation Specialist	61,000	
Nickerson, Floyd	402005	Human Resources	Recruiter - qty 2	122,000	
Nickerson, Floyd	402005	Human Resources	Family Medical Leave Coordinator	55,484	
Schumann, Sherry	400905	Academic Services	Curriculum Coordinator staff position	52,225	
Schumann, Sherry	401305	VP Student and Enroll Svcs	Associate Vice President	130,000	
Schumann, Sherry	401605	Institutional Research Office	Research Analyst	52,225	
Schumann, Sherry	403705	VP Academic Affairs	Assistant to the Dean	44,000	
Schumann, Sherry	420008	Rockwall Higher Ed Center	Career Center Manager - convert part-time position to full-time (net cost)	30,000	
Schumann, Sherry	420200	Admissions & Advising	College & Career Counselor	52,000	
Schumann, Sherry	420205	Access	CART Captioner IV	45,572	
Schumann, Sherry	420705	Dual Credit	Frisco ISD Academic Structure Director	70,000	
Schumann, Sherry	420705	Dual Credit	Mobile Go staff - convert grant-funded position to full-time	48,000	
Schumann, Sherry	420905	Call Center	Call Center Specialist	41,300	
			Total Full-time	2,616,563	
Part-time, Non-teach and	d Overtime				
Matkin, Neil	402805	Police Department	Additional overtime	20,000	
Dickson, Michael	403105	Chief Innovation Officer	Executive Assistant	40,000	
Jenkins, Toni	451700	Dean - Nursing	Nursing stipends	61,272	

Leadership Team	Org	Organization Name	Description	Recurring	Non-Recurring	Grand Totals
Jenkins, Toni	603306	Art	Part-time staff - studio labs and Art Gallery	16,000		
Jenkins, Toni	605102	Communication Design	Discipline Lead stipend - Video Production	3,500		
Jenkins, Toni	605800	Diagnostic Medical Sonography	Skills Instructors	14,000		
Jenkins, Toni	606400	Health Professions	Nursing stipends	13,440		
Jenkins, Toni	609200	RN to BSN Nursing	Nursing stipends	12,000		
Jenkins, Toni	609200	RN to BSN Nursing	Nursing stipends	4,150		
Jenkins, Toni	609706	Cybersecurity	Tutor - Cybersecurity	7,000		
Jenkins, Toni	609806	Cybersecurity - BAT	Faculty Full-time Non-teaching - new org budget	16,000		
Jenkins, Toni	650705	CE - Fire Protection	Skills Instructors	40,000		
Schumann, Sherry	402905	Public Relations	Overtime - ribbon cutting, ground breaking, etc.		7500	
Schumann, Sherry	403705	VP Academic Affairs	Extra Service pay - new org budget	10,856		
Schumann, Sherry	420206	Admissions & Advising	Part-time Advisor	28,000		
Schumann, Sherry	420600	Student Engagement	Part-time Assistant	16,000		
			Total Part-time, Non-teach and Overtime	302,218	7,500	309,718

Total New Positions and Additional Funding - Staff 2,918,781

7,500

2,926,281

Current Unrestricted Fund - Operating Expenses Recurring Expenses

Recuiring Expenses				
Matkin, Neil	400005	President's Office	Increased cost of functions	10,000
Matkin, Neil	400105	Board of Trustees	Professional Development - training and travel for three new Trustees	10,000
Matkin, Neil	402805	Police Department	Increased cost of radio communications	20,000
Matkin, Neil	402805	Police Department	Increased cost of testing services - fingerprinting, polygraph and psychological testing	30,000
Matkin, Neil	402805	Police Department	Increased cost of cellular telephones	11,100
Matkin, Neil	402805	Police Department	Increased cost of vehicle maintenance	20,000
Matkin, Neil	402805	Police Department	Blue Light Phone annual cell costs	31,000
Matkin, Neil	403005	Development Office	Alumni Council meeting expenses	2,500
Matkin, Neil	403005	Development Office	Professional Development - new position and existing staff	8,000
Matkin, Neil	403005	Development Office	Printing - impact report and alumni program collateral	10,000
Matkin, Neil	403005	Development Office	Alumni collateral mailing	5,000
Matkin, Neil	403305	Emergency Management	Emergency Service software	15,000
Matkin, Neil	403305	Emergency Management	Supplies - annual budget - includes safety kits	5,000
Matkin, Neil	403305	Emergency Management	Professional Development - annual budget for mandated training	10,000
Matkin, Neil	403305	Emergency Management	Memberships - annual budget for professional associations	2,500
Matkin, Neil	403305	Emergency Management	Emergency communications equipment	7,500
Matkin, Neil	403305	Emergency Management	Promotion of hazard awareness and preparedness outreach	5,000
Matkin, Neil	403305	Emergency Management	Meetings - annual budget	2,500
Bassett, Steven	402405	Finance and Budgeting	Increase in credit card fees	30,000
Bassett, Steven	402505	Financial Services	Bring part-time Accounts Payable temp to full-time	18,000
Bassett, Steven	402705	Purchasing	Acari Management - community outreach and engagement consultant	50,000
Bassett, Steven	402705	Purchasing	Amazon Business Prime membership for District	3,500
Bassett, Steven	402705	Purchasing	Temporary staff to assist with clerical and construction projects	15,000
Bassett, Steven	460004	Physical Plant Support Svcs	Increase in annual contracts due to expired warranties and aging equipment	32,000
Bassett, Steven	460005	Facilities Administration	Conference travel for professional development	5,250
Bassett, Steven	460005	Facilities Administration	Increase in professional memberships	2,625

Leadership Team	Org	Organization Name	Description	Recurring	Non-Recurring Grand Totals
Bassett, Steven	460011	Physical Plant Support Svcs	Additional maintenance agreement costs - pest control, municipal waste, etc.	28,150)
Bassett, Steven	460011	Physical Plant Support Svcs	Gun range filter replacements	27,000)
Bassett, Steven	460011	Physical Plant Support Svcs	Increase in annual budget for gas utilities	47,000)
Bassett, Steven	460011	Physical Plant Support Svcs	Increase in annual budget for water utilities	85,000)
Bassett, Steven	460011	Physical Plant Support Svcs	Increase in annual budget for electricity utilities	35,000)
Davison, Kimberly	400305	Internal Audit	New org budget	10,000)
Davison, Kimberly	401505	Chief of Staff	Annual school counselors conference	26,500)
Davison, Kimberly	403805	General Counsel	New org budget	10,000)
Dickson, Michael	401405	Dean of Strategic Initiatives	Professional Development for new positons	18,000)
Dickson, Michael	401905	Academic Tech & Network Services	APC extended service contract for UPS	27,000)
Dickson, Michael	401905	Academic Tech & Network Services	Libert extended service contract for UPS	9,000)
Dickson, Michael	401905	Academic Tech & Network Services	Cisco SmartNet equipment warranties	25,000)
Dickson, Michael	403505	Campus Technology Support	Professional Development increase	58,500)
Dickson, Michael	403505	Campus Technology Support	Increased cost of Dells for labs	65,000)
Dickson, Michael	403905	Project Management Office	New org budget	8,000)
Dickson, Michael	450103	e-Learning Centers	Budget for Cantasia, Articulate	9,000)
Dickson, Michael	450103	e-Learning Centers	Professional Development increase	17,000)
Dickson, Michael	450103	e-Learning Centers	In-House Professional Development increase	5,000)
Jenkins, Toni	402205	General College	Phi Theta Kappa - inductions and student travel	10,000)
Jenkins, Toni	451502	Library	Digital Commons annual fee	35,588	3
Jenkins, Toni	451900	RN-to-BSN Nursing	Local Travel and Professional Development for RN-to-BSN Director	3,875	i
Jenkins, Toni	601100	Biology	Biology course supplies	5,809)
Jenkins, Toni	605102	Communication Design	Printer - lease agreement - qty 3 Ladder Truck - lease/purchase - 4 annual payments with option	11,700)
Jenkins, Toni	605300	Fire Protection Tech	to buy	140,000)
Jenkins, Toni	609200	RN-to-BSN Nursing	New org budget	9,000)
Jenkins, Toni	609706	Cybersecurity	Rapid 7 license	15,000)
Jenkins, Toni	609706	Cybersecurity	Nessus Professional license	6,240)
Jenkins, Toni	609706	Cybersecurity	Core Impact license	30,000)
Jenkins, Toni	609902	Insurance Management	New org budget	4,700)
Jenkins, Toni	610006	Sports & Recreation	New org budget	3,700)
Jenkins, Toni	610006	Sports & Recreation	New org budget	4,000)
Jenkins, Toni	610106	Geospatial Information Systems	New org budget Advertising and Promotional Activity - increased cost - Linked	1,450)
Nickerson, Floyd	402005	Human Resources	In, Monster, etc. Employment Expenses - increased cost - Equifax, background	57,800)
Nickerson, Floyd	402005	Human Resources	checks, etc.	11,500)
Nickerson, Floyd	402005	Human Resources	Increase in Professional Development	5,000)
Nickerson, Floyd	402005	Human Resources	Increased costs - Survey Monkey, SHRM, etc. Additional costs - Director of First Impressions, Service	9,396	5
Nickerson, Floyd	402005	Human Resources	Anniversary Event, orientation, etc.	18,100)
Nickerson, Floyd	402005	Human Resources	Initial budget for Leadership Success Academy Guest lecturers - Leadership Success Academy Training	5,000)
Nickerson, Floyd	402005	Human Resources	program	5,000)
Schumann, Sherry	402905	Public Relations	Printing - Connection newsletter	28,000)
Schumann, Sherry	402905	Public Relations	Postage - Connection newsletter	159,000)
Schumann, Sherry	403705	VP Academic Affairs	New org budget	19,500)
Schumann, Sherry	420008	Rockwall Higher Ed Center	Security contract - summer night classes	8,000)

Leadership Team	Org	Organization Name	Description	Recurring	Non-Recurring	Grand Totals
Schumann, Sherry	420705	Dual Credit	Professional Development and Local Travel - Director of College and Career Counselors	5,000	0	
Schumann, Sherry	420705	Dual Credit	Trailer upkeep - Mobile Go	10,000		
Schumann, Sherry	420705	Dual Credit	Supplies - Mobile Go	8,000		
Schumann, Sherry	420705	Dual Credit	Vehicle Operating Expense - Mobile Go	20,000		
Schumann, Sherry	452007	Associate Provost - Instruction	Professional Development - faculty co-req classes	5,000		
			Total Operating Expenses - Recurring	1,526,983	-	
Non-Recurring Expense	es					
Matkin, Neil	403005	Development Office	Alumni address data service		60,000	
Matkin, Neil	403305	Emergency Management	Safety equipment		10,000	
Matkin, Neil	403305	Emergency Management	AED devices		53,293	
Matkin, Neil	403305	Emergency Management	National Weather Service certification		4,000	
Bassett, Steven	460000	Physical Plant Support Svcs	Electric forklift		30,000	
Bassett, Steven	460000	Physical Plant Support Svcs	Equipment maintenance		100,000	
Bassett, Steven	460002	Physical Plant Support Svcs	Receiving tracking system		10,000	
Bassett, Steven	460002	Facilities Administration	Engineering feasibility study		25,000	
Bassett, Steven	460005	Facilities Administration	Sewer and drain Camera		4,639	
Bassett, Steven	460005	Facilities Administration	Pro-Press 1/2"-2"		2,600	
Bassett, Steven	460005	Facilities Administration	Pro-Press 2-1/2"-4"		4,549	
Bassett, Steven	460005	Facilities Administration	Utility locator		5,559	
Bassett, Steven	460005	Facilities Administration	Electrical tools		21,220	
Bassett, Steven	460011	Physical Plant Support Svcs	Pad and fence construction for hazardous waste roll-off container		45,000	
Bassett, Steven	460011				45,000	
	460011	Physical Plant Support Svcs	Modification of Meggitt Auger System for gun ranges - qty 3		26,000	
Bassett, Steven		Physical Plant Support Svcs	Regular cab pickup truck			
Dickson, Michael	401405	Dean of Strategic Initiatives	Televisions - mediascape system - qty 2		3,400	
Dickson, Michael	401405	Dean of Strategic Initiatives	MacBook Pro - qty 4		18,000	
Dickson, Michael	401905	Academic Tech & Network Services	Extend existing server/equipment warranties - qty 13		20,995	
Dickson, Michael	401905	Academic Tech & Network Services	Replace end of life production VMWare host		23,000	
Dickson, Michael	401905	Academic Tech & Network Services	Revitalization - 16K UPS in CHEC 111		10,610	
Dickson, Michael	401905	Academic Tech & Network Services	Replacement - 3K UPS - qty 12		19,200	
Dickson, Michael	401905	Academic Tech & Network Services	Fiber cabling - CYC backbone - qty 7		21,000	
Dickson, Michael	401905	Academic Tech & Network Services	Cisco C6800 Chassis Additional guest user licenses and upgrade software -		17,000	
Dickson, Michael	401905	Academic Tech & Network Services	McKinney		5,000	
Dickson, Michael	401905	Academic Tech & Network Services	C2960X switches - Courtyard Center - qty 14		91,000	
Dickson, Michael	401905	Academic Tech & Network Services	Wireless access points - all campuses - qty 107 Data connections for wireless access points - Courtyard Center		146,850	
Dickson, Michael	401905	Academic Tech & Network Services	- qty 7		2,625	
Dickson, Michael	401905	Academic Tech & Network Services	C2960X switches - Frisco - qty 10		65,000	
Dickson, Michael	401905	Academic Tech & Network Services	10GB blade - Frisco		22,000	
Dickson, Michael	401905	Academic Tech & Network Services	C2960X switches - Plano - qty 9		58,500	
Dickson, Michael	403500	Campus Technology Support	Podium upgrade - qty 8		112,060	
Dickson, Michael	403500	Campus Technology Support	Laser projectors - qty 2		10,000	
Dickson, Michael	403502	Campus Technology Support	iMacs - qty 90		236,900	
Dickson, Michael	403502	Campus Technology Support	Podium upgrade - qty6		47,658	
Dickson, Michael	403502	Campus Technology Support	Hitachi projector - qty 40		40,000	

Leadership Team	Org	Organization Name	Description	Recurring Non-Recurring	Grand Totals
Dickson, Michael	403502	Campus Technology Support	Uplighting for Conference Center	13,000	
Dickson, Michael	403502	Campus Technology Support	Laser projectors - qty 8	40,000	
Dickson, Michael	403504	Campus Technology Support	Full podium and corner screen	14,664	
Dickson, Michael	403504	Campus Technology Support	50" television and mounts - qty 4	5,044	
Dickson, Michael	403504	Campus Technology Support	Half podium new install - qty 3	14,896	
Dickson, Michael	403504	Campus Technology Support	4051 data projectors - qty 11	11,000	
Dickson, Michael	403506	Campus Technology Support	Full Media Solutions - new classrooms - qty 9	121,500	
Dickson, Michael	403506	Campus Technology Support	Projector replacements - qty 15	15,000	
Dickson, Michael	403506	Campus Technology Support	70" television and audio - LC104	3,300	
Dickson, Michael	403506	Campus Technology Support	Half podium with 8 ft. screen - qty 2	16,200	
Dickson, Michael	403506	Campus Technology Support	Laser projectors - qty 2	10,000	
Dickson, Michael	403506	Campus Technology Support	Replacement iMacs - qty 21	44,100	
Dickson, Michael	403507	Campus Technology Support	Television + Zoom capabilities - qty 2	14,400	
Dickson, Michael	403507	Campus Technology Support	70-75" television	4,000	
Dickson, Michael	403507	Campus Technology Support	Data projectors - qty 4	4,000	
Dickson, Michael	403507	Campus Technology Support	Podium 110 - qty 4	56,000	
Dickson, Michael	450103	e-Learning Centers	High end computer - qty 5	12,000	
Jenkins, Toni	451502	Library	iMac and software	9,500	
Jenkins, Toni	600102	Computer Science	Dell Inspiron 17 7000 - qty 32	41,280	
Jenkins, Toni	600106	Computer Science	Server - wireless networking	32,000	
Jenkins, Toni	600406	Engineering	Arduino development kits - qty 20	6,000	
Jenkins, Toni	601100	Biology	1/2 size muscular male/female figure model - qty 2	6,872	
Jenkins, Toni	601102	Biology	model set - Biology, Anatomy and Physiology	13,500	
Jenkins, Toni	601106	Biology	Overhead camera - A&P labs - qty 3	17,145	
Jenkins, Toni	604006	Culinary Arts	Red Room point of sale system	5,095	
Jenkins, Toni	604906	Computer Network Tech	Microsoft Surface Book 2 - qty 6	13,794	
Jenkins, Toni	605205	CE Law Enforcement	StressVest w/ carrying case - qty 4	11,000	
Jenkins, Toni	605300	Fire Protection Tech	Firefighter bunker gear - qty 24	40,800	
Jenkins, Toni	605300	Fire Protection Tech	SCBA breathing units - qty 12	50,040	
Jenkins, Toni	605300	Fire Protection Tech	Instructor/student radio system	12,000	
Jenkins, Toni	605500	Simulation Lab	SynDaver SynCast adult Manikin - qty 2	31,400	
Jenkins, Toni	605800	Diagnostic Medical Sonography	Newman segmental ABI machine	6,250	
Jenkins, Toni	605800	Diagnostic Medical Sonography	General Pathology ultrasound training model	7,071	
Jenkins, Toni	605800	Diagnostic Medical Sonography	Vimedix OBGYN ultrasound simulator base	77,726	
Jenkins, Toni	606200	Dental Hygiene	Accreditation site visit	2,700	
Jenkins, Toni	606200	Dental Hygiene	Heliodent Plus x-ray unit - qty 2	8,594	
Jenkins, Toni	606200	Dental Hygiene	Schick digital x-ray sensor - qty 2	14,853	
Jenkins, Toni	606300	Emergency Medical Tech	Mega Code Kelly manikin	17,500	
Jenkins, Toni	606300	Emergency Medical Tech	Lifepak 15 monitors - qty 2	53,468	
Jenkins, Toni	606300	Emergency Medical Tech	iSimulate REALITi2 simulated monitor defibulator	8,995	
Jenkins, Toni	607900	Surgical	Emergency hysterectomy trainer	22,400	
Jenkins, Toni	608206	Construction Management	iPads - qty 25	32,250	
Jenkins, Toni	609706	Cybersecurity	Cisco 5508X firewall - qty 10	10,000	

Leadership Team	Org	Organization Name	Description	Recurring	Non-Recurring	Grand Totals
Jenkins, Toni	609706	Cybersecurity	Ubiquiti USG fírewall - qty 10		3,850	
Jenkins, Toni	609706	Cybersecurity	Zyxel USG40 firewall - qty 10		3,000	
Jenkins, Toni	609706	Cybersecurity	Dell Inspiron 17 7000 - qty 60		76,600	
Jenkins, Toni	650205	CE Law Enforcement	Taser 5 year plan - qty 4		13,464	
Jenkins, Toni	650205	CE Law Enforcement	Trijicon REAP-IR thermal scope		8,000	
Jenkins, Toni	650605	CE - Veterinary Assistant	Idexx Cornerstone software		8,974	
Nickerson, Floyd W.	402005	Human Resources	Cubicle workspace - qty 2		9,325	
Nickerson, Floyd W.	402005	Human Resources	Scanners - qty 5		4,500	
Schumann, Sherry	402905	Public Relations	Event planner - groundbreakings		54,000	
Schumann, Sherry	402905	Public Relations	Additional contracted services for video project load		25,000	
Schumann, Sherry	402905	Public Relations	Travel expenses - History Project		6,000	
Schumann, Sherry	402905	Public Relations	App Star Chamber apps		15,000	
Schumann, Sherry	402905	Public Relations	IQ Media district-wide digital program pilot		40,000	
Schumann, Sherry	402905	Public Relations	Event planner - 35th anniversary celebration event		5,000	
Schumann, Sherry	402905	Public Relations	Promotional items - new campuses and 35th anniversary		5,000	
			Total Operating Expenses - Non-Recurring		2,646,708	
			Total Current Unrestricted Operating Expenses	1,526,98	3 2,646,708	4,173,691
			Total Current Unrestricted Fund Expenses	4,445,76	4 2,654,208	7,099,972

Auxiliary Fund

Auxiliary Fund					
Non-Recurring Exp	enses - Operatir	ng			
		с 			
Bradley, Julie	812205	Printshop	Update library printers	16,664	
Bradley, Julie	813002	Food Service	Tabletop oven	7,000	
Bradley, Julie	813002	Food Service	Gas grill	7,000	
Bradley, Julie	813002	Food Service	Char-broiler	5,000	
Bradley, Julie	813007	Catering Services	Catering box truck	45,000	
		5	B		
Bradley, Julie	813007	Catering Services	Catering software	9,000	
Bradley, Julie	813007	Catering Services	Catering lowerator	3,500	
			Total Auxiliary Fund Expenses	02.164	02.164
			Total Auxiliary Fund Expenses	93,164	93,164

Total Supplemental Expenses

<u>\$ 4,445,764 \$ 2,747,372 \$ 7,193,136</u>

Composite Financial Index, Core Financial and Other Financial Ratios

		_		_		 _
Fiscal Year 2018 General Ob	ligation Bo	nd I	Debt	Exclu	ded	

Financial Stress Indicators	District	Composite Financial Index	Return on Net Position	Operating Margin	Primary Reserve	Viability Ratio	Equity Ratio	Leverage Ratio
a 1	Alamo	1.9	8.6%	0.3%	0.23	0.46	34.4%	0.42
0	Alvin	4.8	7.0%	0.3%	0.21	99.67	38.3%	0.00
a 1	Amarillo	4.6	4.8%	(2.7%)	0.37	4.54	56.4%	0.04
0	Angelina	6.6	9.2%	6.5%	0.49	66.52	70.5%	0.00
△ 3	Austin	3.7	25.1%	9.2%	0.22	0.17	13.5%	2.92
O	Blinn	4.0	11.4%	13.6%	0.49	0.74	54.5%	0.48
0	Brazosport	3.7	8.6%	10.9%	0.35	1.05	39.7%	0.09
<u>ه</u> 0	Central Texas	6.3	1.3%	2.6%	0.87	80.18	84.6%	0.00
0	Cisco	2.2	6.5%	3.5%	0.18	0.66	57.3%	0.41
A 3	Clarendon	(0.2)	(6.3%)	(6.6%)	0.16	0.48	68.1%	0.03
0	Coastal Bend	3.6	14.0%	4.9%	0.25	1.05	56.9%	0.26
Δ 3	College Of The Mainland	1.2	(0.5%)	(0.4%)	0.26	0.75	50.2%	0.00
0	Collin	8.7	6.5%	17.7%	1.75	285.68	65.4%	0.00
O	Dallas	6.6	8.9%	3.6%	0.63	64.60	67.5%	0.00
a 0	Del Mar	4.6	8.4%	2.5%	0.45	2.66	34.6%	0.00
O	El Paso	3.9	8.4%	9.9%	0.57	0.71	47.7%	0.70
4	Frank Phillips	(0.3)	0.4%	(1.2%)	(0.01)	(0.13)	74.8%	0.05
<u> </u>	Galveston	6.5	4.1%	5.1%	0.71	57.30	91.9%	0.00
0	Grayson	6.7	9.0%	6.5%	0.77	3.36	61.4%	0.08
O	Hill	5.4	2.5%	3.2%	0.44	127.56	86.0%	0.00
a 0	Houston	2.6	4.2%	3.5%	0.45	0.63	37.8%	0.57
a 0	Howard	3.5	3.7%	3.9%	0.53	1.45	63.0%	0.24
a 1	Kilgore	4.3	0.3%	(1.6%)	0.37	27.67	92.3%	0.01
0	Laredo	5.1	20.9%	11.9%	0.59	0.59	25.5%	1.08
	Lee	2.2	7.8%	(2.2%)	0.37	0.98	39.9%	0.33
a 1	Lone Star	2.6	18.7%	0.2%	0.14	0.37	28.4%	0.29
<u> </u>	McLennan	1.9	3.8%	(1.2%)	0.21	1.32	41.0%	0.19
<u> </u>	Midland	6.1	4.5%	7.9%	0.64	3.59	74.1%	0.08
a 1	Navarro	1.9	2.1%	2.8%	0.27	0.70	57.0%	0.30
a 1	North Central Texas	4.5	1.8%	(0.0%)	0.30	6.38	67.5%	0.05
4	Northeast Texas	0.3	0.2%	(6.2%)	0.13	0.38	26.4%	0.47
a 0	Odessa	7.6	16.1%	11.0%	0.59	4.10	46.3%	0.10
O	Panola	7.7	10.2%	10.2%	0.82	47.30	57.6%	0.00
O	Paris	5.4	5.4%	12.6%	0.83	2.03	72.1%	0.22
a 1	Ranger	3.1	13.1%	6.1%	0.28	0.27	32.0%	1.54
Δ 2	San Jacinto	1.7	1.9%	(3.9%)	0.29	1.42	28.1%	0.25
O	South Plains	3.7	11.4%	9.5%	0.27	1.01	63.9%	0.26
O	South Texas	6.9	1.2%	2.7%	1.10	152.47	70.0%	0.00
<u> </u>	Southwest Texas	2.2	8.9%	5.3%	0.13	0.22	36.9%	1.21
0	Tarrant	6.6	3.0%	7.4%	0.69	66.55	95.6%	0.00
a 1	Temple	2.9	1.9%	(2.0%)	0.52	1.97	51.2%	0.22
0	Texarkana	5.2	2.9%	2.5%	0.40	4.88	76.2%	0.00
1	Texas Southmost	7.2	2.0%	(0.1%)	1.32	4.24	67.6%	0.08
0	Trinity Valley	5.1	6.3%	7.7%	0.38	2.92	85.0%	0.08
4	Tyler	0.6	(0.1%)	2.2%	0.08	0.11	40.7%	0.70
0	Vernon	2.3	6.3%	5.1%	0.18	0.54	55.2%	0.43
a 1	Victoria	4.0	2.7%	(3.3%)	0.24	100.00	57.0%	0.00
0	Weatherford	8.8	16.7%	21.2%	1.06	4.00	73.3%	0.15
0	Western Texas	5.1	8.3%	17.6%	0.92	0.96	58.1%	0.52
0	Wharton	5.1	0.7%	0.7%	0.52	19.64	81.0%	0.02
0 0	Statewide	3.7	6.3%	4.6%	0.49	1.37	50.2%	0.02

Bold fonts indicate ratios that do not meet the state standard.



Zero to one financial stress indicators, which indicates no financial stress.

Two to three financial stress indicators, which indicates little to moderate financial stress.

Four to seven financial stress indicators, which indicates financial stress.

Composite Financial Index, Core Financial And Other Financial Ratios

<u>Primary Reserve Ratio</u> – measures financial strength and flexibility by comparing expendable net assets to total expenses. This measure answers the question, "How long can the institution survive without additional net position generated by operating revenue?" The 2014 statewide ratio for public community colleges is .44, which is an increase from .39 in 2013. A ratio of 0.14 or greater is the standard used by the THECB.

<u>Viability Ratio</u> – measures the financial health of the institution by comparing total expendable net assets to certain noncurrent liabilities. The 2014 statewide ratio for public community colleges is 1.16, which is an increase from 1.08 in 2013. A ratio of 0.42 or greater is the standard used by the THECB.

<u>Return on Net Position</u> – measures total economic return during the fiscal year. The 2014 statewide ratio for public community colleges is 3.00 percent, which is a decrease from 3.86 percent in 2013. A positive return is the standard used by the THECB.

<u>Operating Margin</u> – indicates an operating surplus or deficit in the given fiscal year. The 2014 statewide margin for public community colleges is 5.90 percent, which is an increase from 5.13 percent in 2013. A positive margin is the standard used by the THECB.

<u>Composite Financial Index</u> – CFI numbers generally range from 0.0 to 10.0, although it is possible to have a number higher than 10.0. It is also possible to have a CFI below zero. The 2014 combined CFI for public community colleges is 3.27, which is an increase from 3.06 in 2013. An index number of 2.0 or greater is the standard used by the THECB.

<u>Equity Ratio</u> – An equity ratio is a comparison of net assets to total assets and is used when institutions have no outstanding indebtedness. The 2014 statewide ratio for public community colleges is 48.8 percent, which is an increase from 48.1 percent in 2013. A ratio of 20 percent or greater is the standard used by the THECB.

<u>Leverage Ratio</u> - The leverage ratio measures the amount of debt in relation to net assets and provides an indication of the amount of debt service the institution must absorb into the future relative to existing resources. General obligation bonds are excluded for this calculation. The 2014 statewide ratio for the public community colleges is .28, which is a decrease from .32 in 2013. A ratio of less than 2.0 is the standard used by the THECB.

Collin County Community College District Enrollment Summary Actual Contact Hours

	Academic	Tech/ Occup	Total	Percent Change*
Fall, 2009	3,808,753	475,559	4,284,312	15.2%
Spring, 2010	3,707,154	553,942	4,261,096	16.2%
Summer, 2010	1,398,926	189,138	1,588,064	13.0%
Total Fiscal Year	8,914,833	1,218,639	10,133,472	15.3%
Fall, 2010	4,133,786	516,142	4,649,928	8.5%
Spring, 2011	3,804,747	568,525	4,373,272	2.6%
Summer, 2011	1,400,511	189,353	1,589,864	0.1%
Total Fiscal Year	9,339,044	1,274,020	10,613,064	4.7%
Fall, 2011	4,157,774	513,882	4,671,656	0.5%
Spring, 2012	3,817,664	570,456	4,388,120	0.3%
Summer, 2012	1,381,184	206,384	1,587,568	-0.1%
Total Fiscal Year	9,356,622	1,290,722	10,647,344	0.3%
Fall, 2012	4,231,783	523,029	4,754,812	1.8%
Spring, 2013	3,905,138	583,526	4,488,664	2.3%
Summer, 2013	1,399,482	209,118	1,608,600	1.3%
Total Fiscal Year	9,536,403	1,315,673	10,852,076	1.9%
Fall, 2013	4,279,910	528,978	4,808,888	1.1%
Spring, 2014	3,901,811	583,029	4,484,840	-0.1%
Summer, 2014	1,327,919	198,425	1,526,344	-5.1%
Total Fiscal Year	9,509,640	1,310,432	10,820,072	-0.3%
Fall, 2014	4,359,216	538,780	4,897,996	1.9%
Spring, 2015	3,847,053	574,847	4,421,900	-1.4%
Summer, 2015	1,251,478	187,002	1,438,480	-5.8%
Total Fiscal Year	9,457,747	1,300,629	10,758,376	-0.6%
Fall, 2015	4,290,508	530,288	4,820,796	-1.6%
Spring, 2016	3,883,019	580,221	4,463,240	0.9%
Summer, 2016	1,311,243	195,933	1,507,176	4.8%
Total Fiscal Year	9,484,770	1,306,442	10,791,212	0.3%
Fall, 2016	4,469,737	552,439	5,022,176	4.2%
Spring, 2017	4,059,907	606,653	4,666,560	4.6%
Summer, 2017	1,377,656	205,857	1,583,513	5.1%
Total Fiscal Year	9,907,300	1,364,949	11,272,249	4.5%
Fall, 2017	4,708,876	581,996	5,290,872	5.4%
Spring, 2018	4,273,724	638,603	4,912,327	5.3%
Summer, 2018	1,432,762	214,091	1,671,824	5.6%
Total Fiscal Year	10,415,362	1,434,690	11,875,023	5.3%
Fall, 2018	4,978,610	615,334	5,593,944	5.7%
Spring, 2019	4,533,473	677,416	5,210,889	6.1%
Summer, 2019**	1,475,745	220,514	1,696,259	1.5%
Total Fiscal Year	10,987,828	1,513,264	12,501,092	5.3%

* Percent change over same period of previous year
** Estimate based on a 3% projected growth for Summer 2019

Collin County Community College District Enrollment Summary Actual Credit Hours

		Tech/		Percent	
	Academic	Occup	Total	Change*	FTE**
Fall, 2009	192,218	24,000	216,218	16.6%	14,415
Spring, 2010	185,969	27,789	213,758	16.3%	14,251
Summer, 2010	70,265	9,500	79,765	13.9%	5,318
Total Fiscal Year	448,452	61,289	509,741	16.1%	16,991
Fall, 2010	207,805	25,946	233,751	8.1%	15,583
Spring, 2011	190,605	28,481	219,086	2.5%	14,606
Summer, 2011	70,873	9,582	80,455	0.9%	5,364
Total Fiscal Year	469,283	64,009	533,292	4.6%	17,776
Fall, 2011	209,923	25,945	235,868	0.9%	15,725
Spring, 2012	190,994	28,539	219,533	0.2%	14,636
Summer, 2012	69,460	10,379	79,839	-0.8%	5,323
Total Fiscal Year	470,377	64,863	535,240	0.4%	17,841
Fall, 2012	212,681	26,286	238,967	1.3%	15,931
Spring, 2012	195,457	20,280	224,663	2.3%	13,931
Summer, 2013	70,515	10,537	81,052	1.5%	5,403
Total Fiscal Year	478,653	66,029	544,682	1.8%	18,156
T 11 A 44 A					
Fall, 2013	214,993	26,572	241,565	1.1%	16,104
Spring, 2014	194,502	29,063	223,565	-0.5%	14,904
Summer, 2014	66,543	9,943	76,486	-5.6%	5,099
Total Fiscal Year	476,038	65,578	541,616	-0.6%	18,054
Fall, 2014	217,981	26,942	244,923	1.4%	16,328
Spring, 2015	190,846	28,517	219,363	-1.9%	14,624
Summer, 2015	62,333	9,314	71,647	-6.3%	4,776
Total Fiscal Year	471,160	64,773	535,933	-1.0%	17,864
Fall, 2015	214,324	26,489	240,813	-1.7%	16,054
Spring, 2016	192,192	28,718	220,910	0.7%	14,727
Summer, 2016	65,253	9,751	75,004	4.7%	5,000
Total Fiscal Year	471,769	64,958	536,727	0.1%	17,891
Fall 2016	224,100	27,698	251,798	4.6%	16,787
Spring, 2017	201,886	30,167	232,053	5.0%	15,470
Summer, 2017	67,569	10,096	77,665	3.5%	5,178
Total Fiscal Year	493,555	67,961	561,516	4.6%	18,717
Fall 2017	237,318	29,332	266,650	5.9%	17,777
Spring, 2018	213,198	31,857	245,055	5.6%	16,337
Summer, 2018	70,272	10,500	81,847	5.4%	5,456
Total Fiscal Year	520,788	71,689	593,552	5.7%	19,785
Total Piscal Teal	520,700	/1,009	373,332	5.770	19,705
Fall 2018	250,770	30,994	281,764	5.7%	18,784
Spring, 2019	226,965	33,914	260,879	6.5%	17,392
Summer, 2019***	72,380	10,815	83,195	1.6%	5,546
Total Fiscal Year	550,115	75,723	625,838	5.4%	20,861

* Percent change over same period of previous year
** Annual FTE = Total credit hours/30, Semester FTE = Total credit hours/15
*** Estimate based on a 3% projected growth for Summer 2019

Collin County Community College District Enrollment Summary Credit Headcount Statistics

Fiscal Year	Actual Headcount	Fiscal Year	Actual Headcount
Fall 2009	24,872	Fall 2014	27,991
Spring 2010	24,704	Spring 2015	25,571
Summer 2010	20,091	Summer 2015**	13,684
Total FY 2010	69,667	Total FY 2015	67,246
Fall 2010	27,069	Fall 2015	28,187
Spring 2011	25,909	Spring 2016	26,266
Summer 2011	20,177	Summer 2016	14,027
Total FY 2011	73,155	Total FY 2016	68,480
Fall 2011	27,593	Fall 2016	29,703
Spring 2012	25,622	Spring 2017	27,669
Summer 2012	16,894	Summer 2017	14,372
Total FY 2012	70,109	Total FY 2017	71,744
Fall 2012	27,424	Fall 2017	31,619
Spring 2013	26,124	Spring 2018	30,595
Summer 2013	20,100	Summer 2018	14,677
Total FY 2013	73,648	Total FY 2018	76,891
Fall 2013	27,972	Fall 2018	33,677
Spring 2014	25,848	Spring 2018	33,063
Summer 2014	20,698	Summer 2019*	15,117
Total FY 2014	74,518	Total FY 2019	81,857

* Estimate based on a 3% projected growth for Summer 2019

** Collin College implemented a single summer semester in 2015. This results in not being able to make a direct comparison to the Summer 2014 semester since the college was still using multiple semesters.

mmunity College District on and Fees	Academic Years	tesident
Collin County Community College District Tuition and Fees	Last Ten Academic Years	Resident

(SCH)	
Credit Hour	
Fees per Semester (

				-	(ITAC) MAIL MARINA MICHAEL AND MARINA					
Academic	Stu	Records								
Year	Fee	Fee	Τι	Tuition	Building Use	Student Activity	Cost fo	Cost for 12 SCH	Increase fr	Increase from Prior Year
(Fall)	(per student)	(per student)	In-District	Out-of-District	Fees	Fees	In-District	Out-of-District	In-District	Out-of-District
2019	80	\$2	\$52	\$98	\$0	\$2	\$650	\$1,202	8.0%	4.2%
2018	0	2	48	94	0	2	602	1,154	8.7%	9.1%
2017	0	2	44	86	0	2	554	1,058	9.5%	6.0%
2016	0	2	41	82	0	1	506	866	7.7%	6.4%
2015	0	2	32	71	9	1	470	938	0.0%	0.0%
2014	0	2	32	71	9		470	938	2.6%	4.0%
2013	0	2	31	68	9		458	902	11.7%	10.3%
2012	0	2	27	61	9		410	818	0.0%	0.0%
2011	0	2	27	61	9	1	410	818	0.0%	11.4%
2010	0	2	27	54	9	1	410	734		
				Ţ,	Non-Resident Fees per Semester Credit Hour (SCH)	ent lit Hour (SCH)				
Academic	Student ID	Records			4	~				
Year	Fee	Fee	Τι	Tuition	Building Use	Student Activity	Cost fo	Cost for 12 SCH	Increase fr	Increase from Prior Year
(Fall)	(per student)	(per student)	Out of State	International	Fees	Fees	In-District	Out-of-District	In-District	Out-of-District
2019	\$0	\$2	\$165	\$165	\$0	\$2	\$2,006	\$2,006	3.1%	3.1%
2018	0	2	160	160	0	2	1,946	1,946	8.7%	8.7%
2017	0	2	147	147	0	2	1,790	1,790	4.2%	4.2%
2016	0	2	142	142	0	1	1,718	1,718	3.6%	3.6%
2015	0	2	131	131	9	1	1,658	1,658	0.0%	0.0%
2014	0	2	131	131	9	1	1,658	1,658	2.2%	2.2%
2013	0	2	128	128	9	1	1,622	1,622	14.4%	14.4%
2012	0	2	111	111	9	1	1,418	1,418	0.0%	0.0%
2011	0	2	111	111	9	1	1,418	1,418	1.7%	1.7%

Note: Includes basic enrollment tuition and fees but excludes course based fees such as laboratory fees, testing fees and certification fees.

1,394

1,394

-

Allen Center 300 Rivercrest Boulevard Allen, Texas 75002

Frisco Campus 9700 Wade Boulevard Frisco, Texas 75035

Collin Higher Education Center 3452 Spur 399 McKinney, Texas 75069



McKinney Campus 2200 West University Drive McKinney, Texas 75071

Public Safety Training Center 3600 Redbud Boulevard McKinney, Texas 75069

Courtyard Center 4800 Preston Park Boulevard Plano, Texas 75086

Plano Campus 2800 East Spring Creek Parkway Plano, Texas 75074 Rockwall Center Dr. Gene Burton College and Career Academy 2301 South John King Boulevard Rockwall, Texas 75032