Wylie Campus Annual Budget Fiscal Year Ending August 31, 2021

Collin County Community College District Annual Budget For the Fiscal Year Ending August 31, 2021

Table of Contents

Introduction

	Page
Letter of Introduction	1
Board of Trustees	
Elected Officials and Principal Administrative Officers	
Overview of District	
Budget Development and Analysis	8
Budget Summary	
G CD 1F	1.5
Summary of Revenues and Expenses	
Unrestricted Funds	
Auxiliary Fund	
Building Fund	
Restricted Funds	
Debt Service Fund - General Obligation Bonds	
2018 Limited Tax Bond Series Fund	
2020 Limited Tax Bond Series Fund.	
<u>Revenue</u>	
Unrestricted Funds Revenue by Major Revenue Source FY 2021-21	27
Unrestricted Funds Revenue by Major Revenue Source FY 2019-20	
Local Taxes, State Appropriations and Tuition/Fees Revenue	
Revenue Summary	30
Expenses	
	22
Unrestricted Funds Expense by Function	
Expense Summary Expense Detail	
Expense Detail	30
Expenses by Leadership Team	
Leadership Unit Expense Summary	43
Leadership Unit Expense Detail - District President	
Leadership Unit Expense Detail - Executive Vice President	
Leadership Unit Expense Detail - Chief Student Success Officer	
Leadership Unit Expense Detail - VP Student and Enrollment Services	
Leadership Unit Expense Detail - VP Institutional Research	49
Leadership Unit Expense Detail - Academic Affairs	
Leadership Unit Expense Detail - Senior VP Campus Operations	
Leadership Unit Expense Detail - VP/Provost, McKinney Campus	
Leadership Unit Expense Detail - VP/Provost, Plano Campus	
Leadership Unit Expense Detail - VP/Provost, Frisco Campus	
Leadership Unit Expense Detail - VP/Provost, Technical Campus and Courtyard Center	
Leadership Unit Expense Detail - VP/Provost, Wylie Campus	59

Leadership Unit Expense Detail - VP Advancement	60
Leadership Unit Expense Detail - VP External Relations and Governmental Affairs	
Leadership Unit Expense Detail - Chief Financial Officer	62
Leadership Unit Expense Detail - Chief of Staff	
Leadership Unit Expense Detail - Chief Human Resources Officer	
Leadership Unit Expense Detail - Chief Innovation Officer	66
Leadership Unit Expense Detail - General Counsel	
Leadership Unit Expense Detail - VP Facilities and Construction	68
Taxes & Debt	
Tax Rates and Assessed Values 1990-2020	
Debt Service Schedule of Requirements - General Obligation Bonds	71
Supplemental Information	
Summary of Recurring and Non-Recurring Supplemental Expenses	73
Composite Financial Index, Core Financial and Other Financial Ratios	76
Enrollment Summary - Actual Contact Hours	
Enrollment Summary - Actual Credit Hours	
Enrollment Summary - Credit Headcount Statistics	
Tuition and Fees - Last Ten Academic Years	81





August 25, 2020

Honorable Chairman, Board of Trustees, and District President Collin County Community College District McKinney, TX

Dear Board Members and Residents of the Collin County Community College District:

We are pleased to present the fiscal year 2020-21 Annual Budget for Collin County Community College District. The proposed budget is a collaborative effort guided by the Leadership Team and the Vision 2020 Integrated Strategic and Master Plan. Every organization of the college has had input into this budget through the submission of budget requests that are then reviewed and recommended by the Leadership Team. The College budget process is designed to maximize the use of every available dollar for continued improvement in student success.

Revenue projections are conservative and, therefore, considered reasonably attainable. The proposed total unrestricted revenue for fiscal year 2020-21 of \$227,787,131 represents an increase from fiscal year 2019-20 due mainly to an increase in tax revenues based on increased property values in Collin County. The total property tax rate is \$0.081222 cents per \$100 valuation of taxable property located within the County. This total rate is allocated at \$0.079100 cents for maintenance and operation of the College and \$0.002122 cents for principal and interest on outstanding general obligation bonds. Tuition revenue increases for fiscal year 2020-21 are due to the opening of the Technical and Wylie Campuses. Also, a 4% growth in undergraduate credit hour enrollment for existing campuses was assumed. No increase in tuition and fees is planned.

This budget reflects the contributions of the Leadership Team and the College staff. It is responsive to students and taxpayers who expect affordable and accessible community college education through quality services enhanced by excellent financial stewardship.

The preparation of this report could not have been accomplished without the services of the entire Administrative Services staff. We would like to express our appreciation for their efforts toward advancing the quality and effectiveness of the College budget. Credit should also be given to the Board of Trustees and District President for their support in maintaining the highest standards of professionalism with regard to the financial operations of Collin College.

Respectfully submitted,

Administrative Services Division



BOARD OF TRUSTEES



Dr. J. Robert Collins *Chairman*



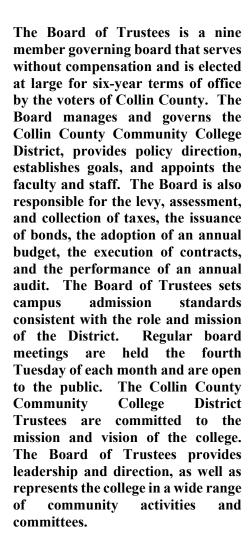
Jim Orr Secretary



Stacy Anne Arias



Greg Gomel





Fred Moses



Andrew Hardin Vice Chairman



Dr. Raj Menon *Treasurer*



Dr. Stacey Donald



Jay Saad



Elected Officials

Board of Trustees	<u>City</u>	Term Expires
J. Robert (Bob) Collins, Ph.D. Chairman, Place 8	Farmersville, Texas	May, 2021
Andrew (Andy) Hardin Vice Chairman, Place 9	Frisco, Texas	May, 2021
Jim Orr Secretary, Place 7	Lucas, Texas	May, 2021
Raj Menon, Ph.D. Treasurer, Place 5	Plano, Texas	May, 2025
Stacy Anne Arias Place 6	Melissa, Texas	May, 2025
Stacey Donald, Ph.D. Place 3	Plano, Texas	May, 2023
Greg Gomel Place 4	Plano, Texas	May, 2025
Fred Moses Place 1	Plano, Texas	May, 2023
Jay Saad Place 2	Plano, Texas	May, 2025

Principal Administrative Officers

<u>Name</u>	<u>Position</u>
Neil Matkin, Ed.D.	District President
Sherry Schumann, Ph.D.	Executive Vice President
Kim Davison	Chief of Staff
Michael Dickson	Chief Innovation Officer
Chris Eyle	Vice President Facilities and Construction
Melissa Irby, CPA	Chief Financial Officer
Toni Jenkins, Ed.D.	Senior Vice President Campus Operations
Steve Matthews	Vice President External Relations and Governmental Affairs
Floyd Nickerson	Chief Human Resources Officer
Monica Velazquez, J.D.	General Counsel



Overview of District

History and Governance

The Collin County Community College District (the "District") was established as a public community college in an election held in Collin County, Texas, on April 6, 1985, in accordance with the laws of the State of Texas, to serve the educational needs of the community. The student body comes primarily from residents of Collin County and surrounding communities. The District is considered to be a special purpose entity, primarily government, according to the definition in Governmental Accounting Standards Board (GASB) Statement 14, *The Financial Reporting Entity*. While the District receives funding from local, state and federal sources and must comply with the spending, reporting and record keeping requirements of these entities, it is not a component unit of any other governmental entity.

The District is governed by an elected, nine-member Board of Trustees (the "Board") that holds regularly scheduled meetings on the fourth Tuesday of each month. At each election (the first Saturday in May in odd-numbered years) Trustees are elected at large to serve in a six-year term. The Board has the final authority to determine and interpret the policies that govern the District and has complete and full control of the District's activities, limited only by the state legislature, the courts and the will of the people as expressed in the Board of Trustee elections. Official Board action is taken only in meetings that comply with the Open Meetings Act and are based on a majority vote of a quorum (five members) of the Board.

In general, the Board provides policy direction and sets goals for the District consistent with the District's role and mission. Besides general Board business, trustees are charged with numerous statutory regulations, including appointing the tax assessor/collector, ordering elections and issuing bonds. The Board is also responsible for appointing the President, setting the tax rate, reviewing and adopting a budget for the ensuing fiscal year and employing faculty and other District employees.

District Profile

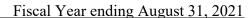
Collin County is located in the Dallas metropolitan area of North Central Texas and consists of 889 square miles. Collin County continues to be one of the fastest growing areas in the region. The U.S. Census shows a growth rate of 32.4% from 2010 to 2019 in Collin County. The population according to the United States Census Bureau was 782,341 in 2010 and the estimated population as of 2019 is 1,034,730.

The economic base in the county consists of service industries, trade industries, manufacturing, computer technology, electronics, healthcare, finance, insurance, construction, oil and gas, research and agriculture. Major industries with headquarters or divisions located within the district include petroleum research, telecommunications, computer technology, electronics, retail, food industry, vehicle manufacturers and insurance corporations.

Residents of Collin County are typically well-educated, with an estimated 51.7% of the workforce possessing a bachelor's degree or higher according to the U.S. Census Bureau. The local economy has become more diverse as new businesses have migrated into the area. Given the desirability of the location, the wealth of well-trained individuals, the excellence of the school districts and the proximity to family entertainment, including shopping, fine arts, professional sports and entertainment parks, the District is optimistic that Collin County will continue to prosper.

The official service area of Collin County Community College, as defined by the Texas Legislature is the following:

• all of Collin and Rockwall counties, and





 those portions of Denton County within the cities of Frisco and The Colony, and those portions of the county included within the Celina and Prosper school districts

The District offers classes at nine dedicated locations within Collin County and many high schools throughout Collin and Rockwall Counties. General academic (core) and technical and occupational courses are offered at the Plano Campus, the Frisco Campus, the McKinney Campus and the Rockwall Center. Classes will begin Fall 2020 at the newly constructed Technical and Wylie Campuses. Some specific areas of study are only located at a single campus. Since offering its first classes at area high schools in 1985, Collin County Community College District has expanded to serve nearly 60,000 credit and continuing education students per year.

Plano Campus:

The Plano Campus opened in 1988 and is located at 2800 East Spring Creek Parkway in Plano, Texas. Classes at the Plano Campus are general academic (core) and workforce classes. Workforce programs include Biotechnology, Interpreter Education, Animation and Game Art, Digital Video, Commercial Photography, Music and Child Development. The campus also houses a Child Development Lab School, a 30,000 square foot Arts Gallery, the 356-seat John Anthony Theatre and the Brinker Tennis Stadium. Basketball and tennis, with competition as a member of the NJCAA Division I, are offered at the Plano Campus.

Frisco Campus:

The Frisco Campus opened in 1995 and is located at 9700 Wade Boulevard in Frisco, Texas. The Frisco Campus offers general academic (core) courses as well as the Institute of Hospitality and Culinary Education and is the home of the Convergence Technology Center, one of only 36 National Science Foundation Centers. The campus is pioneering a "Green IT" program along with established programs in computer-aided drafting, computer networking and computer science.

McKinney Campus:

The McKinney Campus is Collin College's original campus and opened in 1985. It is located at 2200 West University Drive in McKinney, Texas. Along with general academic (core) classes, Dental Hygiene, Emergency Medical Services Professions, Nursing, Respiratory Care, Health Information Technology, Surgical Technology and Polysomnography programs are offered at the McKinney Campus. Also housed in McKinney are a surgical technology room, dental clinic and hospital lab.

Public Safety Training Center:

The Public Safety Training Center opened in the Fall of 2018 and is located at 3600 Redbud Boulevard in McKinney, Texas. The Center serves as the home for the Fire Science and Law Enforcement academies at Collin College and will also provide expanded training and professional development opportunities for local fire departments and law enforcement agencies.

Courtyard Center:

The Courtyard Center opened in 1993 and is located at 4800 Preston Park Boulevard in Plano, Texas. Courses offered at the Courtyard Campus include career development, contract and corporate training and personal enrichment. The Continuing Education and Workforce Development offers foreign language training, a wide selection of workforce development classes and Seniors Active in Learning (SAIL). The Center for Workforce and Economic Development provides customized training to qualifying area businesses. The Corporate College at Collin addresses the training, development and talent retention needs of small, medium and large businesses throughout Collin County. The Collin Small Business Development Center offers no cost, customized business consulting and training to help entrepreneurs grow successful businesses. Through the collaboration of Collin College, the U.S. Small Business Administration and the State of Texas, the Collin SBDC promotes business success by providing management education.



Rockwall Center:

The District offers courses to the community in Rockwall at Rockwall ISD College & Career Academy located at 2301 S. John King Boulevard in Rockwall, Texas. Community members may enroll in day or evening classes designed for transfer to universities.

Collin Higher Education Center:

The Collin Higher Education Center opened in 2010. It is located at 3452 Spur 399 in McKinney, Texas. This location houses the administrative departments of the District and classroom space for academic programs. The center also houses several area university partners offering a variety of bachelor's, master's and doctoral degrees.

Technical Campus:

The Technical Campus is scheduled to open Fall 2020 at 2550 Bending Branch Way in Allen, Texas. This campus is designed with workforce education as its core function and will serve traditional college and dual credit students in the areas of automotive, construction, HVAC, health care, manufacturing, welding and more.

Wylie Campus:

The Wylie Campus is located at 391 Country Club Road in Wylie, TX and is scheduled to begin offering classes Fall 2020. This campus will provide general academic (core) courses and houses specialized facilities for STEM (Science, Technology, Engineering, Math), business, hospitality, fine arts, education and health sciences.

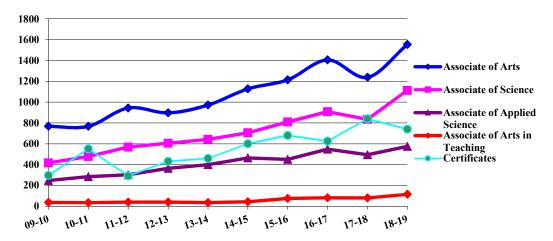
Future Campuses and Buildings:

In May 2017, Collin County voters approved a \$600 million bond proposal to fund several long-term plans to meet the growing educational and population needs of the county. New campuses in Celina and Farmersville and the IT Center of Excellence in Frisco are scheduled for completion by Fall 2021.

Dual Credit:

One of the fastest growing initiatives at the District is its dual credit program. High school students take college classes and receive credit both for their high school diploma and their college degree. More than two thirds of the college district's service area high schools now offer 30 or more dual credit hours. 8,466 students were enrolled in dual credit classes throughout Collin County in the Fall of 2019. This is an increase of 16% over the Fall 2018 period.

Degrees/Certificates Awarded by Collin County Community College District





Degrees/Academic Programs for Students:

The College is accredited by the Commission on Colleges of the Southern Association of College and Schools (SACS) to award associate degrees and certificates. An associate degree is an award that normally requires at least two but less than four years of full-time equivalent college work. The District offers four Associate degrees: Associate of Arts, Associate of Arts in Teaching, Associate of Science, Associate of Applied Science and multiple certificates. The College was recently approved by SACS to offer four-year degrees is now offering selected baccalaureate degrees including a Bachelor of Science in Nursing and a Bachelor of Applied Technology in Cybersecurity.

Regional Accreditation:

Collin County Community College District was successfully reaffirmed in June of 2015. In order to maintain its status as an institution accredited by the Southern Association of Colleges and Schools Commission on Colleges (SACSCOC), the regional accrediting body for higher education institutions in Texas, the District must submit the annual reports, reaffirmation follow-up reports and substantive change reports required between reaffirmation years. The next reaffirmation is in 2025.

Quality Enhancement Plan

The District's Quality Enhancement Plan (QEP) was approved by SACSCOC in June of 2015. The Collin College QEP focuses on Academic Planning. Budget in the amount of \$146,815 was established for fiscal year 2020-21 to support the phased-in implementation of the plan, including the recommendations made by SACSCOC.

Mission Statement

Collin County Community College District is a student and community centered institution committed to developing skills, strengthening character and challenging the intellect. The vision of "Delivering a brighter future for our students and communities" is a significant part of the District's Master Plan.



Core Values
Learning

Service and Involvement
Creativity and Innovation
Academic Excellence
Dignity and Respect

Integrity



Budget Development and Analysis

The budget is a key decision making tool for accomplishing the mission of the District. The Board of Trustees, college officials and college staff use it to make informed decisions regarding provision of services and expenses for capital assets. The process of developing and preparing the budget involves college employees from across the district, looking at long-term perspectives, organizational goals, outcomes, assessments and improvement strategies.

Budget and Accounting Process

Each community college district in Texas is required, by law, to prepare an annual operating budget of anticipated revenues and expenses for the fiscal year beginning September 1. The budget cannot be implemented until adopted by the Board of Trustees. A copy of the approved budget must be filed with the Texas Higher Education Coordinating Board, Legislative Budget Board, Legislative Reference Library and Governor's Office of Budget and Planning by December 1.

Budget Development

The budget development process begins in January and ends in August when the Board of Trustees approves the proposed budget. An initial base allocation is created for each District organization. Organizations within the District receive lists of full-time employees to review for accuracy and adjustments are made for vacant positions.

Budget allocations are prepared based on budgets from the prior years with reductions for non-recurring expenses and allotments for roll-over encumbrances. Full-time and part-time faculty salaries are also removed from organizational allocations and budgeted by Administrative Services. If necessary, due to financial constraints, allocations may be lowered. The allocations are distributed to leadership team members in March. Leadership team members meet with their direct reports to prepare their budget and supplemental requests. The District's Strategic Plan, Vision 2020, Program Review recommendations and Continuous Improvement Planning cycles are considered when preparing organization budgets.

The budgets for each organization and all requests for supplemental items are due to the Budget Office in May. Supplemental items can include capital requests, additional personnel, and other expenses needed that exceed the initial allocation. The initial budget and supplemental requests are compiled by the Budget Office and distributed to the Leadership Team for review prior to formal budget meetings held with Administrative Services.

During the formal budget meetings, each leadership team member is given an opportunity to explain their submitted budget requests, including supplemental requests. The Board of Trustees' Finance and Audit Committee further reviews the draft budget and recommends a proposed budget to the District Board for approval. Once approved by the Board of Trustees, the final budget is distributed to the organizational managers and various entities. Budget adjustments resulting in a net increase or decrease to the overall District budget are approved throughout the fiscal year at monthly board meetings.

Subsequent budget transfers are reviewed and approved by the responsible organizational managers. Any budget variances during the year are investigated and corrected monthly by organizational managers and Business Administrative Services.



Fiscal Year 2020-21 Midyear Budget Review

The Board of Trustees has requested a midyear budget review to be prepared and presented at the February Board of Trustee meeting. This midyear review will allow the District to revise the original budget based on fall and spring enrollments and year-to-date revenue and expense data. Estimates used in the original budget will be monitored for variances due to the Coronavirus (COVID-19) pandemic.

Accounting Policies

The accounting policies followed by the District in preparing the financial statements are in accordance with the Texas Higher Education Coordinating Board's Annual Financial Reporting Requirements for Texas Public Community and Junior Colleges. The District applies all applicable Governmental Accounting Standards Board (GASB) pronouncements and all applicable Financial Accounting Standard Board (FASB) statements and interpretations issued on or before November 30, 1989, unless they conflict or contradict GASB pronouncements. The District has elected not to apply FASB guidance issued subsequent to November 30, 1989, unless specifically adopted by GASB. The District is reported as a special-purpose government engaged in business-type activities. The District complies with the financial statement presentation required by the Texas Higher Education Coordinating Board (THECB).

Relationship between Budget and Financial Statement Presentation

While the budget presentation format is based on the financial statement presentation format, the following is a summary of major differences:

- In order to ensure compliance and control with various regulatory entities, the budget is maintained utilizing fund accounting principles. Governmental Accounting Standards Board (GASB) requires the audited financial reporting statements combine all funds into a single column for presentation purposes. The budget therefore does not include any adjustments required to consolidate the various funds.
- Effective with fiscal year ending 2014-15, GASB 68 requires the District to record a pension liability related to our proportionate share of the Texas Retirement System unfunded liability. The information to project pension expense is not available until after the end of the fiscal year, therefore no estimation has been made in this year's budget.
- Transfers, debt principle payments and capital expenditures are presented as expenses for budgetary purposes. These types of items are not recognized as expenses under generally accepted accounting principles (GAAP).

Organizational Structure

Collin County Community College District is governed by the Board of Trustees elected district-wide. The District President reports to the Board of Trustees. The operation and management of the District is carried out by a senior management structure reporting to the President. Each member of the President's Cabinet listed below is an integral part of the District operations.

District President



- > Executive Vice President
- > Senior Vice President Campus Operations
- Vice President Facilities and Construction
- ➤ Vice President External Relations and Governmental Affairs
- Chief Financial Officer
- Chief of Staff
- ➤ Chief Human Resources Officer
- Chief Innovation Officer
- ➤ General Counsel
- The District President serves as Chief Executive Officer of the Collin County Community
 College District ensuring that the District's strategic direction and operations are consistent
 with its mission, purpose and core values and in compliance with state and federal laws,
 regulations and accreditation guidelines.
- The Executive Vice President is second-in-command and provides executive leadership and strategic direction throughout the District. Working closely with other senior administrators, the Executive Vice President leads an on-going, comprehensive effort districtwide to facilitate and manage programs and services consistent with the District's strategic plan goals, policies and budgetary guidelines.
- The Senior Vice President of Campus Operations provides leadership and direction for the
 operation of campuses and instructional sites throughout the District. The Senior Vice
 President of Campus Operations has responsibility for the Vice President/Provosts of each
 campus.
- The Vice President of Facilities and Construction plans, directs and monitors the activities, maintenance and operations of the existing campuses as well as the new construction projects ensuring the current and future needs of the District are met.
- The Vice President of External Relations and Governmental Affairs is responsible for cultivating and enhancing awareness of the College and the College's relationships within the community and at all levels of government.
- The Chief Financial Officer provides broad direction and guidance for all areas of business and financial services, purchasing and auxiliary services within the district.
- The Chief of Staff serves as a strategic advisor and counsel to the District President, creating and maintaining cross-departmental relationships to enable leadership success.
- The Chief Human Resources Officer directs and evaluates the District's Human Resource Program ensuring compliance with federal and state legislation.
- The Chief Innovation Officer ensures the District's information technology and systems effectively support essential functions and planning.
- The General Counsel provides expertise, proactive advice and counsel to the District President and Board of Trustees regarding critical strategic, legal and policy issues.



Revenue Sources

The District receives its revenues from a variety of sources. Total unrestricted revenues for fiscal year 2020-21 are projected to increase by \$15,244,774 or a 7.17% overall increase from fiscal year 2019-20 budgeted revenues. Total restricted revenues are projected to decrease by \$202,264,625 or an 80.06% overall decrease from fiscal year 2019-20 due mainly to the budgeted issuance of bonds totaling \$200,000,000 in prior fiscal year 2019-20. Total transfers are projected to decrease by \$102,148,673 or 62.42% due mainly to a \$115,629,081 transfer from the 2020 Limited Tax Bond to the Building Fund in prior fiscal year 2019-20 for costs related to the construction of new campuses and buildings.

State Appropriations

The budgeted revenue from state appropriations is the amount of funds authorized by the Texas Legislature. Institutions are primarily funded from the state based on student contact hours. A contact hour is a standard unit of measure that represents an hour of scheduled academic and technical instruction given to a student during a semester. For example: a 3 credit hour English class meets for 3 hours per week for 16 weeks. 3 credit hours X 16 weeks = 48 contact hours. Funding is divided between the three categories below and includes the following amounts:

•	Core Operations	\$ 680,406
•	Student Success	\$ 4,946,247
•	Contact Hour Funding	\$ 34,207,367
	Total	\$ 39,834,020

Tuition and Fees

Budgeted tuition and fees increased \$4,869,572 or 9.98%. This increase is due to the opening of the Technical and Wylie Campuses. Also, an increase in undergraduate credit hour enrollment of 4% for existing campuses was assumed. No increase in tuition and fees was budgeted.

Scholarship Allowances

Scholarship allowances increased \$300,000 or 3.90% based on year-to-date actuals.

Property Taxes

Tax revenues increased by \$12,381,924 or 10.44%. Property Tax estimates are based on the certified assessed property values estimated by the Collin County Appraisal District. The District's Maintenance and Operations (M&O) rate is proposed at \$0.079100 per \$100 valuation. The total tax rate (including an assessment of \$0.002122 per \$100 valuation for debt service on general obligation bonds) is \$0.081222 per \$100 valuation. The maximum debt rates authorized are \$0.12 per \$100 valuation for debt service and \$0.08 per \$100 valuation for maintenance and operations.

The District is also subject to the procedural processes and limits as defined in the Texas Comptroller of Public Accounts' "Truth-in-Taxation" manual. These procedures require various public notices and hearings which are usually conducted in August.

Property values are estimated to increase in 2020 by 4.40%.



Investment Income

Total Investment income is projected to decrease by \$3,365,000. This includes a decrease of \$1,720,000 in the Current Unrestricted Fund, \$545,000 in the Stabilization and Startup Fund and \$1,100,000 in the Building Fund.

Miscellaneous Income

Miscellaneous income is projected to increase by \$24,933 or 1.13%.

Auxiliary

Auxiliary Enterprises revenue increased by \$1,633,345 or 50.50% due to an increase in Food Services/Vending of \$988,590 for the addition of the Technical and Wylie campuses as well as meal plan sales and an increase in Student Housing of \$779,255. The various increases and decreases can be found in the Auxiliary Fund Budget in the Budget Summary section of this document.

Grants and Contracts

Revenue from grants and contracts is budgeted by evaluating the anticipated grants and contracts the District will be awarded during the year and estimating their percent of completion during the year. Revenues from Grants and contracts are projected to increase by \$3,540,215 primarily due to an increase in the IHI Emergency Relief Fund - Institution award, Federal Pell Grant award and Amphenol BBM et al. award. The various increases and decreases can be found in the Grant Fund Budget in the Budget Summary section of this document.

State Allocation – Benefits

The District receives an allocation from the state for medical benefits and 50% support for retirement benefits. Since the District is required to show the benefits as on-behalf benefits provided by the State in the Comprehensive Annual Financial Report (CAFR), these benefits are being incorporated into the budget process as revenues. The total allocation difference is an increase of \$402,993 due to additional faculty and staff related to the new campuses.

Debt Service - General Obligation Bonds

Debt Service decreased by \$107,833 or 2.20% for fiscal year 2020-21. This is due to a decrease in Investment Income.

2020 Limited Tax Bond Series

Revenue in the 2020 Limited Tax Bond Series decreased by \$206,100,000. A bond issuance of \$200,000,000 was budgeted in fiscal year 2019-20. The final bond issuance of the voter approved \$600,000,000 was issued in fiscal year 2019-20. No additional bonds will be issued in fiscal year 2020-21.



Transfers

Total transfers decreased \$102,148,673 or 62.42% due mainly to a \$116,000,000 transfer from the 2020 Limited Tax Bond Fund to the Building Fund in prior fiscal year 2019-20.

Expenses

For fiscal year 2020-21, total unrestricted expenses are projected to decrease \$91,132,475 or 29.00%. Total restricted expenses are projected to increase by \$26,871,929 or 14.37%. Total Transfers are decreasing by \$102,148,673 or 62.42%.

No raises have been budgeted for faculty and staff for fiscal year 2020-21. This will be reevaluated at the midyear budget review in February 2021.

Instruction

For fiscal year 2020-21, Instruction expenses increased by \$12,399,968 or 15.16% from fiscal year 2019-20. The majority of the increase is due to the opening of the Technical and Wylie campuses, startup costs related to the Farmersville and Celina campuses and an increase in the part-time faculty reserve for salaries.

Public Service

For fiscal year 2020-21, Public Service expenses increased by \$2,499 or 4.43% due to an increase in the allocation amount.

Academic Support

For fiscal year 2020-21, expenses in Academic Support are expected to increase \$4,011,480 or 20.21%. This increase is due to the opening of the Technical and Wylie campuses, startup costs related to the Farmersville and Celina campuses and fiscal year 2019-20 recurring supplemental items added to organization budget allocations.

Student Services

For fiscal year 2020-21, expenses in Student Services increased by \$5,220,345 or 31.67%. This was due mainly to costs related to the opening of the Technical and Wylie campuses, startup costs related to the Farmersville and Celina campuses and the shift of eighteen College and Career Counselors from the Innovation Fund to the Unrestricted Fund.

Institutional Support

For fiscal year 2020-21, expenses in Institutional Support decreased \$965,626 or 1.74%. The majority of this decrease is due to a reduction in reserves and the completion of the Safety Plan partially offset by costs related to the opening of the Technical and Wylie campuses and fiscal year 2019-20 recurring supplemental items added to organization budget allocations.



Operation and Maintenance of Plant

For fiscal year 2020-21, expenses for Operation and Maintenance of Plant increased by \$7,550,911 or 40.37%. This is due mainly to the opening of the Technical and Wylie campuses and startup costs related to the Farmersville and Celina campuses.

Auxiliary Enterprise

Auxiliary Enterprises expenses increased by \$1,539,107 or 36.67%. This is due mainly to an increase in Food Services/Vending related to the opening of the Technical and Wylie campuses as well as meal plan sales and an increase in Student Housing.

Supplemental Requests

Additional requests by organizations that were not included in each allocation are accounted for in the Supplemental Reserves. The total amount of the requests is \$4,731,058 with \$2,380,702 being recurring items or personnel and \$2,350,356 being non-recurring. A list of the positions and items may be found at the beginning of the supplemental information section of this document.

Building Fund

Expenses for the Building Fund decreased by \$118,129,081 or 100%. The fiscal year 2019-20 budgeted costs were for construction funded by a Board of Trustee reimbursement resolution that authorized the use of Building Fund resources to fund construction until the issuance of bonds in Spring 2020. Construction costs for fiscal year 20-21 are budgeted in the 2020 Bond Fund.

General Obligation Bonds

The Series 2020 bond interest and principal payments will total \$14,631,777. The Series 2018 bond interest and principal payments will total \$17,450,656. The Series 2010 bond interest and principal payments will total \$3,083,100. The Board of Trustees has approved the defeasance of the Series 2010 bonds in September 2020. The Series 2010 bond interest and principal payments will be reduced in the midyear budget presented to the Board of Trustees in February 2021.

2018 Limited Tax Bond Series

The remaining funds from the 2018 Limited Tax Bond Series were spent in fiscal year 2019-20. All construction expenses moving forward are accounted for in the 2020 Limited Tax Bond Series Fund.

2020 Limited Tax Bond Series

Expenses in the 2020 Limited Tax Bond Series Fund for fiscal year 2020-21 are estimated at \$133,128,987 and are mainly costs for the Celina and Farmersville campuses, the IT Center of Excellence in Frisco and Phase III and IV costs.



Depreciation

Depreciation Expense for fiscal year 2020-21 is projected at \$16,630,452, an increase of \$4,275,771 from fiscal year 2019-20. The increase is due mainly to depreciation on the new campuses and buildings.

HB1495 Requirement

House Bill 1495 from the 86th Texas Legislature added a requirement that proposed budgets include a line item indicating the amount of expenditures for "directly or indirectly" influencing or attempting to influence the outcome of legislation or administrative action. The District is a member of the Texas Association of Community Colleges (TACC). TACC works with lawmakers in the Texas Legislature in an ongoing effort to promote solid policies that improve student education across all 50 public community college member districts. TACC dues related to lobbying was 23.1% for fiscal year 2019-20 and is projected to be the same for fiscal year 2020-21 as shown below.

	Actual Fiscal Year 2019-20		Fis	Budget cal Year 020-21
TACC dues	\$	54,725	\$	54,725
% related to lobbying		23.1%		23.1%
Total TACC dues related to lobbying	\$	12,641	\$	12,641

This page intentionally left blank.



Collin County Community College District Summary of Revenues and Expenses Fiscal Year Ending August 31, 2021

		2020-21 Budget		2019-20 Budget	Increase/ (Decrease)	Percent Change
Revenues						
Unrestricted Funds State Appropriations - General Revenue	\$	39,834,020	\$	39,834,020	\$ -	0.00%
Tuition and Fees	Ψ	53,658,563	Ψ	48,788,991	4,869,572	9.98%
Scholarship Allowances		(8,000,000)		(7,700,000)	(300,000)	3.90%
Taxes for Current Operations		130,982,990		118,601,066	12,381,924	10.44%
Investment Income - Unrestricted Fund		2,350,000		4,070,000	(1,720,000)	-42.26%
Investment Income - Stabilization and Startup Fund		655,000		1,200,000	(545,000)	-45.42% -47.83%
Investment Income - Building Fund Miscellaneous		1,200,000 2,239,075		2,300,000 2,214,142	(1,100,000) 24,933	1.13%
Auxiliary Fund		4,867,483		3,234,138	1,633,345	50.50%
Total Unrestricted Funds		227,787,131		212,542,357	15,244,774	7.17%
Restricted Funds						
Grants and Contracts		36,614,953		33,074,738	3,540,215	10.70%
State Allocation - On-behalf Benefits Debt Service - General Obligation Bonds		8,984,595 4,788,309		8,581,602 4,896,142	402,993 (107,833)	4.70% -2.20%
2020 Limited Tax Bond Series		4,788,309		206,100,000	(206,100,000)	-100.00%
Total Restricted Funds		50,387,857		252,652,482	(202,264,625)	-80.06%
Transfers						
Transfer in - Unrestricted to Stabilization and Startup Fund		25,000,000		30,300,000	(5,300,000)	-17.49%
Transfer in - Unrestricted (SAFAC) to Auxiliary Fund		250,000		220,000	30,000	13.64%
Transfer in - Unrestricted to Grant Fund - Matching Transfer in - Unrestricted to Debt Service Fund		118,706		110,244 15,776,066	8,462	7.68%
Transfer in - Stabilization and Startup to Debt Service Fund		26,157,990 9,960,545		1,600,523	10,381,924 8,360,022	65.81% 522.33%
Transfer in - 2020 Limited Tax Bond to Building Fund		-		115,629,081	(115,629,081)	-100.00%
Total Transfers		61,487,241		163,635,914	(102,148,673)	-62.42%
Total Revenues	\$	339,662,229	\$	628,830,753	\$ (289,168,524)	-45.99%
Expenses						
Unrestricted Funds						
Instruction	\$	94,196,866	\$	81,796,898	\$ 12,399,968	15.16%
Public Service		58,859		56,360	2,499	4.43%
Academic Support		23,863,281		19,851,801	4,011,480	20.21% 31.67%
Student Services Institutional Support		21,703,801 54,572,636		16,483,456 55,538,262	5,220,345 (965,626)	-1.74%
Operation and Maintenance of Plant		26,255,444		18,704,533	7,550,911	40.37%
Scholarship Allowances		(8,000,000)		(7,700,000)	(300,000)	3.90%
Auxiliary Fund		5,736,424		4,197,317	1,539,107	36.67%
Reserve for Supplemental Requests - Unrestricted Fund		4,731,058		7,099,972	(2,368,914)	-33.37%
Reserve for Supplemental Requests - Auxiliary Fund Building Fund		-		93,164 118,129,081	(93,164)	-100.00% -100.00%
Total Unrestricted Funds	_	223,118,369	-	314,250,844	(118,129,081) (91,132,475)	-29.00%
Restricted Funds						
Grants and Contracts		36,614,953		33,074,738	3,540,215	10.70%
State Allocation - On-behalf Benefits		8,984,595		8,581,602	402,993	4.70%
Debt Service - General Obligation Bonds		35,165,533		23,522,732	11,642,801	49.50%
2018 Limited Tax Bond Series 2020 Limited Tax Bond Series		133,128,987		34,429,100 87,413,967	(34,429,100) 45,715,020	-100.00% 52.30%
Total Restricted Funds		213,894,068	_	187,022,139	26,871,929	14.37%
T. 6		-, ,		, . ,	-,,	
Transfers Transfer out - Unrestricted to Stabilization and Startup Fund		25,000,000		30,300,000	(5,300,000)	-17.49%
Transfer out - Unrestricted to Stabilization and Startup Fund Transfer out - Unrestricted (SAFAC) to Auxiliary Fund		250,000		220,000	30,000	13.64%
Transfer out - Unrestricted to Grant Fund - Matching		118,706		110,244	8,462	7.68%
Transfer out - Unrestricted to Debt Service Fund		26,157,990		15,776,066	10,381,924	65.81%
Transfer out - Stabilization and Startup to Debt Service Fund		9,960,545		1,600,523	8,360,022	522.33%
Transfer out - 2020 Limited Tax Bond to Building Fund Total Transfers		61,487,241	_	115,629,081 163,635,914	(115,629,081) (102,148,673)	-100.00% -62.42%
					, , , , ,	
Subtotal Expenses		498,499,678		664,908,897	(166,409,219)	-25.03%
Other Adjustments		12 20		10.05. ***	,	
Depreciation Rond Principal - General Obligation Bonds		16,630,452		12,354,681	4,275,771	34.61% 22.43%
Bond Principal - General Obligation Bonds Capitalized Expenses - Operating		(12,880,000) (5,011,337)		(10,520,000) (2,476,647)	(2,360,000) (2,534,690)	22.43% 102.34%
Capitalized Expenses - Operating Capitalized Expenses - Supplemental Requests		(1,621,093)		(1,146,900)	(474,193)	41.35%
Capitalized Expenses - Building Fund Expenses		(-,1,0,0)		(97,047,363)	97,047,363	-100.00%
Capitalized Expenses - 2018 Limited Tax Bond Series		-		(34,429,100)	34,429,100	-100.00%
Capitalized Expenses - 2020 Limited Tax Bond Series Total Other Adjustments		(133,128,987) (136,010,965)		(82,374,623) (215,639,952)	(50,754,364)	61.61% - 36.93%
					79,628,987	
Grand Total Expenses		362,488,713	\$	449,268,945	\$ (86,780,232)	-19.32%

Collin County Community College District Unrestricted Funds Fiscal Year Ending August 31, 2021

	2020-21 Budget	2019-20 Budget		
Revenues and Other Fund Additions				
Current Unrestricted Fund State Appropriations - General Revenue	\$ 39,834,020	\$ 39,834,020	\$ -	0.00%
Tuition and Fees	52,217,129	47,469,543	4,747,586	10.00%
Scholarship Allowances	(8,000,000)		(300,000)	3.90%
Taxes for Current Operations	130,982,990	118,601,066	12,381,924	10.44%
Investment Income	2,350,000	4,070,000	(1,720,000)	-42.26%
Miscellaneous Total Current Unrestricted Fund	2,239,075 219,623,214	2,214,142 204,488,771	24,933 15,134,443	1.13% 7.40%
Total Current Offestricted Fund	219,023,214	204,400,771	13,134,443	7.4070
Student Activities Fee Fund				
Tuition and Fees	1,441,434	1,319,448	121,986	9.25%
Total Student Activities Fee Fund	1,441,434	1,319,448	121,986	9.25%
Stabilization and Startup Fund				
Investment Income	655,000	1,200,000	(545,000)	-45.42%
Transfer in - Unrestricted to Stabilization and Startup Fund	25,000,000	30,300,000	(5,300,000)	-17.49%
Total Stabilization and Startup Fund	25,655,000	31,500,000	(5,845,000)	-18.56%
Total Revenues and Other Fund Additions	\$ 246,719,648	\$ 237,308,219	\$ 9,411,429	3.97%
Expenses and Transfers				
Current Unrestricted Fund				
Instruction	\$ 93,019,423	\$ 80,679,710	\$ 12,339,713	15.29%
Public Service	58,859	56,360	2,499	4.43%
Academic Support Student Services	22,278,341 19,393,797	15,087,004 14,476,768	7,191,337 4,917,029	47.67% 33.96%
Institutional Support	52,932,146	49,602,974	3,329,172	6.71%
Operation and Maintenance of Plant	24,761,437	17,647,057	7,114,380	40.31%
Scholarship Allowances	(8,000,000)	, ,	(300,000)	3.90%
Reserve for Supplemental Requests - Unrestricted Fund	4,731,058	7,099,972	(2,368,914)	-33.37%
Transfer out - Unrestricted to Stabilization and Startup Fund	25,000,000	30,300,000	(5,300,000)	-17.49%
Transfer out - Unrestricted to Grant Fund - Matching	118,706	110,244	8,462	7.68%
Transfer out - Unrestricted to Debt Service Fund	26,157,990	15,776,066	10,381,924	65.81%
Total Current Unrestricted Fund	260,451,757	223,136,155	37,315,602	16.72%
Innovation Fund	4 000 000		(2.240.040)	5 0.000/
Institutional Support - Reserve for Innovation Fund Total Innovation Fund	1,000,000	4,548,940 4,548,940	(3,548,940)	-78.02%
1 otal innovation Fund	1,000,000	4,548,940	(3,548,940)	-78.02%
Student Activities Fee Fund				
Student Services	1,297,383	1,010,170	287,213	28.43%
Transfer out - Unrestricted (SAFAC) to Auxiliary Fund	250,000	220,000	30,000	13.64%
Total Student Activities Fee Fund	1,547,383	1,230,170	317,213	25.79%
Stabilization and Startup Fund				
Instruction	1,177,443	1,117,188	60,255	5.39%
Academic Support	1,584,940	4,764,797	(3,179,857)	-66.74%
Student Services	1,012,621	996,518	16,103 (745,858)	1.62%
Institutional Support Operation and Maintenance of Plant	640,490 1,494,007	1,386,348 1,057,476	436,531	-53.80% 41.28%
Transfer out - Stabilization and Startup to Debt Service Fund	9,960,545	1,600,523	8,360,022	522.33%
Total Stabilization and Startup Fund	15,870,046	10,922,850	4,947,196	45.29%
Total Expenses and Transfers	\$ 278,869,186	\$ 239,838,115	\$ 39,031,071	16.27%
Change in Net Position	(32,149,538)	(2,529,896)	(29,619,642)	1170.78%
-			,	
Estimate of Changes in Net Position				
Net Position - beginning of year	\$ 152,664,462	\$ 155,194,358		
Revenues	221,719,648	207,008,219		
Expenses Transfers - Additions (deductions)	217,381,945 (36,487,241)	191,831,282 (17,706,833)		
Net increase (decrease for the fiscal year)	(32,149,538)			
Net Position - end of year	\$ 120,514,924	\$ 152,664,462		
·				

Collin County Community College District Stabilization and Startup Fund Fiscal Year Ending August 31, 2021

	2020-21 Budget	2019-20 Budget	Increase/ (Decrease)	Percent Change
Revenues and Other Fund Additions				
Investment Income	\$ 655,000	\$ 1,200,000	\$ (545,000)	-45.42%
Transfer In - Unrestricted to Stabilization and Startup Fund	25,000,000	30,300,000	(5,300,000)	-17.49%
Total Revenues and Other Fund Additions	\$ 25,655,000	\$ 31,500,000	\$ (5,845,000)	-18.56%
Expenses and Transfers				
Instruction	\$ 1,177,443	\$ 1,117,188	\$ 60,255	5.39%
Academic Support	1,584,940	4,764,797	(3,179,857)	-66.74%
Student Services	1,012,621	996,518	16,103	1.62%
Institutional Support	640,490	1,386,348	(745,858)	-53.80%
Operation and Maintenance of Plant	1,494,007	1,057,476	436,531	41.28%
Transfer out - Stabilization and Startup to Debt Service Fund	9,960,545	1,600,523	8,360,022	522.33%
Total Expenses and Transfers	\$ 15,870,046	\$ 10,922,850	\$ 4,947,196	45.29%
Change in Net Position	9,784,954	20,577,150	(10,792,196)	-52.45%
Estimate of Changes in Net Position				
Net Position - beginning of year	\$ 65,276,643	\$ 44,699,493		
Revenues	655,000	1,200,000		
Expenses	5,909,501	9,322,327		
Transfers - Additions (deductions)	15,039,455	28,699,477		
Net increase (decrease for the fiscal year)	9,784,954	20,577,150		
Net Position - end of year	\$ 75,061,597	\$ 65,276,643		

Collin County Community College District Auxiliary Fund Fiscal Year Ending August 31, 2021

	2020-21 Budget	2019-20 Budget	Increase / (Decrease)	Percent Change
Revenues				
Student Housing	\$ 1,604,938	\$ 825,683	\$ 779,255	94.38%
Bookstores	850,000	925,000	(75,000)	-8.11%
Food Services/Vending	1,725,590	737,000	988,590	134.14%
Catering Services	250,000	310,000	(60,000)	-19.35%
Facilities Rental	188,000	186,000	2,000	1.08%
Print Shop	123,000	124,500	(1,500)	-1.20%
Cell Tower	111,955	111,955	-	0.00%
Miscellaneous	10,000	10,000	-	0.00%
Athletics	4,000	4,000	<u> </u>	0.00%
Total Revenues	4,867,483	3,234,138	1,633,345	50.50%
Transfers				
Transfer in - Unrestricted (SAFAC) to Auxiliary Fund	250,000	220,000	30,000	13.64%
Total Transfers	250,000	220,000	30,000	13.64%
Total Revenues	\$ 5,117,483	\$ 3,454,138	\$ 1,663,345	48.16%
Expenses				
Auxiliary Services Administration	\$ 486,232	\$ 482,193	\$ 4,039	0.84%
Food Services/Vending	2,030,650	1,124,173	906,477	80.64%
Catering Services	213,515	161,100	52,415	32.54%
Facilities Rental	228,381	156,551	71,830	45.88%
Print Shop	123,040	129,499	(6,459)	-4.99%
Student Housing	1,628,432	1,166,648	461,784	39.58%
Athletics	854,674	800,553	54,121	6.76%
Scholarships	132,500	149,600	(17,100)	-11.43%
Refund Petition	39,000	27,000	12,000	44.44%
Reserve for Supplemental Requests - Auxiliary Fund		93,164	(93,164)	-100.00%
Total Expenses	\$ 5,736,424	\$ 4,290,481	\$ 1,445,943	33.70%
Change in Net Position	(618,941)	(836,343)	217,402	-35.12%
Estimate of Changes in Net Position				
Net Position	\$ 3,122,178	\$ 3,958,521		
Revenues	4,867,483	3,234,138		
Expenses	5,736,424	4,290,481		
Transfers - Additions (deductions)	250,000	220,000		
Net increase (decrease) for the fiscal year	(618,941)	(836,343)		
Net Position - end of year	\$ 2,503,237	\$ 3,122,178		

Collin County Community College District Building Fund Fiscal Year Ending August 31, 2021

	2020-21 Budget	2019-20 Budget	Increase/ (Decrease)	Percent Change
Revenues and Other Fund Additions Investment Income Transfer in - 2020 Limited Tax Bond to Building Fund	\$ 1,200,000	0 \$ 2,300,000 - 115,629,081	\$ (1,100,000) (115,629,081)	-47.83% -100.00%
Total Revenues and Other Fund Additions	\$ 1,200,000	\$ 117,929,081	\$ (116,729,081)	-98.98%
Expenses				
Technical Campus				
Management, Design & Pre-Construction	\$	- \$ 1,082,709	\$ (1,082,709)	-100.00%
Investigation, Testing & Verification		- 531,384	(531,384)	-100.00%
Construction, Equipment & Furnishings		- 35,749,765	(35,749,765)	-100.00%
Miscellaneous		- 19,703	(19,703)	-100.00%
Contingency - Construction		- 530,236	(530,236)	-100.00%
Total Technical Campus		- 37,913,797	(37,913,797)	-100.00%
Wylie Campus				
Management, Design & Pre-Construction		- 992,460	(992,460)	-100.00%
Investigation, Testing & Verification		- 232,483	(232,483)	-100.00%
Construction, Equipment & Furnishings		- 33,020,851	(33,020,851)	-100.00%
Miscellaneous		- 37,871	(37,871)	-100.00%
Contingency - Construction		- 162,603	(162,603)	-100.00%
Total Wylie Campus		- 34,446,268	(34,446,268)	-100.00%
Celina Campus				
Management, Design & Pre-Construction		- 221,354	(221,354)	-100.00%
Investigation, Testing & Verification		- 125,914	(125,914)	-100.00%
Construction, Equipment & Furnishings		- 6,889,033	(6,889,033)	-100.00%
Miscellaneous		- 6,328	(6,328)	-100.00%
Contingency - Construction		- 861,570	(861,570)	-100.00%
Total Celina Campus		- 8,104,199	(8,104,199)	-100.00%
Farmersville Campus				
Management, Design & Pre-Construction		- 183,599	(183,599)	-100.00%
Investigation, Testing & Verification		- 71,573	(71,573)	-100.00%
Construction, Equipment & Furnishings		- 7,835,758	(7,835,758)	-100.00%
Contingency - Construction		- 407,132	(407,132)	-100.00%
Total Farmersville Campus		- 8,498,062	(8,498,062)	-100.00%
IT Conton				
IT Center Management, Design & Pre-Construction		- 215,741	(215,741)	-100.00%
Investigation, Testing & Verification		- 115,621	(115,621)	-100.00%
Construction, Equipment & Furnishings		- 7,423,527	(7,423,527)	-100.00%
Miscellaneous		- 17,816	(17,816)	-100.00%
Contingency - Construction		- 946,327	(946,327)	-100.00%
Total IT Center		- 8,719,032	(8,719,032)	-100.00%
Total Phase III and IV		- 17,947,723	(17,947,723)	-100.00%
Renewal and Replacement				
Student Housing		- 2,500,000	(2,500,000)	-100.00%
Total Renewal and Replacement	_	2,500,000	(2,500,000)	-100.00%
Total Expenses	\$	- \$ 118,129,081	\$ (118,129,081)	-100.00%
Change in Net Position	1,200,000	0 (200,000)	1,400,000	-700.00%

Collin County Community College District Restricted Funds Fiscal Year Ending August 31, 2021

	2020-21 Budget	2019-20 Budget	Increase/ (Decrease)	Percent Change
Student Financial Aid (Title IV)				
Federal Pell Grant	\$ 24,500,000	\$ 23,300,000	\$ 1,200,000	5.15%
Federal SEOG	430,548	412,977	17,571	4.25%
Federal SEOG Match (Transfer from TPEG)	162,000	170,480	(8,480)	-4.97%
FSEOG (Transfer From FWS)	103,995	98,464	5,531	5.62%
Total Student Financial Aid (Title IV)	25,196,543	23,981,921	1,214,622	5.06%
Transfer in - Unrestricted to Grant Fund - Matching	118,706	110,244	8,462	7.68%
Federal Grants	705.000	(02.155	11.022	1.710/
Carl Perkins Annual Allocation Carl Perkins State Leadership	705,000	693,177 61,818	11,823 (61,818)	1.71% -100.00%
Department of Commerce - Regional Innovation Strategies	173,051	197,116	(24,065)	-12.21%
Department of Labor - FLEXTech - CSCC	510,120		510,120	100.00%
National Science Foundation Natl Conv Tech Center	1,430,600	1,554,273	(123,673)	-7.96%
National Science Foundation IT Skills Standards	1,505,303	1,422,066	83,237	5.85%
National Science Foundation Innovate X	-	7,576	(7,576)	-100.00%
National Science Foundation SMARTT - Columbus State	86,441	79,511	6,930	8.72%
SBDC Federal 18/19	27.744	31,486	(31,486)	-100.00%
SBDC Federal 19/20 SBDC Federal 20/21	27,744 215,214	215,214	(187,470) 215,214	-87.11% 100.00%
SBDC Cares Act	66,000	-	66,000	100.00%
JLD (10% FWS Auth)	44,520	42,000	2,520	6.00%
Bulletproof Vest Partnership	-	5,701	(5,701)	-100.00%
Fed Emergency Grant Assistance	100,000	-	100,000	100.00%
IHI Emergency Relief Fund - Institution	1,000,000	-	1,000,000	100.00%
TWC - Waterworks Initiative	135,489		135,489	100.00%
Total Federal Grants	5,999,482	4,309,938	1,689,544	39.20%
State Grants	1.070.000	1 070 000	0.000	0.410/
Texas Public Education Grant	1,978,000	1,970,000	8,000	0.41%
Texas Public Education Grant - Investment Interest Nursing Shortage Reduction 17/18	22,000	30,000 12,500	(8,000) (12,500)	-26.67% -100.00%
Nursing Shortage Reduction 18/19	118,951	118,951	(12,300)	0.00%
Nursing Shortage Reduction 20/21	120,115	-	120,115	100.00%
Nursing Shortage Reduction over 70 17/18	42,741	232,657	(189,916)	-81.63%
Nursing Shortage Reduction over 70 18/19	322,393	322,393	-	0.00%
Nursing Shortage Reduction over 70 19/20	290,000	320,000	(30,000)	-9.38%
Nursing Shortage Reduction over 70 20/21	26,900	20.770	26,900	100.00%
SBDC State 18/19 SBDC State 19/20	32,824	28,779 100,700	(28,779) (67,876)	-100.00% -67.40%
SBDC State 20/21	100,700	100,700	100,700	100.00%
Skills Development - Small Business Program	15,674	17,956	(2,282)	-12.71%
TEOG RY (Texas Educational Opportunity Grants)	500,000	420,000	80,000	19.05%
TEOG IY (Texas Educational Opportunity Grants)	600,000	660,000	(60,000)	-9.09%
College Access Loans	15,000	8,000	7,000	87.50%
College Readiness and Success Models 18/19	-	5,100	(5,100)	-100.00%
College Readiness and Success Models Completion Funding	95,700	67,852	27,848	41.04%
Tower Quest Medical CBM Platform Forte NPIC	109,090 196,525	219,223	(110,133) 196,525	-50.24% 100.00%
Amphenol BBM et al.	662,779	-	662,779	100.00%
Total State Grants	5,249,392	4,534,111	715,281	15.78%
State Allocation - On-behalf Benefits	8,984,595	8,581,602	402,993	4.70%
Private Grants				
Community Reinvestment Grant - SBDC	-	1,393	(1,393)	-100.00%
Miscellaneous SBDC Community Reinvestment Grants	344	3,864	(3,520)	-91.10%
SBDC Program Income	100,000	90,000	10,000	11.11%
State Farm - Veteran's Resource Center	15,007	10,612	4,395	41.42%
State Farm - Cybersecurity K-12 Summer Camp	15,000	14 702	15,000	100.00%
State Farm - Smart Money & Career Center State Farm - Student Advisor	1,257 2,217	14,792	(13,535) 2,217	-91.50% 100.00%
State Farm - Career Center 19/20	9,350	20,000	(10,650)	-53.25%
State Farm - Career Center 17/20	21,037	-	21,037	100.00%
CE Community Reinvestment	5,324	8,359	(3,035)	-36.31%
High-Tech High Heels	-	23,245	(23,245)	-100.00%
Capital One Building Bridges Total Private Grants	169,536	76,503 248,768	<u>(76,503)</u> (79,232)	-100.00% -31.85%
Total Revenues and Expenses	\$ 45,718,254	\$ 41,766,584	\$ 3,951,670	9.46%

Collin County Community College District Debt Service Fund General Obligation Bonds Fiscal Year Ending August 31, 2021

		2020-21 Budget			Increase/ (Decrease)		Percent Change	
Revenues and Other Fund Additions		2 450 200	Φ.	2 1 4 6 1 4 2	Φ.	222.165	10.560/	
Debt Service Taxes	\$	3,478,309	\$	3,146,142	\$	332,167	10.56%	
Debt Service Taxes - Prior Year		35,000		35,000		-	0.00%	
Penalty and Interest - Current Year		7,000		7,000		-	0.00%	
Penalty and Interest - Prior Year		8,000		8,000		(440,000)	0.00%	
Investment Income		1,260,000		1,700,000		(440,000)	-25.88%	
Transfer In - Unrestricted to Debt Service Fund		26,157,990		15,776,066		10,381,924	65.81%	
Transfer In - Stabilization and Startup to Debt Service Fund	_	9,960,545		1,600,523		8,360,022	522.33%	
Total Revenues and Other Fund Additions		40,906,844	\$	22,272,731		18,634,113	83.66%	
Expenses								
Bond Principal - Series 2010	\$	2,760,000	\$	2,635,000	\$	125,000	4.74%	
Bond Interest - Series 2010		323,100		441,675		(118,575)	-26.85%	
Bond Principal - Series 2018		8,205,000		7,885,000		320,000	4.06%	
Bond Interest - Series 2018		9,245,656		9,561,057		(315,401)	-3.30%	
Bond Principal - Series 2020		1,915,000		-		1,915,000	100.00%	
Bond Interest - Series 2020		12,716,777		3,000,000		9,716,777	323.89%	
Total Expenses	\$	35,165,533	\$	23,522,732	\$	11,642,801	49.50%	
Change in Net Position		5,741,311		(1,250,001)		6,991,312	-559.30%	
Estimate of Changes in Net Position								
Net Position - beginning of year	\$	6,551,048	\$	7,801,049				
Revenues		4,788,309		4,896,142				
Expenses		35,165,533		23,522,732				
Transfers - Additions (deductions)		36,118,535		17,376,589				
Net increase (decrease) for the fiscal year		5,741,311		(1,250,001)				
Net Position - end of year	\$	12,292,359	\$	6,551,048				


Collin County Community College District 2018 Limited Tax Bond Series Fund Fiscal Year Ending August 31, 2021

	2020-23 Budget		2019-20 Budget		Increase/ (Decrease)		Percent Change	
Revenues								
Bond Proceeds	\$		\$	<u> </u>	\$	<u> </u>	0.00%	
Total Revenues	<u>\$</u>		\$	-			0.00%	
Expenses and Transfers								
Technical Campus								
Management, Design & Pre-Construction	\$	-	\$	433,050	\$	(433,050)	-100.00%	
Investigation, Testing & Verification		-		210,634		(210,634)	-100.00%	
Construction, Equipment & Furnishings		-		19,154,146		(19,154,146)	-100.00%	
Contingency - Construction				212,094		(212,094)	-100.00%	
Total Technical Campus		-		20,009,924		(20,009,924)	-100.00%	
Wylie Campus								
Management, Design & Pre-Construction		_		396,570		(396,570)	-100.00%	
Investigation, Testing & Verification		-		94,679		(94,679)	-100.00%	
Construction, Equipment & Furnishings		-		11,978,453		(11,978,453)	-100.00%	
Contingency - Construction		-		65,041		(65,041)	-100.00%	
Total Wylie Campus		-		12,534,743		(12,534,743)	-100.00%	
Celina Campus								
Management, Design & Pre-Construction		-		264,584		(264,584)	-100.00%	
Contingency - Construction		-		344,628		(344,628)	-100.00%	
Total Celina Campus		-		609,212		(609,212)	-100.00%	
Farmersville Campus								
Management, Design & Pre-Construction		-		94,700		(94,700)	-100.00%	
Investigation, Testing & Verification		-		8,532		(8,532)	-100.00%	
Contingency - Construction		-		162,853		(162,853)	-100.00%	
Total Farmersville Campus		-		266,085		(266,085)	-100.00%	
IT Center								
Management, Design & Pre-Construction		-		630,605		(630,605)	-100.00%	
Contingency - Construction		-		378,531		(378,531)	-100.00%	
Total IT Center		-		1,009,136		(1,009,136)	-100.00%	
Total Expenses and Transfers	\$		\$	34,429,100	\$	(34,429,100)	-100.00%	
Change in Net Position		-		(34,429,100)		34,429,100	-100.00%	

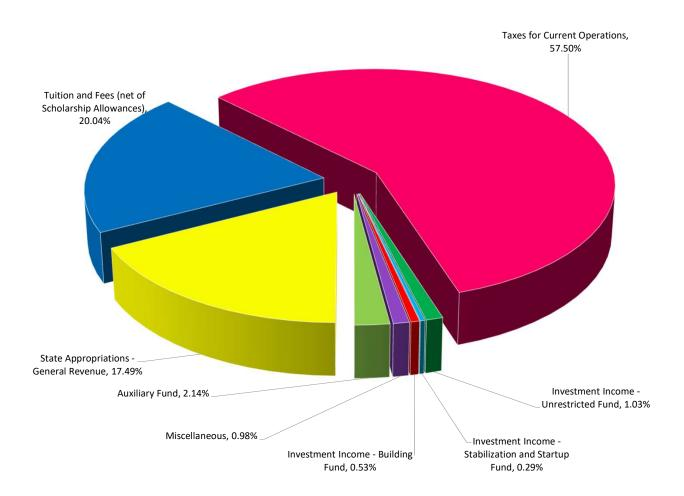
Collin County Community College District 2020 Limited Tax Bond Series Fund Fiscal Year Ending August 31, 2021

	2020-21 Budget	2019-20 Budget	Increase/ (Decrease)	Percent Change	
Revenues	e	£ 200,000,000	£ (200,000,000)	100.000/	
Bond Proceeds Denotion City of Allen	\$ -	\$ 200,000,000 6,000,000	\$ (200,000,000) (6,000,000)	-100.00% -100.00%	
Donation - City of Allen Donation - Allen Economic Development Corporation	-	100,000	* * * * * *	-100.00%	
Total Revenues	<u> </u>	\$ 206,100,000		-100.00%	
1000 10		200,100,000	(200,100,000)	100,007,0	
Expenses and Transfers Bond Issuance					
Paying Agent Fees	\$ -	\$ 502,850		-100.00%	
Underwriter's Discount	-	1,400,000	()))	-100.00%	
Transfer out - 2020 Limited Tax Bond to Building Fund		115,629,081	(117,629,081)	-100.00%	
Total Bond Issuance	-	117,531,931	(117,531,931)	-100.00%	
Technical Campus					
Management, Design & Pre-Construction	462,958	1,054,601	(591,643)	-56.10%	
Investigation, Testing & Verification	· -	408,291	(408,291)	-100.00%	
Construction, Equipment & Furnishings	747,120	18,375,307	(17,628,187)	-95.93%	
Miscellaneous	-	76,494	(76,494)	-100.00%	
Contingency - Construction		424,189		-100.00%	
Total Technical Campus	1,210,078	20,338,882	(19,128,804)	-94.05%	
Wylia Campus					
Wylie Campus Management, Design & Pre-Construction	569,271	967,306	(398,035)	-41.15%	
Investigation, Testing & Verification	22,694	805,101	(782,407)	-97.18%	
Construction, Equipment & Furnishings	296,209	24,492,963	(24,196,754)	-98.79%	
Miscellaneous	18,801	60,000		-68.67%	
Contingency - Construction	· -	162,602	, , ,	-100.00%	
Total Wylie Campus	906,975	26,487,972	(25,580,997)	-96.58%	
Celina Campus	970 275	279 902	600 492	215 210/	
Management, Design & Pre-Construction Investigation, Testing & Verification	879,375 604,308	278,892 176,196	600,483	215.31% 242.97%	
Construction, Equipment & Furnishings	28,242,324	11,481,721	428,112 16,760,603	145.98%	
Miscellaneous	59,973	-	59,973	100.00%	
Contingency - Construction	1,711,212	861,570		98.62%	
Total Celina Campus	31,497,192	12,798,379	18,698,813	146.10%	
Farmersville Campus					
Management, Design & Pre-Construction	357,963	183,241	174,722	95.35%	
Investigation, Testing & Verification	185,330	145,435	39,895	27.43%	
Construction, Equipment & Furnishings	10,742,249	7,985,758	2,756,491	34.52%	
Miscellaneous	25,864	-	25,864	100.00%	
Contingency - Construction	260,346	407,133	(146,787)	-36.05%	
Total Farmersville Campus	11,571,752	8,721,567	2,850,185	32.68%	
IT Center					
Management, Design & Pre-Construction	1,251,766	262,256	989,510	377.31%	
Investigation, Testing & Verification	725,919	244,826		196.50%	
Construction, Equipment & Furnishings	35,535,988	12,372,545		187.22%	
Miscellaneous	62,843	-	62,843	100.00%	
Contingency - Construction	5,927,481	946,327		526.37%	
Total IT Center	43,503,997	13,825,954	29,678,043	214.65%	
Total Phase III and IV	44,438,993	3,338,363	41,100,630	1231.16%	
Total Expenses and Transfers	\$ 133,128,987	\$ 203,043,048	\$ (69,914,061)	-34.43%	
Change in Net Position	(133,128,987)	3,056,952	(136,185,939)	-4454.96%	

This page intentionally left blank.

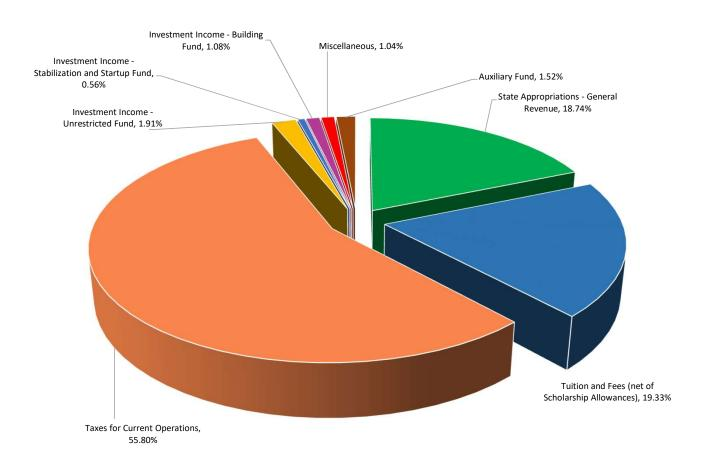


Collin County Community College District Unrestricted Funds Revenue By Major Revenue Source Fiscal Year Ending August 31, 2021



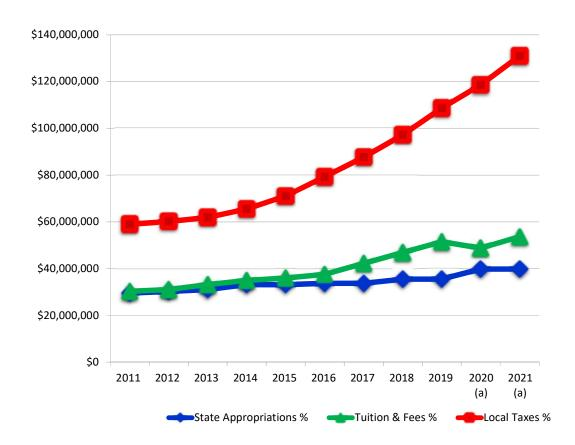
	Fiscal Year	Percent of
	 20-21	Budget
State Appropriations - General Revenue	\$ 39,834,020	17.49%
Tuition and Fees (net of Scholarship Allowances)	45,658,563	20.04%
Taxes for Current Operations	130,982,990	57.50%
Investment Income - Unrestricted Fund	2,350,000	1.03%
Investment Income - Stabilization and Startup Fund	655,000	0.29%
Investment Income - Building Fund	1,200,000	0.53%
Miscellaneous	2,239,075	0.98%
Auxiliary Fund	 4,867,483	2.14%
Total Unrestricted Funds Revenue	\$ 227,787,131	100.00%

Collin County Community College District Unrestricted Funds Revenue By Major Revenue Source Fiscal Year Ending August 31, 2020



	Fiscal Year	Percent of
	 19-20	Budget
State Appropriations - General Revenue	\$ 39,834,020	18.74%
Tuition and Fees (net of Scholarship Allowances)	41,088,991	19.33%
Taxes for Current Operations	118,601,066	55.80%
Investment Income - Unrestricted Fund	4,070,000	1.91%
Investment Income - Stabilization and Startup Fund	1,200,000	0.56%
Investment Income - Building Fund	2,300,000	1.08%
Miscellaneous	2,214,142	1.04%
Auxiliary Fund	3,234,138	1.52%
Total Unrestricted Funds Revenue	\$ 212,542,357	100.00%

Collin County Community College District Local Taxes, State Appropriations and Tuition/Fees Revenue Analysis 2011-2021



Fiscal	Local			State		Tuition/	
Year	 Taxes	Percent	Ap	propriations	Percent	Fees	Percent
2011	\$ 59,014,173	49.7%	\$	29,536,937	24.9%	\$ 30,297,756	25.5%
2012	60,160,875	49.5%		30,210,041	24.9%	31,057,391	25.6%
2013	61,935,484	49.1%		31,087,895	24.6%	33,221,237	26.3%
2014	65,550,022	49.1%		33,136,075	24.8%	34,929,574	26.1%
2015	71,060,496	50.7%		33,136,075	23.6%	36,033,867	25.7%
2016	79,282,637	52.7%		33,685,576	22.4%	37,556,748	25.0%
2017	87,683,889	53.6%		33,739,730	20.6%	42,217,413	25.8%
2018	97,235,624	54.1%		35,512,154	19.8%	46,884,407	26.1%
2019	108,659,471	55.5%		35,511,392	18.1%	51,510,605	26.3%
2020 (a)	118,601,066	57.2%		39,834,020	19.2%	48,788,991	23.5%
2021 (a)	130,982,990	58.4%		39,834,020	17.7%	53,658,563	23.9%

(a) Budgeted

Collin County Community College District Revenue Summary Fiscal Year Ending August 31, 2021

Unrestricted Funds				
State Appropriations - General Revenue	\$ 39,834,020	\$	39,834,020	
Credit Tuition and Fees				\$ 39,834,020
Tuition-Fall	23,393,787			
Tuition-Spring	21,449,525			
Tuition-Summer	7,358,285			
SAFAC	1,441,434			
Other Student Fees	1,389,481			
Gross Tuition	 1,507,101		55,032,512	
01000 1411011			22,022,012	
Less TPEG Transfers	(2,088,063)			
Less Waivers	(4,138,753)			
Less Scholarship Allowances	(8,000,000)			
Net Credit Tuition	(2)222)		(14,226,816)	
			, , , ,	
Continuing Education Tuition and Fees				
Tuition	5,186,032			
Less TPEG Transfers	(303,165)			
Less Waivers	(30,000)			
Total Continuing Education Tuition			4,852,867	
Subtotal Tuition and Fees (net of Scholarship Allowances)				45,658,563
Taxes for Current Operations				
Current Year Levy	129,657,990			
Delinquent Taxes	800,000			
Penalties & Interest	 525,000			
Total Taxes for Current Operations			130,982,990	120 092 000
Investment Income				130,982,990
Unrestricted Fund	2,350,000			
Stabilization and Startup Fund	655,000			
Building Fund	1,200,000			
Total Investment Income	1,200,000		4,205,000	
		-		4,205,000
Miscellaneous				
Administrative Cost Allowance	90,308			
Indirect Cost Recovery	566,887			
Work Study Federal Contribution	220,080			
Work Study State Contribution	86,000			
Other Miscellaneous	1,275,800			
Total Miscellaneous			2,239,075	
				2,239,075
Auxiliary Fund				
Student Housing	1,604,938			
Bookstores	850,000			
Food Services/Vending	1,725,590			
Catering Services	250,000			
Facilities Rental	188,000			
Print Shop	123,000			
Cell Tower	111,955			
Miscellaneous	10,000			
Athletics	 4,000		407-10-	
Total Auxiliary Fund			4,867,483	4.067.403
				4,867,483

Collin County Community College District Revenue Summary Fiscal Year Ending August 31, 2021

Restricted	Funds	

restricted I dilus		
Student Financial Aid (Title IV)		
Federal Pell Grant	24,500,000	
Federal SEOG	430,548	
Federal SEOG Match (Transfer from TPEG)	162,000	
FSEOG (Transfer From FWS)	103,995	
Total Student Financial Aid (Title IV)		25,196,543
Federal Grants	705.000	
Carl Perkins Annual Allocation	705,000	
Department of Commerce - Regional Innovation Strategies	173,051	
Department of Labor - FLEXTech - CSCC National Science Foundation Natl Conv Tech Center	510,120	
National Science Foundation Nati Conv Tech Center National Science Foundation IT Skills Standards	1,430,600	
National Science Foundation 11 Skills Standards National Science Foundation SMARTT - Columbus State	1,505,303	
	86,441	
SBDC Federal 19/20 SBDC Federal 20/21	27,744 215,214	
SBDC Cares Act	66,000	
JLD (10% FWS Auth)	44,520	
Fed Emergency Grant Assistance	100,000	
IHI Emergency Relief Fund - Institution	1,000,000	
TWC - Waterworks Initiative	135,489	
Total Federal Grants	133,489	5,999,482
Total Pederal Grants		3,999,402
State Grants		
Texas Public Education Grant	1,978,000	
Texas Public Education Grant - Investment Interest	22,000	
Nursing Shortage Reduction 18/19	118,951	
Nursing Shortage Reduction 20/21	120,115	
Nursing Shortage Reduction over 70 17/18	42,741	
Nursing Shortage Reduction over 70 18/19	322,393	
Nursing Shortage Reduction over 70 19/20	290,000	
Nursing Shortage Reduction over 70 20/21	26,900	
SBDC State 19/20	32,824	
SBDC State 20/21	100,700	
Skills Development - Small Business Program	15,674	
TEOG RY (Texas Educational Opportunity Grants)	500,000	
TEOG IY (Texas Educational Opportunity Grants)	600,000	
College Access Loans	15,000	
College Readiness and Success Models Completion Funding	95,700	
Tower Quest Medical	109,090	
CBM Platform Forte NPIC	196,525	
Amphenol BBM et al. Total State Grants	662,779	5 240 202
Total State Grants		5,249,392
Private Grants		
Miscellaneous SBDC Community Reinvestment Grants	344	
SBDC Program Income	100,000	
State Farm - Veteran's Resource Center	15,007	
State Farm - Cybersecurity K-12 Summer Camp	15,000	
State Farm - Smart Money & Career Center	1,257	
State Farm - Student Advisor	2,217	
State Farm - Career Center 19/20	9,350	
State Farm - Career Center 20/21	21,037	
CE Community Reinvestment	5,324	
Total Private Grants		169,536

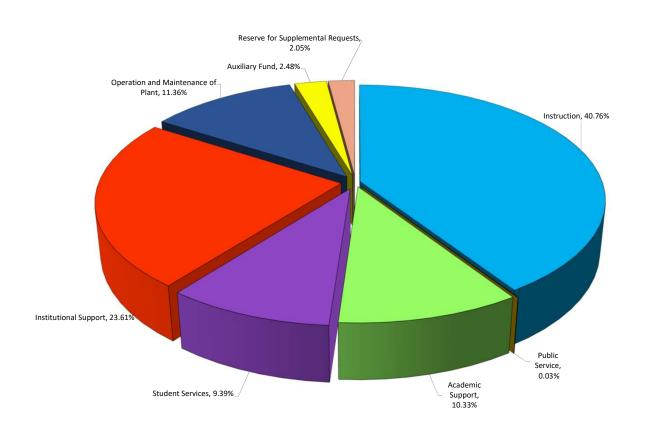
Total Grants 36,614,953

Collin County Community College District Revenue Summary Fiscal Year Ending August 31, 2021

State Allocation - On-behalf Benefits	8,984,595	8,984,595	
		0,701,373	8,984,595
Debt Service - General Obligation Bonds			0,201,020
Debt Service Taxes	3,478,309		
Debt Service Taxes - Prior Year	35,000		
Penalty and Interest - Current Year	7,000		
Penalty and Interest - Prior Year	8,000		
Investment Income	1,260,000		
		4,788,309	
Total Debt Service - General Obligation Bonds			4,788,309
Transfers			
Transfer in - Unrestricted to Stabilization and Startup Fund	25,000,000		
Transfer in - Unrestricted (SAFAC) to Auxiliary Fund	250,000		
Transfer in - Unrestricted to Grant Fund - Matching	118,706		
Transfer in - Unrestricted to Debt Service Fund	26,157,990		
Transfer in - Stabilization and Startup to Debt Service Fund	9,960,545		
Total Transfers		61,487,241	
		, ,	61,487,241
Grand Total Revenue			\$ 339,662,229



Collin County Community College District Unrestricted Funds Expense By Function Fiscal Year Ending August 31, 2021



	Fiscal Year 20-21	Percent of Budget
Instruction	\$ 94,196,866	40.76%
Public Service	58,859	0.03%
Academic Support	23,863,281	10.33%
Student Services	21,703,801	9.39%
Institutional Support	54,572,636	23.61%
Operation and Maintenance of Plant	26,255,444	11.36%
Auxiliary Fund	5,736,424	2.48%
Reserve for Supplemental Requests	4,731,058	2.05%
Total per Chart	 231,118,369	100.00%
Scholarship Allowances	 (8,000,000)	
Total Unrestricted Funds Expense	\$ 223,118,369	

Unrestricted Funds			
Instruction			
Credit	\$ 90,533,317		
Continuing Education	3,663,549		
Total Instruction		\$ 94,196,866	
Public Service		\$	94,196,866
Salaries	42,819		
Departmental Operating	16,040		
Total Public Service		58,859	
Academic Support			58,859
Credit			
Instructional Leadership	13,761,918		
Libraries	5,447,248		
Academic Support	2,869,703		
Honors Institute	183,232	22.262.101	
Total Academic Support - Credit		22,262,101	
Continuing Education			
Instructional Leadership	980,680		
Academic Support	620,500		
Total Academic Support - Continuing Education		1,601,180	
Total Academic Support			23,863,281
Student Services			
Admissions and Advising	15,969,452		
Student Financial Aid	3,176,103		
Student Activities	2,558,246		
Total Student Services		21,703,801	
			21,703,801
Institutional Support			
Information Technology/Telecommunications	13,118,000		
Business and Fiscal Management	11,243,012		
Executive Offices	6,724,033		
Campus Security	6,240,587		
External Relations/Development	3,852,917		
General College Human Resources	3,178,088		
Other General Institutional	2,923,536 1,813,558		
TIF Payments	1,496,287		
Grants Management	1,418,339		
Institutional Research	1,308,676		
Tax Appraisal/Collecting/Legal	1,174,005		
Government of Institution	81,598		
Total Institutional Support		54,572,636	
			54,572,636
Operation and Maintenance of Plant	A		
Plant Operations	24,571,062		
Grounds Maintenance Total Operation and Maintenance of Plant	1,684,382	26 255 444	
Total Operation and Maintenance of Plant		26,255,444	26,255,444
Scholarship Allowances			(8,000,000)
Auxiliary Fund			5,736,424

Reserve for Supplemental Requests		_	4,731,058
Total Unrestricted Funds			223,118,369
Restricted Funds			
Grants and Contracts	36,614,953		
State Allocation - On-behalf Benefits	8,984,595		
Debt Service - General Obligation Bonds	35,165,533		
2020 Limited Tax Bond Series	133,128,987		
Total Restricted Funds		213,894,068	
			213,894,068
Transfers			
Transfer out - Unrestricted to Stabilization and Startup Fund	25,000,000		
Transfer out - Unrestricted (SAFAC) to Auxiliary Fund	250,000		
Transfer out - Unrestricted to Grant Fund - Matching	118,706		
Transfer out - Unrestricted to Debt Service Fund	26,157,990		
Transfer out - Stabilization and Startup to Debt Service Fund	9,960,545		
Total Transfers	_	61,487,241	
			61,487,241
Subtotal Expenses			498,499,678
Other Adjustments			
Depreciation	16,630,452		
Bond Principal - General Obligation Bonds	(12,880,000)		
Capitalized Expenses - Operating	(5,011,337)		
Capitalized Expenses - Supplemental Requests	(1,621,093)		
Capitalized Expenses - 2020 Limited Tax Bond Series	(133,128,987)		
Total Other Adjustments		(136,010,965)	
Ü	•		(136,010,965)
Grand Total Expenses			362,488,713

and the district of Francis	Campus	Org	Salaries	Benefits	Operating Expenses	Capital	Total
estricted Funds Instruction							
Credit Campus Technology Services	McKinney	403500	\$ 578,071	\$ 90,641	\$ 26,000	s -	\$ 694,712
Campus Technology Services	Plano	403502	611,554	100,323	76,000	-	787,877
Campus Technology Services	CYC	403504	288,932	44,959	11,000	-	344,891
Campus Technology Services Campus Technology Services	Admin Frisco	403505 403506	262,436 480,762	38,028 73,439	1,581,350 51,000	-	1,881,814 605,201
Campus Technology Services Campus Technology Services	CHEC	403507	214,643	31,991	20,800	-	267,434
Campus Technology Services	Tech	403510	239,958	32,634	35,000	-	307,592
Campus Technology Services	Wylie	403512	150,572	13,571	35,000	-	199,143
Office - Provost - Reserve for Stabilization and Startup Office - Provost - Reserve for Stabilization and Startup	Farmersville Celina	450000 450006	424,427 85,760	132,080 25,105	4,560 5,511	-	561,067 116,376
SVP Campus Operations - Reserve for Stabilization and Startup	Admin	452105	65,700	25,105	500,000	-	500,000
SVP Campus Operations - Reserve for Part-time Faculty Salaries	Admin	452105	24,991,639	-	-	-	24,991,639
Communications	Plano	600002	84,771	12,167	1,900	-	98,838
Computer Science	Plano	600102	175,710 157,594	24,059 27,937	2,900 1,000	-	202,669 186,531
Computer Science Computer Science	Online Frisco	600103 600106	28,680	4,552	2,450	-	35,682
Computer Science	Wylie	600112	22,411	3,642	300	-	26,353
Education	McKinney	600200	48,887	8,658	1,100	-	58,645
Education	Plano	600202	134,636	21,513	3,150	-	159,299
Education Education	Frisco Wylie	600206 600212	86,802 28,847	13,377 6,002	300 4,050	-	100,479 38,899
Kinesiology	McKinney	600300	181,042	31,440	4,050	-	216,833
Kinesiology	Plano	600302	229,128	40,150	23,999	-	293,277
Kinesiology	Frisco	600306	104,951	22,172	4,150	-	131,273
Kinesiology	Wylie	600312	-	-	6,250	-	6,250
Engineering/Eng Field of Study Engineering/Eng Field of Study	Plano Frisco	600402 600406	13,996 37,088	2,373 6,289	1,700 1,700	-	18,069 45,077
Engineering/Eng Field of Study Engineering/Eng Field of Study	Tech	600410	121,596	20,874	14,050	-	156,520
Engineering/Eng Field of Study	Wylie	600412	-	,	7,700	-	7,700
Computer Maintenance	Frisco	600506	17,604	3,059	-	-	20,663
Foreign Languages	McKinney	600600		-	25	-	25
Foreign Languages	Plano	600602	244,957	43,943	2,620	-	291,520
Foreign Languages Foreign Languages	Frisco Wylie	600606 600612	118,591	19,088	300 700	-	137,979 700
Nutrition	McKinney	600700	_	_	25	-	25
Nutrition	Plano	600702	96,366	16,161	1,500	-	114,027
Nutrition	Frisco	600706	88,985	13,929	300	-	103,214
English	McKinney	600800	697,224	109,095	400	-	806,719
English English	Plano Frisco	600802 600806	1,960,191 1,132,193	330,413 197,532	23,300 7,000	-	2,313,904 1,336,725
English	Tech	600810	210,601	32,681	1,500	-	244,782
English	Wylie	600812	295,925	47,150	4,450	-	347,525
Speech	McKinney	600900	184,822	38,562	150	-	223,534
Speech	Plano	600902	371,747	57,951	3,300	-	432,998
Speech Speech	Frisco Tech	600906 600910	214,810 52,275	34,135 11,487	350 350	-	249,295 64,112
Speech	Wylie	600910	62,895	12,495	1,850		77,240
Writing Center	McKinney	601000	252,497	14,525	5,280	-	272,302
Writing Center	Plano	601002	379,699	18,623	35,330	-	433,652
Writing Center	Frisco	601006	173,315	6,218	4,890	-	184,423
Writing Center/Math Lab/ CAA Writing Center/Math Lab/ CAA	Tech Wylie	601010 601012	129,880 389,057	12,219 22,179	6,675 16,300	1,000	148,774 428,536
Biology	McKinney	601100	974,237	157,520	68,950	-	1,200,707
Biology	Plano	601102	1,343,445	203,293	155,957	-	1,702,695
Biology	Frisco	601106	1,104,846	180,466	91,100	-	1,376,412
Biology	Tech	601110	59,522	11,402	83,000	-	153,924
Biology Mathematics	Wylie McKinney	601112 601200	227,061 717,987	33,842 140,401	83,000 450	-	343,903 858,838
Mathematics	Plano	601202	1,566,827	267,893	17,361	_	1,852,081
Mathematics	Frisco	601206	995,263	177,580	4,000	-	1,176,843
Mathematics	Tech	601210	71,548	13,605	500	-	85,653
Mathematics Meth Loh	Wylie	601212	133,988	22,005	4,350	-	160,343
Math Lab Math Lab	McKinney Plano	601300 601302	180,754 528,823	4,488 33,312	1,680 1,500	-	186,922 563,635
Math Lab	Frisco	601302	257,334	23,992	3,850	-	285,176
Humanities	McKinney	601400	126,055	19,477	250	-	145,782
Humanities	Plano	601402	242,925	37,925	1,850	-	282,700
Humanities	Frisco	601406	164,288	25,646	925	-	190,859
Humanities Integrated Reading/Writing	Wylie McKinney	601412 601500	61,248 52,261	12,340 8,365	750 25	-	74,338 60,651
Integrated Reading/Writing	Plano	601502	221,793	41,854	2,700	_	266,347
Integrated Reading/Writing	Frisco	601506	148,786	25,035	950	-	174,771
Integrated Reading/Writing	Wylie	601512	53,295	11,583	1,300	-	66,178
Developmental - Math	McKinney	601600	291,640	51,549	200	-	343,389
Developmental - Math Developmental - Math	Plano Frisco	601602 601606	265,473 263,715	50,039 46,671	3,500 2,900	-	319,012 313,286
Developmental - Math	Wylie	601612	54,105	3,141	4,350	-	61,596
Developmental - ESL	Plano	601702	252,605	44,159	5,700	-	302,464
Philosophy	McKinney	601800	73,415	13,852	50	-	87,317
Philosophy	Plano	601802	133,867	24,084	1,750	-	159,701
	Frisco	601806	77,098	12,829	250	-	90,177
Philosophy	Wylie	601812 601900	302,863	47,354	600 26,060	-	600 376,277
Philosophy Philosophy				+/,554	20,000	-	
Philosophy Philosophy Chemistry	McKinney Plano			52.059		-	
Philosophy Philosophy	McKinney	601902 601906	385,455 313,800	52,059 53,546	51,225 27,565	-	488,739 394,911
Philosophy Philosophy Chemistry Chemistry Chemistry Chemistry Chemistry	McKinney Plano Frisco Wylie	601902 601906 601912	385,455 313,800 115,457	53,546 23,326	51,225 27,565 55,300	- - -	488,739 394,911 194,083
Philosophy Philosophy Chemistry Chemistry Chemistry Chemistry Geology	McKinney Plano Frisco Wylie McKinney	601902 601906 601912 602000	385,455 313,800 115,457 94,341	53,546 23,326 20,427	51,225 27,565 55,300 7,770	-	488,739 394,911 194,083 122,538
Philosophy Philosophy Chemistry Chemistry Chemistry Chemistry Chemistry	McKinney Plano Frisco Wylie	601902 601906 601912	385,455 313,800 115,457	53,546 23,326	51,225 27,565 55,300		488,739 394,911 194,083

Fiscal Year Ending August 31, 2021										
	Campus	Org	Salaries	Benefits	Operating Expenses	Capital	Total			
Geology	Wylie	602012	33,662	9,281	8,450	- Capitai	51,393			
Physics	McKinney	602100	102,580	20,407	7,355	-	130,342			
Physics	Plano	602102	324,052	55,856	21,800	-	401,708			
Physics	Frisco	602106	226,348	40,518	17,490	-	284,356			
Physics	Tech	602110	-	-	3,065	-	3,065			
Physics	Wylie	602112	86,600	6,063	9,250	-	101,913			
Psychology	McKinney	602200	170,167	36,635	400	-	207,202			
Psychology	Plano	602202	414,207	70,489	5,100	-	489,796			
Psychology Psychology	Frisco Tech	602206 602210	257,095 53,550	43,251 11,609	1,225 500	-	301,571 65,659			
Psychology	Wylie	602210	66,312	11,516	4,250	-	82,078			
Criminal Justice	McKinney	602300	44,391	3,518	1,525		49,434			
Criminal Justice	Plano	602302	41,424	7,363	1,100	_	49,887			
Criminal Justice	Online	602303	75,594	9,035	-,	_	84,629			
Criminal Justice	Frisco	602306	54,174	4,157	1,400	_	59,731			
Anthropology	Plano	602402	74,780	15,117	2,027	-	91,924			
Anthropology	Frisco	602406	-	-	50	-	50			
Economics	McKinney	602500	129,430	27,653	100	-	157,183			
Economics	Plano	602502	361,089	62,738	2,620	-	426,447			
Economics	Frisco	602506	257,849	46,378	1,250	-	305,477			
Economics	Tech	602510	67,470	10,749	300	-	78,519			
Economics	Wylie	602512	133,412	31,349	1,200	-	165,961			
Geography	Frisco	602606	249 147	67.114	150	-	150			
History	McKinney	602700	348,147	67,114	225	-	415,486			
History History	Plano Frisco	602702 602706	973,607 698,395	165,405 116,267	10,168 2,500	-	1,149,180 817,162			
History	Tech	602706	145,124	24,217	670	-	170,011			
History	Wylie	602712	125,082	15,472	6,800	-	147,354			
Political Science	McKinney	602800	280,361	52,172	200	-	332,733			
Political Science	Plano	602802	708,748	122,368	9,551	-	840,667			
Political Science	Frisco	602806	556,708	90,713	53,447	-	700,868			
Political Science	Rockwall ISD	602808	-	-	200	-	200			
Political Science	Tech	602810	71,709	11,096	450	-	83,255			
Political Science	Wylie	602812	148,707	26,083	8,300	-	183,090			
Sociology	McKinney	602900	80,282	12,831	50	-	93,163			
Sociology	Plano	602902	179,275	27,698	2,990	-	209,963			
Sociology	Frisco	602906	149,278	29,806	375	-	179,459			
Sociology	Wylie	602912	87,471	18,195	1,400	-	107,066			
Visual and Performing Arts Visual and Performing Arts	McKinney Plano	603000 603002	186,852	26,564	118 31,310	-	118 244,726			
Visual and Performing Arts Visual and Performing Arts	Frisco	603002	70,085	12,508	3,977	-	86,570			
Theater	Plano	603102	524,051	86,516	97,100	4,000	711,667			
Theater	Frisco	603106	10,410	1,481	200	-	12,091			
Photography	Plano	603202	254,973	42,573	30,750	_	328,296			
Photography	Frisco	603206	2,000	-	5,924	-	7,924			
Art	McKinney	603300	131,925	28,230	1,150	-	161,305			
Art	Plano	603302	754,788	104,418	82,512	15,500	957,218			
Art	Frisco	603306	212,977	33,606	14,441	-	261,024			
Art	Wylie	603312	92,220	12,443	48,400	12,000	165,063			
Music	McKinney	603400	144,202	29,351	400	-	173,953			
Music	Plano	603402	528,831	87,565	46,662	-	663,058			
Music Music	Frisco Wylie	603406 603412	138,453 71,062	27,393 10,632	2,400 31,800	-	168,246 113,494			
Audio Engineering	Plano	603502	296,573	47,358	13,442	3,500	360,873			
Audio Engineering	Frisco	603506	25,929	4,478	6,550	4,000	40,957			
American Sign Language	Plano	603602	157,231	14,249	1,050	-	172,530			
Child Development-Lab	Plano	603702	409,836	75,081	71,529	-	556,446			
Child Development	McKinney	603800	-	-	500	-	500			
Child Development	Plano	603802	242,471	36,915	11,950	-	291,336			
Child Development	Frisco	603806	-	-	1,700	-	1,700			
Child Development	Wylie	603812	28,847	6,002	-	-	34,849			
Real Estate	Online	603903	79,126	16,321	2.050	-	95,447			
Real Estate	Frisco	603906	38,138	6,797	2,050	4 000	46,985			
Culinary Arts Hospitality	Frisco Online	604006 604103	325,344 27,059	67,441 5,362	175,550	4,000	572,335 32,421			
Hospitality	Frisco	604106	84,109	16,970	3,300	-	104,379			
Hospitality	Wylie	604112		-	300	-	300			
Business Administration	Plano	604202	162,099	24,220	702	-	187,021			
Business Administration	Frisco	604206	87,552	17,194	215	-	104,961			
Business Administration	Wylie	604212	69,977	14,661	450	-	85,088			
Accounting	McKinney	604300	63,732	10,063	25	-	73,820			
Accounting	Plano	604302	240,570	35,607	2,560	-	278,737			
Accounting	Online	604303	2,588	38	-	-	2,626			
Accounting	Frisco	604306	66,749	10,363	500	-	77,612			
Accounting	Wylie	604312	25 207	2 505	1,800	-	1,800			
Marketing Marketing	Plano Online	604502 604503	25,307 92,602	2,595 13,492	900	-	28,802 106,094			
Office Systems Tech	Plano	604602	6,220	846	500	-	7,566			
Office Systems Tech	Online	604603	59,476	7,605	-	-	67,081			
Legal Assistant	Plano	604702	36,708	5,619	420	-	42,747			
Legal Assistant	Online	604703	72,903	13,529	-	-	86,432			
Legal Assistant	Frisco	604706	25,218	4,747	2,200	-	32,165			
E Business	Plano	604802	19,395	3,926		-	23,321			
E Business	Online	604803	126,583	24,660	-	-	151,243			
E Business	Frisco	604806	36,212	5,736	700	-	42,648			
Computer Network Tech	Plano	604902	56,554	10,166	-	-	66,720			
Computer Network Tech	Online	604903	83,442	14,374		-	97,816			
Computer Network Tech	Frisco	604906	161,863	28,799	25,350	-	216,012			
Computer Network Tech	Wylie	604912	47,525 6,500	8,523	700	-	56,048			
Information Tech Cisco	Plano	605002	6,500	-	700	-	7,200			


	Campus	Ora	Salaries	Benefits	Operating	Capital	Total
Info Tech Cisco CCNA	Campus Frisco	Org 605006	220,429	33,106	Expenses 2,600	- Capitai	256,135
Info Tech Cisco CCNA	Wylie	605012	51,025	8,523	300	-	59,848
Communication Design	McKinney	605100	300	3	-	-	303
Communication Design	Plano	605102	493,532	78,904	36,450	-	608,886
Communication Design	Frisco	605106	702 277	- 04.657	100	-	100
Fire Protection Tech RN Nursing	McKinney McKinney	605300 605400	793,377 1,936,529	94,657 253,621	260,000 300,625	-	1,148,034 2,490,775
Simulation Lab	McKinney	605500	486,406	44,787	183,592	-	714,785
Respiratory Therapy	McKinney	605600	421,975	54,464	55,560	-	531,999
Polysomnography	McKinney	605700	167,224	20,574	26,625	-	214,423
Diagnostic Medical Sonography	McKinney	605800	271,410	41,012	20,740	-	333,162
Physical Therapy Assistant	Tech	606010	85,091	14,122	21,250	-	120,463
Dental Hygiene	McKinney	606200	467,792	69,642	65,870	-	603,304
Emergency Medical Tech	McKinney	606300	830,414	101,063	107,270	-	1,038,747
Health Professions Pharmacy Tech	McKinney Tech	606400 606510	686,298 76,609	126,110 11,497	62,068 27,750	-	874,476 115,856
Health Information Management	McKinney	606800	199,129	33,027	14,943	_	247,099
Interpreter Education Program	Plano	606902	65,686	8,251	1,600	-	75,537
Biotechnology	Plano	607102	101,456	14,584	62,031	-	178,071
Electronic Engineering Tech	Tech	607210	104,033	16,969	22,700	-	143,702
Convergence Technology	Frisco	607306	6,600	-	1,300	-	7,900
Environmental Tech	McKinney	607400	48,482	6,694	3,990	-	59,166
Environmental Tech	Plano	607402	188,547	29,904	11,484	-	229,935
Environmental Tech	Frisco	607406	201,176	36,562	4,000	-	241,738
Environmental Tech Computer Information System	Wylie Plano	607412 607502	17,533	1,434	7,900 250	-	7,900 19,217
Computer Information System	Online	607503	184,042	32,567	230		216,609
Computer Information System Computer Information System	Frisco	607506	63,567	10,884	3,350	-	77,801
Management Development	McKinney	607600	46,070	4,380	300	-	50,750
Management Development	Plano	607602	50,587	9,104	300	-	59,991
Management Development	Online	607603	64,421	11,715	-	-	76,136
Management Development	Frisco	607606	43,639	5,653	2,275	-	51,567
CADD	Tech	607710	136,181	22,845	32,200	-	191,226
Interior / Comm Design	Frisco	607806	81,900	22,312	5,300	-	109,512
Surgical Tech - Central Sterile	McKinney	607900	367,653	57,736	33,899	10,400	469,688
Supply Chain Mgmt	Frisco	608006	53,550	11,609	2,250	-	67,409
HVAC	Tech	608110	227,574	36,530	102,700	-	366,804
Construction Management Welding Technology	Tech Tech	608210	240,688	41,521	86,950	-	369,159
Biomedical Equipment Technology	Tech	608410 608510	329,459 91,400	58,325 14,301	400,450 20,200	-	788,234 125,901
Electrical	Tech	608610	91,400	14,301	35,200		140,901
Plumbing	Tech	608710	91,400	14,301	35,200	_	140,901
Facilities Management	Tech	608810	91,400	12,996	30,200	-	134,596
Carpentry	Tech	608910	91,400	17,671	35,200	-	144,271
Automotive Technology	Tech	609010	392,574	77,151	299,200	-	768,925
Collision Technology	Tech	609110	233,198	31,759	227,100	-	492,057
RN-to-BSN Nursing	McKinney	609200	72,673	9,868	9,000	-	91,541
LVN Nursing	Tech	609310	116,667	21,949	8,500	-	147,116
LVN Nursing	Wylie Tech	609312	46,667	8,780	8,500 45,200	-	63,947
Industrial Automation Safety/Construction Lab	Tech	609510 609610	63,050 251,119	11,609 46,234	45,200 25,200	-	119,859 322,553
Cybersecurity	Online	609703	35,879	7,777	25,200		43,656
Cybersecurity	Frisco	609706	58,014	11,410	53,990	_	123,414
Cybersecurity - BAT	Frisco	609806	231,243	45,586	3,000	-	279,829
Insurance Management	Plano	609902	41,237	6,707	2,450	-	50,394
Sports & Recreation	Frisco	610006	68,500	9,440	2,400	-	80,340
Geospatial Information Systems	Frisco	610106	-	-	1,200	-	1,200
Agriculture	Wylie	610212	35,000	9,845	30,000	-	74,845
Vet Tech	Wylie	610312	104,745	22,538	53,250	-	180,533
Surgical Assisting	McKinney	610400	168,092	26,584	-	-	194,676
Welding Art	Tech	610510	3,500		61,950	-	65,450
Banking and Finance Banking and Finance	Plano	610602 610606	31,448 31,448	6,249 6,249	925 925	-	38,622 38,622
Cloud Computing	Frisco Frisco	610706	40,000	10,319	923		50,319
Total Credit	111500	010700	75,286,123	8,045,903	7,141,547	59,744	90,533,317
			-,,	- //	,,		,,- • ,
Continuing Education							
Corporate College	CYC	650105	5,136	-	271,050	-	276,186
CE Law Enforcement	McKinney	650205	701,536	91,809	176,011	-	969,356
Workforce - Skills Grant	CYC	650305	4,500	-	390,700	-	395,200
CE - Emergency Med Services	McKinney	650405	150.050	-	180	-	180
CE - Healthcare	McKinney	650505	172,056	29,551	312,250	-	513,857
CE-Veterinary Assistant CE - Fire Protection	McKinney McKinney	650605	120.000	1 740	8,450 27,381	-	8,450
CE- Fire Protection CE-Dental Assisting	McKinney McKinney	650705 650805	120,000 63,605	1,740 10,432	27,381 14,700	-	149,121 88,737
CE-Community & Prof Dev	CYC	650905	380,020	10,432	27,000	-	407,020
CE-Training Partners	CYC	651005	11,800	_	455,366	_	467,166
CE-Computers & Workforce	CYC	651105	375,276	_	13,000	-	388,276
Total Continuing Education			1,833,929	133,532	1,696,088		3,663,549
Instruction		-	77,120,052	8,179,435	8,837,635	59,744	94,196,866
Service							
CE-Srs Active in Learning (SAIL) Public Service	CYC	440105	42,819 42,819		16,040 16,040		58,859 58,859
emic Support							
edit Instructional Leadership							
Office - Provost	McKinney	450000	289,424	38,571	84,673	-	412,668
Office - Provost - Reserve for Stabilization and Startup	Farmersville	450000	429,161	99,864	270,959	-	799,984
			,				

	Campus	One	Salaries	Benefits	Operating	Comital	Total
Office - Provost	Plano	Org 450002	449,650	61,684	Expenses 185,502	Capital	696,836
Office - Provost	Frisco	450006	290,234	45,703	113,963	_	449,900
Office - Provost - Reserve for Stabilization and Startup	Celina	450006	394,212	115,402	275,342	-	784,956
Office - Provost	Tech	450010	287,915	44,517	116,400	-	448,832
Office - Provost	Wylie	450012	316,898	46,763	121,500	-	485,161
Academic Affairs Dean	McKinney	450300	250,723	32,720	29,921	-	313,364
Academic Affairs Dean	Plano	450302	488,207	76,919	72,463	-	637,589
Academic Affairs Dean Academic Affairs Dean	Frisco	450306	263,536	43,615 41,501	25,400 30,750	-	332,551 290,062
Academic Affairs Work Force Dean	Tech Wylie	450310 450312	217,811 310,891	63,462	54,250	-	428,603
Associate Dean	McKinney	450400	106,339	15,808	3,350		125,497
Associate Dean	Plano	450402	97,793	15,811	4,300	_	117,904
Associate Dean	Frisco	450406	111,097	7,223	3,800	-	122,120
Associate Dean	Tech	450410	93,184	15,374	2,850	-	111,408
Associate Dean	Wylie	450412	111,097	15,770	6,200	-	133,067
Associate Dean	McKinney	450500	94,817	12,990	3,350	-	111,157
Associate Dean	Plano	450502	99,241	10,375	4,300	-	113,916
Associate Dean	Frisco	450506	106,823	15,847	3,800	-	126,470
Workforce Dean	McKinney	450600	238,975	47,813	27,260	-	314,048
Workforce Dean	Plano	450602	352,565	61,193	69,057	-	482,815
Workforce Dean	Frisco	450606	376,108	62,991	28,633	-	467,732
Workforce Dean	Tech	450610	370,645	61,177	198,750	-	630,572
Associate Dean	McKinney	450700	99,241	13,353	3,350	-	115,944
Associate Dean	Plano	450702	106,211	15,552	3,750	-	125,513
Associate Dean	Frisco	450706	111,097	17,643	3,800	-	132,540
Associate Dean Associate Dean	Plano	450802 450806	99,241 94,279	18,022 12,686	3,750 4,000	-	121,013 110,965
HVAC/Welding Admin	Frisco Tech	450810	105,306	17,080	14,700	-	137,086
Associate Dean	Plano	450902	106,823	10,769	3,772		121,364
Associate Dean	Frisco	450906	111,211	14,694	4,000	_	129,905
Construction Admin	Tech	450910	124,747	26,575	14,700	_	166,022
Academic Affairs Dean	Plano	451002	230,058	35,961	75,255	_	341,274
Associate Dean	Frisco	451006	103,211	15,552	3,800	-	122,563
Auto & Collision Tech Admin	Tech	451010	118,772	24,214	14,700	-	157,686
Associate Dean	Plano	451102	96,518	15,927	4,100	-	116,545
Collegiate Academies	Frisco	451106	85,038	14,306	3,500	-	102,844
EET/Biomedical Admin	Tech	451110	99,919	14,145	14,700	-	128,764
Associate Dean	Plano	451202	103,211	18,348	4,100	-	125,659
Collegiate Academies	Plano	451402	93,403	7,661	3,500	-	104,564
Associate Dean	Plano	451602	103,211	13,797	4,100	-	121,108
Dean - Nursing	McKinney	451700	332,491	59,207	24,825	-	416,523
RN Nursing Admin	McKinney	451800	105,445	15,156	3,875	-	124,476
Weekend College RN to BSN Nursing	Admin McKinney	451805 451900	241,719 105,445	28,988	9,200 3,875	-	279,907 123,182
HSA - Director	Plano ISD	451900	90,056	13,862 17,269	7,875	-	115,200
SVP Campus Operations	Admin	452105	358,866	44,898	104,500		508,264
Vet Tech Admin	Wylie	452212	156,254	22,896	11,200	_	190,350
Agriculture Admin	Wylie	452312	86,260	9,688	7,000	_	102,948
LVN Nursing	McKinney	452400	88,502	13,626	3,500	-	105,628
Cybersecurity Admin	Frisco	452806	88,501	13,778	4,400	-	106,679
Total Instructional Leadership - Credit		_	9,792,382	1,598,746	2,100,600	-	13,491,728
Libraries							
Library	McKinney	451500	599,188	77,671	172,938	96,000	945,797
Library	Plano	451502	982,080	141,085	375,500	172,000	1,670,665
Library Technical Services	Plano	451505	260,074	44,808	107,284	-	412,166
Library	Frisco	451506	698,006	118,774	234,660	94,093	1,145,533
Library	Tech	451510	237,160	29,553	147,800	12,000	426,513
Library	Wylie	451512	519,103	75,821	141,650	110,000	846,574
Total Libraries - Credit			3,295,611	487,712	1,179,832	484,093	5,447,248
Academic Support							
Collin Higher Education Center	Admin	450007	182,540	20,390	13,069		215,999
Instructional Office	McKinney	450100	95,302	19,603	3,025	_	117,930
Instructional Office	Plano	450102	125,972	21,295	15,320	-	162,587
e-Learning Centers	Admin	450103	1,257,277	198,296	66,932	-	1,522,505
Instructional Office	Frisco	450106	156,633	32,253	7,612	-	196,498
Instructional Office	Tech	450110	39,956	9,756	9,450	-	59,162
Instructional Office	Wylie	450112	84,087	18,811	6,450	-	109,348
Business & Community Outreach	Admin	451302	131,391	9,617	35,375	-	176,383
Makerspace	McKinney	451520	58,117	7,265	21,500	-	86,882
Makerspace	Plano	451522	47,145	7,124	39,050	-	93,319
Makerspace	Frisco	451526	52,449	9,540	28,000	-	89,989
Assoc Provost-Instruction	Admin	452007	246,383	36,410	26,498		309,291
Total Academic Support - Credit			2,477,252	390,360	272,281	-	3,139,893
T Total							
Honors Institute Honors & CSCE	MaVinnar-	450200	7 500		11.015		18,515
Honors & CSCE Honors & CSCE	McKinney Plano	450200 450202	7,500 20,683	-	11,015 28,000	-	18,515 48,683
Honors & CSCE Honors & CSCE	Frisco	450202	44,734	9,753	22,267	-	76,754
Honors & CSCE Honors & CSCE	Wylie	450212	19,780	,,133 -	19,500	-	39,280
Total Honors Institute - Credit	w ync	430212	92,697	9,753	80,782		183,232
otal Academic Support - Credit		-	15,657,942	2,486,571	3,633,495	484,093	22,262,101
ontinuing Education			,,	2,100,071	2,000,170	.0.,000	,,101
Instructional Leadership							
Instructional Leadership Corporate College Admin	CYC	470005	375,168	59,276	7,500	-	441,944
	CYC McKinney	470005 470205	375,168 96,149	59,276 12,088	5,050	-	441,944 113,287
Corporate College Admin						- - -	

	Campus	Org	Salaries	Benefits	Operating Expenses	Capital	Total
Academic Support	orro	450405	440.450	== 00=	20.500		***
Workforce & Economic Devt Workforce - Skills Grant	CYC CYC	470105 470305	440,159 63,744	75,907 13,240	20,700 6,750	-	536,766 83,734
Total Academic Support - Continuing Education	CIC	470303	503,903	89,147	27,450		620,500
Total Academic Support - Continuing Education		-	1,250,546	188,534	162,100	-	1,601,180
Total Academic Support			16,908,488	2,675,105	3,795,595	484,093	23,863,281
Student Services							
Admissions and Advising							
Dean of Student & Enroll Svcs	McKinney	420000	228,489	42,290	61,194	-	331,973
Dean of Student & Enroll Svcs	Plano	420002	150,912	22,758	22,312	-	195,982
Dean of Student & Enroll Svcs Rockwall Higher Ed Center	Frisco Rockwall ISD	420006 420008	211,052 78,025	30,179 10,770	15,225 92,617	-	256,456 181,412
Dean of Student & Enroll Svcs	Tech	420010	134,969	21,966	9,150	-	166,085
Dean of Student & Enroll Svcs	Wylie	420012	166,755	24,957	11,750	-	203,462
Associate Dean Student & Enroll Svs	McKinney	420100	95,727	10,193	1,500	-	107,420
Associate Dean Student & Enroll Svs Dean of Students	Plano Admin	420102 420105	142,608 660,481	22,123 101,604	34,104	-	164,731 796,189
Associate Dean Student & Enroll Sys	Frisco	420103	95,727	12,066	5,800		113,593
Admissions & Advising	McKinney	420200	457,351	73,166	10,903	-	541,420
Admissions & Advising	Plano	420202	952,598	155,295	31,304	-	1,139,197
Access	Admin	420205	1,386,313	168,483	101,212	6,000	1,662,008
Admissions & Advising Admissions & Advising	Frisco Tech	420206 420210	542,974 267,077	83,616 32,324	14,741 14,750	-	641,331 314,151
Admissions & Advising Admissions & Advising	Wylie	420210	322,653	51,583	8,200	-	382,436
Testing & Assessment	McKinney	420300	183,290	24,814	4,251	-	212,355
Testing & Assessment	Plano	420302	324,697	62,943	37,920	-	425,560
Counseling	Admin	420305	762,089	129,510	43,792	-	935,391
Testing & Assessment	Frisco	420306	184,572	25,247	41,934	-	251,753
Testing & Assessment Testing & Assessment	Tech Wylie	420310 420312	166,410 171,001	27,998 28,024	6,500 18,850		200,908 217,875
Associate Dean Student & Enroll Svs	Plano	420402	91,376	14,013	763	-	106,152
Registration and Records	Admin	420405	1,777,856	293,705	320,557	-	2,392,118
Programs for New Students	Admin	420505	37,500	-	65,379	-	102,879
Admissions and Records - CE	CYC	420605	192,339	22,511	6,300	-	221,150
Career Services Career Services	McKinney Plano	420700 420702	27,595 78,664	256 8,079	3,608 10,224	-	31,459 96,967
Career Services	CYC	420702	130,817	24,224	4,750	-	159,791
Dual Credit	Admin	420705	1,625,010	264,939	143,007	-	2,032,956
Career Services	Frisco	420706	27,500	240	2,650	-	30,390
Career Services	Tech	420710	97,225	11,282	7,000	-	115,507
Career Services	Wylie	420712	65,272	10,889	2,400	-	78,561
District Student & Enroll Svcs Office - Provost - Reserve for Stabilization and Startup	Admin Farmersville	421505 450000	124,884 400,554	17,329 93,207	5,000 19,563	-	147,213 513,324
Office - Provost - Reserve for Stabilization and Startup	Celina	450006	367,936	107,710	23,651	-	499,297
Total Admissions and Advising			12,730,298	2,030,293	1,202,861	6,000	15,969,452
Student Financial Aid Financial Aid	A donin	420805	2.160.068	339,845	238,427		2 747 240
Call Center	Admin Admin	420905	2,169,068 218,902	37,681	172,180	-	2,747,340 428,763
Total Student Financial Aid		.20703	2,387,970	377,526	410,607	-	3,176,103
Student Activities		420005	97.691	16.001	2 225		107.707
Intramurals/Athletics/Fitness Intramural/Fitness	Admin McKinney	420005 420500	87,681 134,085	16,881 14,053	3,225 1,480	-	107,787 149,618
Intramural/Fitness	Plano	420502	59,000	363	18,088	-	77,451
Intramural/Fitness	Frisco	420506	128,650	10,945	6,072	-	145,667
Intramural/Fitness	Wylie	420512	129,300	17,196	500	-	146,996
Student Engagement	McKinney	420600	114,172	13,791	7,160	-	135,123
Student Engagement Student Engagement	Plano Frisco	420602 420606	145,754 162,416	19,292 22,399	14,000 8,178	-	179,046 192,993
Student Engagement Student Engagement	Tech	420610	25,000	22,399	12,500		37,500
Student Engagement	Wylie	420612	70,247	11,285	7,150	-	88,682
SAFAC-Student Activities	Admin	880005	-	-	825,419	-	825,419
SAFAC-Fine Arts Fund	Admin	880006	1,200	-	58,800	-	60,000
SAFAC Publical Institute Learne March Trial	Admin	880007	-	-	58,900 29,087	-	58,900
SAFAC-Political Justice League/Mock Trial SAFAC-Plano Biennial Event-SpringFest	Admin Plano	880010 880012	-	-	13,000	-	29,087 13,000
SAFAC-Veterans Week-Frisco	Frisco	880013	-	_	5,560	-	5,560
SAFAC-Veterans Early Registration	Admin	880014	-	-	6,183	-	6,183
SAFAC-Hispanic Heritage Month	Admin	880015	-	-	5,682	-	5,682
SAFAC-Rockin the Ridge	Frisco	880016	-	-	11,600	-	11,600
SAFAC-KIP SAFAC-Natl Student Employ Wk	Admin Admin	880017 880018	-	-	2,560 5,000	-	2,560 5,000
SAFAC-Wild West at the Park	McKinney	880019	-	-	5,000		5,000
SAFAC-Open Doors Open Minds	Admin	880020	-	-	8,000	-	8,000
SAFAC-Military Ball	Admin	880021	-	-	14,366	-	14,366
SAFAC-Dignity Initiative	Admin	880022	-	-	19,000	-	19,000
SAFAC-African American Hist Month SAFAC-Gamma Alpha Epsilon	Admin	880023 880024	-	-	20,000 36,681	-	20,000 36,681
SAFAC-Gamma Alpna Epsilon SAFAC-Respiratory Care Club	Admin McKinney	880024 880025	-	-	15,000	-	15,000
SAFAC-TX Ctr for Working Class	Admin	880026	-	-	5,525	-	5,525
SAFAC-Intramurals	Admin	880027	-	-	46,000	-	46,000
SAFAC-Health & Safety Fair	Admin	880028	-	-	4,890	-	4,890
SAFAC-Holocaust Remembrance Day-Frisco	Frisco	880029	-	-	4,236	-	4,236
SAFAC Vatarans Week McKinney	McKinney	880030	-	-	25,000	-	25,000
SAFAC-Veterans Week-McKinney SAFAC-Veterans Week-Plano Tech Wylie	McKinney Admin	880033 880034	-	-	7,050 5,764	-	7,050 5,764
SAFAC-Veteralis week-rano reen wyne SAFAC-Presidential Debates	Admin	880035	-	-	1,000	-	1,000

	_	_			Operating		
SAFAC-Automotive Technology	Campus Tech	Org 880036	Salaries	Benefits	Expenses 2,000	Capital	7otal 2,000
SAFAC-Automotive Technology SAFAC-Collision Technology	Tech	880037	-	-	2,000	-	2,000
SAFAC-Book in Common	Admin	880038	-	-	9,740	-	9,740
SAFAC-Political Science Wylie	Wylie	880039	-	-	2,000	-	2,000
SAFAC-Architecture/Construction	Tech	880040	-	-	10,350	-	10,350
SAFAC-FLEXTech Apprenticeship Grant Program	Admin	880041	-	-	500	-	500
SAFAC Out Property Investigation	Amin	880042	-	-	2,000	-	2,000
SAFAC-Quest Research Journal SAFAC-Student Employment Job Fair	Admin Admin	880043 880044	-	-	9,376 5,000	-	9,376 5,000
SAFAC-Student Employment 700 Fair SAFAC-Mindfulness Committee	Admin	880045		-	13,914	-	13,914
Total Student Activities			1,057,505	126,205	1,374,536		2,558,246
Total Student Services		_	16,175,773	2,534,024	2,988,004	6,000	21,703,801
			,,	_,	_,,	-,	,,
Institutional Support							
Information Technology Tech Services Strategic Initiatives	Admin	401405	767,905	121,530	136,495		1,025,930
Technology Services - CIO	Admin	401705	230,286	32,251	591,019	-	853,556
Tech Services - Software Support	Admin	401805	1,600,672	243,015	119,150	-	1,962,837
Chief Information Security Officer	Admin	401905	1,078,092	174,520	3,149,427	-	4,402,039
Chief Innovation Officer	Admin	403105	265,645	28,054	57,000	-	350,699
Tech Services Project Mgmt	Admin	403905	110,900	15,539	13,500		139,939
Workday Tetal Information Technology	Admin	404205	4,053,500	614,909	4,066,591	4,383,000 4,383,000	4,383,000 13,118,000
Total Information Technology			4,055,500	614,909	4,066,591	4,383,000	13,118,000
Business and Fiscal Management Chief Financial Officer	Admin	402105	284,359	35,255	3,131,464	22,500	3,473,578
Chief Financial Officer - Salary Reserves	Admin	402105	2,000,000	33,233	3,131,404	22,300	2,000,000
Financial Services	Admin	402505	3,232,672	550,059	822,552	-	4,605,283
Purchasing	Admin	402705	784,833	134,468	244,850	<u> </u>	1,164,151
Total Business and Fiscal Management		_	6,301,864	719,782	4,198,866	22,500	11,243,012
Executive Offices							
District President	Admin	400005	586,959	96,171	3,161,215	-	3,844,345
Internal Auditing	Admin	400305	136,691	18,321	10,000	-	165,012
Executive Vice President	Admin	400505	340,349	43,428	514,057	-	897,834
Chief Student Success Officer VP Student and Enroll Svcs	Admin Admin	400805 401305	184,926 266,579	19,813 36,164	5,974 204,972	-	210,713 507,715
Chief of Staff	Admin	401505	296,430	41,280	177,004	-	514,714
Academic Affairs	Admin	403705	313,476	42,107	19,500	-	375,083
General Counsel	Admin	403805	179,408	19,209	10,000	<u> </u>	208,617
Total Executive Offices			2,304,818	316,493	4,102,722	-	6,724,033
Campus Security							
Police Department	Admin	402805	4,753,433	804,222	470,946	-	6,028,601
Emergency Management	Admin	403305 _	141,631	19,355	51,000		211,986
Total Campus Security			4,895,064	823,577	521,946	-	6,240,587
External Relations/Development							
External Relations	Admin	402905	1,122,140	180,633	1,980,430	-	3,283,203
Development Office	Admin	403005	402,673	60,452 241,085	106,589		3,852,917
Total External Relations/Development			1,524,813	ŕ	2,087,019	-	
General College	Admin	402205	-	1,402,000	1,776,088	-	3,178,088
Human Resources	Admin	402005	1,927,441	518,962	477,133	-	2,923,536
Other General Institutional							
Faculty Council	Admin	400405	-		7,000	-	7,000
COE/Faculty Development Sacs Accreditation	Admin	400605 401105	170,969	11,313	341,662 27,730	-	523,944 27,730
Sacs Accreditation Curriculum	Admin Admin	401103	253,628	39,046	15,750	_	308,424
Mail Services	Admin	402605	83,973	17,046	19,474	_	120,493
QEP - SACS	Admin	403205	79,138	9,877	57,800	-	146,815
Wellness	Admin	405002	36,788	374	1,500	-	38,662
Office - Provost - Reserve for Stabilization and Startup	Farmersville	450000	253,353	58,954	12,374	-	324,681
Office - Provost - Reserve for Stabilization and Startup Total Other General Institutional	Celina	450006 _	232,723 1,110,572	68,128 204,738	14,958 498,248		315,809 1,813,558
TIF Payments	Admin	402305	-		1,496,287		1,496,287
			226.166			_	
Grants Management	Admin	401005	326,166	60,073	1,032,100	-	1,418,339
Institutional Research	Admin	401605	805,777	123,463	379,436	-	1,308,676
Tax Appraisal/Collecting/Legal	Admin	402305	-	-	1,174,005	-	1,174,005
Government of Institution	Admin	400105	36,360	5,038	40,200	-	81,598
Total Institutional Support		_	23,286,375	5,030,120	21,850,641	4,405,500	54,572,636
Operation and Maintenance of Plant							
Plant Operations							
Office - Provost - Reserve for Stabilization and Startup	Farmersville	450000	195,410	45,471	509,544	-	750,425
Office - Provost - Reserve for Stabilization and Startup	Celina	450006	179,498	52,546	511,538	-	743,582
Physical Plant Support Svcs	McKinney	460000	658,621	186,767	1,900,089	30,000	2,775,477
Physical Plant Support Svcs Physical Plant Support Svcs	Plano CYC	460002 460004	852,858 256,885	270,681 79,752	2,524,268 437,146	-	3,647,807 773,783
Facilities Administration	Admin	460004	304,295	50,215	4,207,705	-	4,562,215
Physical Plant Support Svcs	Frisco	460006	786,960	233,890	2,258,840	-	3,279,690
• ••							

					Operating		
	Campus	Org	Salaries	Benefits	Expenses	Capital	Total
Physical Plant Support Svcs	CHEC	460007	212,775	65,458	632,337	-	910,570
Physical Plant Support Svcs	Tech	460010	495,707	161,703	2,172,582	-	2,829,992
Physical Plant Support Svcs	McKinney	460011	183,083	56,428	771,850	26,000	1,037,361
Physical Plant Support Svcs	Wylie	460012	552,246	178,563	1,884,800	-	2,615,609
Facilities Operations	Admin	460305	318,328	80,406	5,000	-	403,734
Maintenance	Admin	460505	176,260	61,557	3,000	-	240,817
Total Plant Operations			5,172,926	1,523,437	17,818,699	56,000	24,571,062
Grounds Maintenance	McKinney	460205	441,985	145,840	1,096,557	-	1,684,382
Total Operations and Maintenance of Plant			5,614,911	1,669,277	18,915,256	56,000	26,255,444
Scholarship Allowances	Admin	402205	-	-	(8,000,000)	-	(8,000,000)
Auxiliary Fund	Admin	310010	1,556,259	370,732	3,808,433	1,000	5,736,424
Reserve for Supplemental Requests	Admin	480005	-	-	4,731,058	-	4,731,058
Total Unrestricted Funds			140,704,677	20,458,693	56,942,662	5,012,337	223,118,369
Restricted Funds							
Grants and Contracts	Admin	700000	2,110,807	504,017	33,557,609	442,520	36,614,953
State Allocation - On-behalf Benefits	Admin	445005	-	8,984,595	_	_	8,984,595
Debt Service - General Obligation	Admin	940100	-	-	35,165,533	-	35,165,533
2020 Limited Tax Bond Series	Admin	910102	-	-	117,622	133,011,365	133,128,987
Total Restricted Funds			2,110,807	9,488,612	68,840,764	133,453,885	213,894,068
Transfers							
Transfer out - Unrestricted to Stabilization and Startup Fund	Admin	480005	-	-	25,000,000	-	25,000,000
Transfer out - Unrestricted (SAFAC) to Auxiliary Fund	Admin	480005	-	-	250,000	-	250,000
Transfer out - Unrestricted to Grant Fund - Matching	Admin	480005	-	-	118,706	-	118,706
Transfer out - Unrestricted to Debt Service Fund	Admin	480005	-	-	26,157,990	-	26,157,990
Transfer out - Stabilization and Startup to Debt Service Fund	Admin	480005	-	-	9,960,545	-	9,960,545
Total Transfers			-	-	61,487,241	-	61,487,241
Other Adjustments							
Depreciation	Admin	402205	-	-	16,630,452	-	16,630,452
Bond Principal - General Obligation Bonds	Admin	940100	-	-	(12,880,000)	-	(12,880,000)
Capitalized Expenses - Operating	-	-	-	-		(5,011,337)	(5,011,337)
Capitalized Expenses - Supplemental Requests	-	-	-	-	-	(1,621,093)	(1,621,093)
Capitalized Expenses - 2020 Limited Tax Bond Series	Admin	910102				(133,128,987)	(133,128,987)
Total Other Adjustments			-	-	3,750,452	(139,761,417)	(136,010,965)
Grand Total Expenses			\$ 142,815,484	\$ 29,947,305	\$ 191,021,119	\$ (1,295,195)	\$ 362,488,713



Collin County Community College District Leadership Unit Expense Summary Fiscal Year Ending August 31, 2021

		Cı			
Leadership Unit	Salaries	Benefits	Operating	Capital	Total
District President	\$ 5,513,443	\$ 923,752	\$ 3,689,361	\$ -	\$ 10,126,556
Executive Vice President	481,980	62,783	592,787	-	1,137,550
Chief Student Success Officer	1,809,936	284,752	148,981	-	2,243,669
VP Student and Enrollment Services VP Institutional Research	14,102,218 805,777	2,103,179 123,463	2,949,513 379,436	6,000	19,160,910 1,308,676
VP Academic Affairs	1,075,165	147,830	132,617	-	1,355,612
Senior VP Campus Operations	25,521,474	56,211	446,162	_	26,023,847
VP/Provost, McKinney Campus	16,586,250	2,476,890	2,276,875	106,400	21,446,415
VP/Provost, Plano Campus	20,300,062	3,151,331	1,913,389	204,344	25,569,126
VP/Provost, Frisco Campus	14,559,908	2,409,927	1,063,269	98,093	18,131,197
VP/Provost, Technical Campus and Courtyard Center	7,550,164	1,127,837	4,517,541	12,000	13,207,542
VP/Provost, Wylie Campus VP Advancement	4,187,370 402,673	652,124 60,452	865,517 106,589	123,000	5,828,011 569,714
VP External Relations and Governmental Affairs	1,122,140	180,633	1,980,430	-	3,283,203
Chief Financial Officer	6,301,864	2,121,782	8,645,246	4,405,500	21,474,392
Chief of Staff	296,430	41,280	177,004	-	514,714
Chief Human Resources Officer	1,927,441	518,962	477,133	-	2,923,536
Chief Innovation Officer	8,137,705	1,238,791	5,969,673	-	15,346,169
General Counsel VP Facilities and Construction	179,408	19,209	10,000	- -	208,617
Total	5,323,976 \$ 136,185,384	1,588,306 \$ 19,289,494	\$ 54,255,171	\$ 56,000 \$ 5,011,337	\$ 214,741,386
Total	3 130,163,364	3 17,207,474	3 34,233,171	3,011,557	3 214,741,360
		Stab	ilization and Startup	Fund	
Leadership Unit	Salaries	Benefits	Operating	Capital	Total
a : 170 a			500.000		
Senior VP Campus Operations	\$ - 1,702,905	\$ - 429,576	\$ 500,000 817,000	\$ -	\$ 500,000 2,949,481
VP/Provost, McKinney Campus (Farmersville Reserve) VP/Provost, Frisco Campus (Celina Reserve)	1,260,129	368,891	831,000	-	2,460,020
Total	\$ 2,963,034	\$ 798,467	\$ 2,148,000	<u> </u>	\$ 5,909,501
	Scholarship Allowances		Auxili	ary Fund	
Leadershin Unit	Allowances	Salaries		•	Total
Leadership Unit	Allowances Total	Salaries	Benefits	Operating	Total
Chief Student Success Officer	Allowances	\$ 251,644	Benefits	Operating \$ 538,900	\$ 866,403
Chief Student Success Officer VP Student and Enrollment Services	Allowances Total	\$ 251,644 234,924	Benefits \$ 75,859 38,190	Operating \$ 538,900 581,560	\$ 866,403 854,674
Chief Student Success Officer VP Student and Enrollment Services Chief Financial Officer	Allowances Total	\$ 251,644 234,924 979,289	Benefits \$ 75,859 38,190 235,056	Operating \$ 538,900 581,560 2,038,973	\$ 866,403 854,674 3,253,318
Chief Student Success Officer VP Student and Enrollment Services	Allowances Total	\$ 251,644 234,924	Benefits \$ 75,859 38,190	Operating \$ 538,900 581,560	\$ 866,403 854,674
Chief Student Success Officer VP Student and Enrollment Services Chief Financial Officer VP Facilities and Construction	**Total** \$	\$ 251,644 234,924 979,289 90,402	Benefits \$ 75,859 38,190 235,056 21,627	Operating \$ 538,900 581,560 2,038,973 650,000	\$ 866,403 854,674 3,253,318 762,029
Chief Student Success Officer VP Student and Enrollment Services Chief Financial Officer VP Facilities and Construction	Allowances Total	\$ 251,644 234,924 979,289 90,402 \$ 1,556,259	Benefits	Operating \$ 538,900	\$ 866,403 854,674 3,253,318 762,029
Chief Student Success Officer VP Student and Enrollment Services Chief Financial Officer VP Facilities and Construction Total	Total	\$ 251,644 234,924 979,289 90,402 \$ 1,556,259 2020 Bond Fund	Benefits	Operating \$ 538,900	\$ 866,403 854,674 3,253,318 762,029 \$ 5,736,424
Chief Student Success Officer VP Student and Enrollment Services Chief Financial Officer VP Facilities and Construction Total Leadership Unit	Total \$ - (8,000,000) - \$ (8,000,000) Reserve for Supplemental Total	\$ 251,644 234,924 979,289 90,402 \$ 1,556,259	Benefits	Operating \$ 538,900	\$ 866,403 854,674 3,253,318 762,029 \$ 5,736,424 Grand Total
Chief Student Success Officer VP Student and Enrollment Services Chief Financial Officer VP Facilities and Construction Total Leadership Unit District President	Total	\$ 251,644 234,924 979,289 90,402 \$ 1,556,259 2020 Bond Fund	Benefits	Operating \$ 538,900	\$ 866,403 854,674 3,253,318 762,029 \$ 5,736,424 Grand Total \$ 10,547,681
Chief Student Success Officer VP Student and Enrollment Services Chief Financial Officer VP Facilities and Construction Total Leadership Unit District President Executive Vice President	Total \$	\$ 251,644 234,924 979,289 90,402 \$ 1,556,259 2020 Bond Fund	Benefits	Operating \$ 538,900	\$ 866,403 854,674 3,253,318 762,029 \$ 5,736,424 Grand Total \$ 10,547,681 1,137,550
Chief Student Success Officer VP Student and Enrollment Services Chief Financial Officer VP Facilities and Construction Total Leadership Unit District President Executive Vice President Chief Student Success Officer	Total \$	\$ 251,644 234,924 979,289 90,402 \$ 1,556,259 2020 Bond Fund	Benefits	Operating \$ 538,900	\$ 866,403 854,674 3,253,318 762,029 \$ 5,736,424 Grand Total \$ 10,547,681 1,137,550 3,370,072
Chief Student Success Officer VP Student and Enrollment Services Chief Financial Officer VP Facilities and Construction Total Leadership Unit District President Executive Vice President	Total \$	\$ 251,644 234,924 979,289 90,402 \$ 1,556,259 2020 Bond Fund	Benefits	Operating \$ 538,900	\$ 866,403 854,674 3,253,318 762,029 \$ 5,736,424 Grand Total \$ 10,547,681 1,137,550
Chief Student Success Officer VP Student and Enrollment Services Chief Financial Officer VP Facilities and Construction Total Leadership Unit District President Executive Vice President Chief Student Success Officer VP Student and Enrollment Services	Total \$	\$ 251,644 234,924 979,289 90,402 \$ 1,556,259 2020 Bond Fund	Benefits	Operating \$ 538,900	\$ 866,403 854,674 3,253,318 762,029 \$ 5,736,424 Grand Total \$ 10,547,681 1,137,550 3,370,072 20,143,971
Chief Student Success Officer VP Student and Enrollment Services Chief Financial Officer VP Facilities and Construction Total Leadership Unit District President Executive Vice President Chief Student Success Officer VP Student and Enrollment Services VP Institutional Research VP Academic Affairs Senior VP Campus Operations	Total \$	\$ 251,644 234,924 979,289 90,402 \$ 1,556,259 2020 Bond Fund	Benefits	Operating	\$ 866,403 854,674 3,253,318 762,029 \$ 5,736,424 Grand Total \$ 10,547,681 1,137,550 3,370,072 20,143,971 1,308,676 1,355,612 26,523,847
Chief Student Success Officer VP Student and Enrollment Services Chief Financial Officer VP Facilities and Construction Total Leadership Unit District President Executive Vice President Chief Student Success Officer VP Student and Enrollment Services VP Institutional Research VP Academic Affairs Senior VP Campus Operations VP/Provost, McKinney Campus	Total S (8,000,000) S	\$ 251,644 234,924 979,289 90,402 \$ 1,556,259 2020 Bond Fund	Benefits	Operating	\$ 866,403 854,674 3,253,318 762,029 \$ 5,736,424 Grand Total \$ 10,547,681 1,137,550 3,370,072 20,143,971 1,308,676 1,355,612 26,523,847 24,618,158
Chief Student Success Officer VP Student and Enrollment Services Chief Financial Officer VP Facilities and Construction Total Leadership Unit District President Executive Vice President Chief Student Success Officer VP Student and Enrollment Services VP Institutional Research VP Academic Affairs Senior VP Campus Operations VP/Provost, McKinney Campus VP/Provost, Plano Campus	Total S	\$ 251,644 234,924 979,289 90,402 \$ 1,556,259 2020 Bond Fund	Benefits	Operating	\$ 866,403 854,674 3,253,318 762,029 \$ 5,736,424 Grand Total \$ 10,547,681 1,137,550 3,370,072 20,143,971 1,308,676 1,355,612 26,523,847 24,618,158 25,718,186
Chief Student Success Officer VP Student and Enrollment Services Chief Financial Officer VP Facilities and Construction Total Leadership Unit District President Executive Vice President Chief Student Success Officer VP Student and Enrollment Services VP Institutional Research VP Academic Affairs Senior VP Campus Operations VP/Provost, McKinney Campus VP/Provost, Plano Campus VP/Provost, Frisco Campus VP/Provost, Frisco Campus	Total \$	\$ 251,644 234,924 979,289 90,402 \$ 1,556,259	Benefits	Operating	\$ 866,403 854,674 3,253,318 762,029 \$ 5,736,424 Grand Total \$ 10,547,681 1,137,550 3,370,072 20,143,971 1,308,676 1,355,612 26,523,847 24,618,158 25,718,186 20,608,843
Chief Student Success Officer VP Student and Enrollment Services Chief Financial Officer VP Facilities and Construction Total Leadership Unit District President Executive Vice President Chief Student Success Officer VP Student and Enrollment Services VP Institutional Research VP Academic Affairs Senior VP Campus Operations VP/Provost, McKinney Campus VP/Provost, Plano Campus	Total S	\$ 251,644 234,924 979,289 90,402 \$ 1,556,259	Benefits	Operating	\$ 866,403 854,674 3,253,318 762,029 \$ 5,736,424 Grand Total \$ 10,547,681 1,137,550 3,370,072 20,143,971 1,308,676 1,355,612 26,523,847 24,618,158 25,718,186
Chief Student Success Officer VP Student and Enrollment Services Chief Financial Officer VP Facilities and Construction Total Leadership Unit District President Executive Vice President Chief Student Success Officer VP Student and Enrollment Services VP Institutional Research VP Academic Affairs Senior VP Campus Operations VP/Provost, McKinney Campus VP/Provost, Plano Campus VP/Provost, Frisco Campus VP/Provost, Technical Campus and Courtyard Center	Total \$	\$ 251,644 234,924 979,289 90,402 \$ 1,556,259	Benefits	Operating	\$ 866,403 854,674 3,253,318 762,029 \$ 5,736,424 Grand Total \$ 10,547,681 1,137,550 3,370,072 20,143,971 1,308,676 1,355,612 26,523,847 24,618,158 25,718,186 20,608,843 13,259,542
Chief Student Success Officer VP Student and Enrollment Services Chief Financial Officer VP Facilities and Construction Total Leadership Unit District President Executive Vice President Chief Student success Officer VP Student and Enrollment Services VP Institutional Research VP Academic Affairs Senior VP Campus Operations VP/Provost, McKinney Campus VP/Provost, Plano Campus VP/Provost, Frisco Campus VP/Provost, Technical Campus and Courtyard Center VP/Provost, Wylie Campus VP Advancement VP External Relations and Governmental Affairs	Total \$	\$ 251,644 234,924 979,289 90,402 \$ 1,556,259	Benefits	Operating	\$ 866,403 854,674 3,253,318 762,029 \$ 5,736,424 Grand Total \$ 10,547,681 1,137,550 3,370,072 20,143,971 1,308,676 1,355,612 26,523,847 24,618,158 25,718,186 20,608,843 13,259,542 5,828,011
Chief Student Success Officer VP Student and Enrollment Services Chief Financial Officer VP Facilities and Construction Total Leadership Unit District President Executive Vice President Chief Student Success Officer VP Student and Enrollment Services VP Institutional Research VP Academic Affairs Senior VP Campus Operations VP/Provost, McKinney Campus VP/Provost, Plano Campus VP/Provost, Frisco Campus VP/Provost, Technical Campus and Courtyard Center VP/Provost, Wylie Campus VP Advancement VP External Relations and Governmental Affairs Chief Financial Officer	Total \$ - (8,000,000)	\$ 251,644 234,924 979,289 90,402 \$ 1,556,259	Benefits	Operating	\$ 866,403 854,674 3,253,318 762,029 \$ 5,736,424 Grand Total \$ 10,547,681 1,137,550 3,370,072 20,143,971 1,308,676 1,355,612 26,523,847 24,618,158 25,718,186 20,608,843 13,259,542 5,828,011 569,714 3,333,203 23,187,180
Chief Student Success Officer VP Student and Enrollment Services Chief Financial Officer VP Facilities and Construction Total Leadership Unit District President Executive Vice President Chief Student Success Officer VP Student and Enrollment Services VP Institutional Research VP Academic Affairs Senior VP Campus Operations VP/Provost, McKinney Campus VP/Provost, Plano Campus VP/Provost, Frisco Campus VP/Provost, Technical Campus and Courtyard Center VP/Provost, Wylie Campus VP Advancement VP External Relations and Governmental Affairs Chief Financial Officer Chief of Staff	Total \$ -	\$ 251,644 234,924 979,289 90,402 \$ 1,556,259	Benefits	Operating	\$ 866,403 854,674 3,253,318 762,029 \$ 5,736,424 Grand Total \$ 10,547,681 1,137,550 3,370,072 20,143,971 1,308,676 1,355,612 26,523,847 24,618,158 25,718,168 20,608,843 13,259,542 5,828,011 569,714 3,333,203 23,187,180 719,714
Chief Student Success Officer VP Student and Enrollment Services Chief Financial Officer VP Facilities and Construction Total Leadership Unit District President Executive Vice President Chief Student Success Officer VP Student and Enrollment Services VP Institutional Research VP Academic Affairs Senior VP Campus Operations VP/Provost, McKinney Campus VP/Provost, Frisco Campus VP/Provost, Technical Campus and Courtyard Center VP/Provost, Wylie Campus VP Advancement VP External Relations and Governmental Affairs Chief Financial Officer Chief of Staff Chief Human Resources Officer	Total \$ -	\$ 251,644 234,924 979,289 90,402 \$ 1,556,259	Benefits	Operating	\$ 866,403 854,674 3,253,318 762,029 \$ 5,736,424 Grand Total \$ 10,547,681 1,137,550 3,370,072 20,143,971 1,308,676 1,355,612 26,523,847 24,618,158 25,718,186 20,608,843 13,259,542 5,828,011 569,714 3,333,203 23,187,180 719,714 2,949,036
Chief Student Success Officer VP Student and Enrollment Services Chief Financial Officer VP Facilities and Construction Total Leadership Unit District President Executive Vice President Chief Student Success Officer VP Student and Enrollment Services VP Institutional Research VP Academic Affairs Senior VP Campus Operations VP/Provost, McKinney Campus VP/Provost, Plano Campus VP/Provost, Frisco Campus VP/Provost, Technical Campus and Courtyard Center VP/Provost, Wylie Campus VP Advancement VP External Relations and Governmental Affairs Chief Financial Officer Chief of Staff	Total \$ -	\$ 251,644 234,924 979,289 90,402 \$ 1,556,259	Benefits	Operating	\$ 866,403 854,674 3,253,318 762,029 \$ 5,736,424 Grand Total \$ 10,547,681 1,137,550 3,370,072 20,143,971 1,308,676 1,355,612 26,523,847 24,618,158 25,718,186 20,608,843 13,259,542 5,828,011 569,714 3,333,203 23,187,180 719,714 2,949,036 17,842,506
Chief Student Success Officer VP Student and Enrollment Services Chief Financial Officer VP Facilities and Construction Total Leadership Unit District President Executive Vice President Chief Student Success Officer VP Student and Enrollment Services VP Institutional Research VP Academic Affairs Senior VP Campus Operations VP/Provost, McKinney Campus VP/Provost, Frisco Campus VP/Provost, Frisco Campus VP/Provost, Technical Campus and Courtyard Center VP/Provost, Wylie Campus VP Advancement VP External Relations and Governmental Affairs Chief Financial Officer Chief of Staff Chief Human Resources Officer Chief Innovation Officer	Total \$ -	\$ 251,644 234,924 979,289 90,402 \$ 1,556,259	Benefits	Operating	\$ 866,403 854,674 3,253,318 762,029 \$ 5,736,424 Grand Total \$ 10,547,681 1,137,550 3,370,072 20,143,971 1,308,676 1,355,612 26,523,847 24,618,158 25,718,186 20,608,843 13,259,542 5,828,011 569,714 3,333,203 23,187,180 719,714 2,949,036

Collin County Community College District Leadership Unit Expense Detail District President Fiscal Year Ending August 31, 2021

Current Unrestricted Fund

Organization	Campus	Salaries	Benefits	Operating	C	apital	Total
400005 District President	Admin	\$ 586,959	\$ 96,171	\$ 3,161,215	\$		\$ 3,844,345
400105 Board of Trustees	Admin	36,360	5,038	40,200		-	81,598
400305 Internal Auditing	Admin	136,691	18,321	10,000		-	165,012
400405 Faculty Council	Admin	-	-	7,000		-	7,000
402805 Police Department	Admin	4,753,433	804,222	470,946		-	6,028,601
Total Current Unrestricted Fund		\$ 5,513,443	\$ 923,752	\$ 3,689,361	\$	-	\$ 10,126,556

Reserve for Supplemental Requests

Organization	Campus	Salaries	В	enefits	О	perating	Cap	pital	Total
400005 District President	Admin	\$ 15,000	\$	_	\$	5,400	\$	_	\$ 20,400
400105 Board of Trustees	Admin	-		-		1,500		-	1,500
400305 Internal Auditing	Admin	117,000		-		24,400		-	141,400
402805 Police Department	Admin	198,616		-		59,209		-	257,825
Total Reserve for Supplemental Requests		\$ 330,616	\$	-	\$	90,509	\$	-	\$ 421,125
Grand Total		\$ 5,844,059	\$	923,752	\$ 3	3,779,870	\$		\$ 10,547,681

Collin County Community College District Leadership Unit Expense Detail Executive Vice President Fiscal Year Ending August 31, 2021

Organization	Campus		Salaries	E	Benefits		Operating		Capital		Total
400505 Executive Vice President	Admin	\$	340,349	\$	43,428	\$	514,057	\$	-	\$	897,834
401105 Sacs Accreditation	Admin		-		-		27,730		-		27,730
403305 Emergency Management	Admin		141,631		19,355		51,000		_		211,986
Total Current Unrestricted Fund		\$	481,980	\$	62,783	\$	592,787	\$		\$	1,137,550
C IT ()		•	401.000	Φ.	(2.502	•	502 505	•		•	1 125 550
Grand Total		\$	481,980		62,783		592,787				1,137,550

Collin County Community College District Leadership Unit Expense Detail Chief Student Success Officer Fiscal Year Ending August 31, 2021

Organization	Campus	Salaries	Benefits	Operating	Capital	Total
400805 Chief Student Success Officer	Admin	\$ 184,926	\$ 19,813	\$ 5,974	\$ -	\$ 210,713
420705 Dual Credit	Admin	1,625,010	264,939	143,007		2,032,956
Total Current Unrestricted Fund		\$ 1,809,936	\$ 284,752	\$ 148,981	\$ -	\$ 2,243,669
Auxiliary Fund						
Organization	Campus	Salaries	Benefits	Operating	Capital	Total
870105 Student Housing Operations	Plano	\$ 251,644	\$ 75,859	\$ 537,900	\$ 1,000	\$ 866,403
Total Auxiliary Fund		\$ 251,644	\$ 75,859	\$ 537,900	\$ 1,000	\$ 866,403
Reserve for Supplemental Requests						
Organization	Campus	Salaries	Benefits	Operating	Capital	Total
420705 Dual Credit	Admin	\$ 260,000	\$ -	\$ -	\$ -	\$ 260,000
Total Reserve for Supplemental Requests		\$ 260,000	\$ -	\$ -	\$ -	\$ 260,000
Grand Total		\$ 2,321,580	\$ 360,611	\$ 686,881	\$ 1,000	\$ 3,370,072

Collin County Community College District Leadership Unit Expense Detail VP Student and Enrollment Services Fiscal Year Ending August 31, 2021

401305	Organization VP Student and Enroll Svcs	Campus Admin	Salaries \$ 266,579	Benefits 36,164	Operating \$ 204,972	Capital -	Total \$ 507,715
420000	Dean of Student & Enroll Svcs	McKinney	228,489	42,290	61,194	9 -	331,973
420000	Dean of Student & Enroll Svcs	Plano	150,912	22,758	22,312	-	195,982
420002	Intramurals/Athletics/Fitness	Admin	87,681	16,881	3,225		107,787
420005	Dean of Student & Enroll Svcs	Frisco	211,052	30,179	15,225		256,456
420010	Dean of Student & Enroll Svcs	Tech	134,969	21,966	9,150	_	166,085
420012	Dean of Student & Enroll Sycs	Wylie	166,755	24,957	11,750	_	203,462
420100	Associate Dean Student & Enroll Svs	McKinney	95,727	10,193	1,500	_	107,420
420102	Associate Dean Student & Enroll Svs	Plano	142,608	22,123	-,	_	164,731
420105	Dean of Students	Admin	660,481	101,604	34,104	_	796,189
420106	Associate Dean Student & Enroll Svs	Frisco	95,727	12,066	5,800	_	113,593
420200	Admissions & Advising	McKinney	457,351	73,166	10,903	_	541,420
420202	Admissions & Advising	Plano	952,598	155,295	31,304	_	1,139,197
420205	Access	Admin	1,386,313	168,483	101,212	6,000	1,662,008
420206	Admissions & Advising	Frisco	542,974	83,616	14,741	-	641,331
420210	Admissions & Advising	Tech	267,077	32,324	14,750	-	314,151
420212	Admissions & Advising	Wylie	322,653	51,583	8,200	-	382,436
420300	Testing & Assessment	McKinney	183,290	24,814	4,251	-	212,355
420302	Testing & Assessment	Plano	324,697	62,943	37,920	-	425,560
420305	Counseling	Admin	762,089	129,510	43,792	-	935,391
420306	Testing & Assessment	Frisco	184,572	25,247	41,934	-	251,753
420310	Testing & Assessment	Tech	166,410	27,998	6,500	-	200,908
420312	Testing & Assessment	Wylie	171,001	28,024	18,850	-	217,875
420402	Associate Dean Student & Enroll Svs	Plano	91,376	14,013	763	-	106,152
420405	Registration and Records	Admin	1,777,856	293,705	320,557	_	2,392,118
420500	Intramural/Fitness	McKinney	134,085	14,053	1,480	-	149,618
420502	Intramural/Fitness	Plano	59,000	363	18,088	-	77,451
420505	Programs for New Students	Admin	37,500	_	65,379	_	102,879
420506	Intramural/Fitness	Frisco	128,650	10,945	6,072	-	145,667
420512	Intramural/Fitness	Wylie	129,300	17,196	500	_	146,996
420600	Student Engagement	McKinney	114,172	13,791	7,160	-	135,123
420602	Student Engagement	Plano	145,754	19,292	14,000	_	179,046
420605	Admissions and Records - CE	CYC	192,339	22,511	6,300	-	221,150
420606	Student Engagement	Frisco	162,416	22,399	8,178	_	192,993
420610	Student Engagement	Tech	25,000	-	12,500	_	37,500
420612	Student Engagement	Wylie	70,247	11,285	7,150	_	88,682
420700	Career Services	McKinney	27,595	256	3,608	_	31,459
420702	Career Services	Plano	78,664	8,079	10,224	_	96,967
420704	Career Services	CYC	130,817	24,224	4,750	_	159,791
420706	Career Services	Frisco	27,500	240	2,650	_	30,390
420710	Career Services	Tech	97,225	11,282	7,000	_	115,507
420712	Career Services	Wylie	65,272	10,889	2,400	_	78,561
420805	Financial Aid	Admin	2,169,068	339,845	238,427	_	2,747,340
420905	Call Center	Admin	218,902	37,681	172,180	_	428,763
421505	District Student & Enroll Svcs	Admin	124,884	17,329	5,000	_	147,213
451302	Business & Community Outreach	Admin	131,391	9,617	35,375	_	176,383
880005	SAFAC-Student Activities	Admin	-	-	825,419	_	825,419
880006	SAFAC-Fine Arts Fund	Admin	1,200	_	58,800	_	60,000
880007	SAFAC-Career Services	Admin	-	_	58,900	_	58,900
880010	SAFAC-Political Justice League/Mock Trial	Admin	_	_	29,087	_	29,087
	SAFAC-Plano Biennial Event-SpringFest	Plano	_	_	13,000	_	13,000
880013	SAFAC-Veterans Week-Frisco	Frisco	_	_	5,560	_	5,560
880014	SAFAC-Veterans Early Registration	Admin	_	_	6,183	_	6,183
880015	SAFAC-Hispanic Heritage Month	Admin	_	_	5,682	_	5,682
880016	SAFAC-Rockin the Ridge	Frisco	_	_	11,600	_	11,600
880017	SAFAC-KIP	Admin	_	_	2,560	_	2,560
880018	SAFAC-Natl Student Employ Wk	Admin	_	_	5,000	_	5,000
880019	SAFAC-Wild West at the Park	McKinney	_	_	5,000	_	5,000
880020	SAFAC-Open Doors Open Minds	Admin	_	_	8,000	_	8,000
880021	SAFAC-Military Ball	Admin	_	_	14,366	_	14,366
880022	SAFAC-Dignity Initiative	Admin		_	19,000		19,000
880023	SAFAC-African American Hist Month	Admin			20,000		20,000
880024	SAFAC-Gamma Alpha Epsilon	Admin	_	-	36,681	_	36,681
880024	SAFAC-Respiratory Care Club	McKinney	-	_	15,000	-	15,000
880025	SAFAC-Respiratory Care Club SAFAC-TX Ctr for Working Class	Admin	-	-	5,525	-	5,525
880026	SAFAC-1A Ctr for working class SAFAC-Intramurals	Admin	-	-	46,000	-	46,000
880027	SAFAC-Intramurais SAFAC-Health & Safety Fair	Admin	-	-	4,890	-	4,890
	•		-	-		-	
880029	SAFAC Gov't Department McKinney	Frisco	-	-	4,236	-	4,236
880030	SAFAC Voterons Week McKinney	McKinney	-	-	25,000	-	25,000
880033	SAFAC Veterans Week-McKinney	McKinney Admin	-	-	7,050 5,764	-	7,050 5,764
880034	SAFAC Presidential Debates	Admin	-	-	5,764	-	5,764
880035	SAFAC-Presidential Debates	Admin	-	-	1,000	-	1,000

Collin County Community College District Leadership Unit Expense Detail VP Student and Enrollment Services Fiscal Year Ending August 31, 2021

Current Unrestricted Fund

Grand Total

	Organization	Campus		Salaries	I	Benefits	C	perating		Capital		Total
880036	SAFAC-Automotive Technology	Tech		-		-		2,000		-		2,000
880037	SAFAC-Collision Technology	Tech		-		-		2,000		-		2,000
880038	SAFAC-Book in Common	Admin		-		-		9,740		-		9,740
880039	SAFAC-Political Science Wylie	Wylie		-		-		2,000		-		2,000
880040	SAFAC-Architecture/Construction	Tech		-		-		10,350		-		10,350
880041	SAFAC-FLEXTech Apprenticeship Grant Program	Admin		-		-		500		-		500
880042	SAFAC-Multicultural Festival	Amin		-		-		2,000		-		2,000
880043	SAFAC-Quest Research Journal	Admin		-		-		9,376		-		9,376
880044	SAFAC-Student Employment Job Fair	Admin		-		-		5,000		-		5,000
880045	SAFAC-Mindfulness Committee	Admin		-		-		13,914		-		13,914
Total Cu	rrent Unrestricted Fund		\$ 1	14,102,218	\$	2,103,179	\$	2,949,513	\$	6,000	\$	19,160,910
Auxiliary 840005	Organization Athletics	Campus Admin	\$	Salaries 66,952		Benefits 16,222	<u> </u>	Operating 61,030	\$	Capital -	- \$	Total 144,204
840010	Basketball - Men	Plano		61,020		8,246		185,118		_		254,384
840011	Basketball - Women	Plano		48,643		6,782		180,250		-		235,675
840020	Tennis	Plano		58,309		6,940		155,162		-		220,411
Total Au	xiliary Fund		\$	234,924		38,190	\$	581,560	\$	_		854,674
Reserve f	for Supplemental Requests											
	Organization	Campus		Salaries		Benefits	C	perating		Capital		Total
420405	Registration and Records	Admin	\$	93,034	\$	-	\$	-	\$	-	\$	93,034
420905	Call Center	Admin		35,353						-		35,353
Total Dog	serve for Supplemental Requests		-\$	128,387	-\$		-\$		-\$			128,387
I Otal IXES	serve for Suppremental Requests		Ψ.	120,007	-		-					

6,000 \$ 20,143,971

Collin County Community College District Leadership Unit Expense Detail VP Institutional Research Fiscal Year Ending August 31, 2021

Organization	Campus	 Salaries	Benefits	perating	Capital	Total
401605 Institutional Research Office	Admin	\$ 805,777	\$ 123,463	\$ 379,436	\$ -	\$ 1,308,676
Total Current Unrestricted Fund		\$ 805,777	\$ 123,463	\$ 379,436	\$ -	\$ 1,308,676
Grand Total		\$ 805,777	\$ 123,463	\$ 379,436	\$ 	\$ 1,308,676

Collin County Community College District Leadership Unit Expense Detail VP Academic Affairs Fiscal Year Ending August 31, 2021

Organization	Campus	Salaries	1	Benefits	C	perating	(Capital	Total
401205 Curriculum	Admin	\$ 253,628	\$	39,046	\$	15,750	\$	-	\$ 308,424
403205 QEP - SACS	Admin	79,138		9,877		57,800		-	146,815
403705 Academic Affairs	Admin	313,476		42,107		19,500		-	375,083
450007 Collin Higher Education Center	Admin	182,540		20,390		13,069		-	215,999
452007 Assoc Provost-Instruction	Admin	246,383		36,410		26,498		-	309,291
Total Current Unrestricted Fund		\$ 1,075,165	\$	147,830	\$	132,617	\$	-	\$ 1,355,612
Grand Total		\$ 1,075,165	\$	147,830	_\$_	132,617	\$	-	\$ 1,355,612

Collin County Community College District Leadership Unit Expense Detail Senior VP Campus Operations Fiscal Year Ending August 31, 2021

Organization	Campus	Salaries	Benefits	Operating	Capital	Total
400605 COE/Faculty Development	Admin	\$ 170,969	\$ 11,313	\$ 341,662	\$ -	\$ 523,944
452105 SVP Campus Operations	Admin	358,866	44,898	104,500	-	508,264
452105 SVP Campus Operations - PT Faculty Salaries	Admin	24,991,639				24,991,639
Total Current Unrestricted Fund		\$ 25,521,474	\$ 56,211	\$ 446,162	\$ -	\$ 26,023,847
Stabilization and Startup Fund Organization	Campus	Salaries	Benefits	Operating	Capital	Total
452105 SVP Campus Operations - Stabilization and Startup	Admin	\$ -	\$ -	\$ 500,000	\$ -	\$ 500,000
Total Stabilization and Startup Fund		\$ -	\$ -	\$ 500,000	\$ -	\$ 500,000
Grand Total		\$ 25,521,474	\$ 56,211	\$ 946,162	<u>s</u> -	\$ 26,523,847

Collin County Community College District Leadership Unit Expense Detail VP/Provost, McKinney Campus Fiscal Year Ending August 31, 2021

	Organization	Campus	Salaries	Benefits	Operating	Capital	Total
450000	Office - Provost	McKinney	\$ 289,424	\$ 38,571	\$ 84,673	\$ -	\$ 412,668
450100	Instructional Office	McKinney	95,302	19,603	3,025	-	117,930
450200	Honors & CSCE	McKinney	7,500	-	11,015	-	18,515
450300	Academic Affairs Dean	McKinney	250,723	32,720	29,921	-	313,364
450400	Associate Dean	McKinney	106,339	15,808	3,350	-	125,497
450500	Associate Dean	McKinney	94,817	12,990	3,350	-	111,157
450600 450700	Workforce Dean	McKinney	238,975	47,813 13,353	27,260	-	314,048 115,944
451500	Associate Dean Library	McKinney McKinney	99,241 599,188	77,671	3,350 172,938	96,000	945,797
451520	Makerspace	McKinney	58,117	7,265	21,500	90,000	86,882
451700	Dean - Nursing	McKinney	332,491	59,207	24,825	_	416,523
451800	RN Nursing Admin	McKinney	105,445	15,156	3,875	_	124,476
451900	RN to BSN Nursing	McKinney	105,445	13,862	3,875	_	123,182
451901	HSA - Director	Plano ISD	90,056	17,269	7,875	_	115,200
452400	LVN Nursing	McKinney	88,502	13,626	3,500	-	105,628
470205	CE-Healthcare Administrative	McKinney	96,149	12,088	5,050	-	113,287
600200	Education	McKinney	48,887	8,658	1,100	-	58,645
600300	Kinesiology	McKinney	181,042	31,440	4,351	-	216,833
600600	Foreign Languages	McKinney	-	-	25	-	25
600700	Nutrition	McKinney	-	-	25	-	25
600800	English	McKinney	697,224	109,095	400	-	806,719
600900	Speech	McKinney	184,822	38,562	150	-	223,534
601000	Writing Center	McKinney	252,497	14,525	5,280	-	272,302
601100	Biology	McKinney	974,237	157,520	68,950	-	1,200,707
601200	Mathematics	McKinney	717,987	140,401	450	-	858,838
601300	Math Lab	McKinney	180,754	4,488	1,680	-	186,922
601400	Humanities	McKinney	126,055	19,477	250	-	145,782
601500	Integrated Reading/Writing	McKinney	52,261	8,365	25	-	60,651
601600	Developmental - Math	McKinney	291,640	51,549	200	-	343,389
601800	Philosophy	McKinney	73,415	13,852	50	-	87,317
601900	Chemistry	McKinney	302,863	47,354	26,060	-	376,277
602000	Geology	McKinney	94,341	20,427 20,407	7,770	-	122,538 130,342
602100 602200	Physics Psychology	McKinney McKinney	102,580 170,167	36,635	7,355 400	-	207,202
602500	Economics	McKinney	129,430	27,653	100	-	157,183
602700	History	McKinney	348,147	67,114	225	_	415,486
602800	Political Science	McKinney	280,361	52,172	200	_	332,733
602900	Sociology	McKinney	80,282	12,831	50	_	93,163
603000	Visual and Performing Arts	McKinney		,	118	_	118
603300	Art	McKinney	131,925	28,230	1,150	_	161,305
603400	Music	McKinney	144,202	29,351	400	-	173,953
604300	Accounting	McKinney	63,732	10,063	25	-	73,820
605300	Fire Protection Tech	McKinney	793,377	94,657	260,000	-	1,148,034
605400	RN Nursing	McKinney	1,936,529	253,621	300,625	-	2,490,775
605500	Simulation Lab	McKinney	486,406	44,787	183,592	-	714,785
605600	Respiratory Therapy	McKinney	421,975	54,464	55,560	-	531,999
605700	Polysomnography	McKinney	167,224	20,574	26,625	-	214,423
605800	Diagnostic Medical Sonography	McKinney	271,410	41,012	20,740	-	333,162
606010	Physical Therapy Assistant	Tech	85,091	14,122	21,250	-	120,463
606200	Dental Hygiene	McKinney	467,792	69,642	65,870	-	603,304
606300	Emergency Medical Tech	McKinney	830,414	101,063	107,270	-	1,038,747
606400	Health Professions	McKinney	686,298	126,110	62,068	-	874,476
606510	Pharmacy Tech	Tech	76,609	11,497	27,750	-	115,856
606800	Health Information Management	McKinney	199,129	33,027	14,943	-	247,099
607400	Environmental Tech	McKinney	48,482	6,694	3,990	10.400	59,166
607900	Surgical Tech - Central Sterile	McKinney	367,653	57,736	33,899	10,400	469,688
609200	RN-to-BSN Nursing	McKinney	72,673	9,868	9,000	-	91,541 147,116
609310 609312	LVN Nursing LVN Nursing	Tech Wylie	116,667 46,667	21,949	8,500 8,500	-	63,947
610400	LVN Nursing Surgical Assisting	McKinney	168,092	8,780 26,584	8,500	-	194,676
650205	CE Law Enforcement	McKinney	701,536	91,809	176,011	-	969,356
650405	CE - Emergency Med Services	McKinney	701,550	91,009	180	-	180
650505	CE - Healthcare	McKinney	172,056	29,551	312,250	-	513,857
650705	CE - Fire Protection	McKinney	120,000	1,740	27,381	_	149,121
	CE-Dental Assisting	McKinney	63,605	10,432	14,700	-	88,737
	rrent Unrestricted Fund	ý	\$ 16,586,250	\$ 2,476,890	\$ 2,276,875	\$ 106,400	\$ 21,446,415

Collin County Community College District Leadership Unit Expense Detail VP/Provost, McKinney Campus Fiscal Year Ending August 31, 2021

Stabilization and Startup Fund

Organization	Campus	Salaries	Benefits	Operating	Capital	Total
450000 Office - Provost	Farmersville	\$ 1,702,905	\$ 429,576	\$ 817,000	\$ -	\$ 2,949,481
Total Stabilization and Startup Fund		\$ 1,702,905	\$ 429,576	\$ 817,000	\$ -	\$ 2,949,481

Reserve for Supplemental Requests

	Organization	Campus	S	alaries	Bene	efits	O	perating	(Capital	Total
605300	Fire Protection Tech	McKinney	\$	-	\$	-	\$	38,000	\$	51,000	\$ 89,000
605800	Diagnostic Medical Sonography	McKinney		-		-		4,350		-	4,350
606200	Dental Hygiene	McKinney		-		-		2,900		-	2,900
606400	Health Professions	McKinney		18,000		-		-		-	18,000
610400	Surgical Assisting	McKinney		5,000		-		24,750		-	29,750
610800	Science Den	McKinney		17,262		-		-		-	17,262
610900	Activity Care	McKinney		-		-		10,700		-	10,700
611000	Medical Assisting	McKinney		-		-		24,000		-	24,000
611100	CPR	McKinney		-		-		7,800		-	7,800
650205	CE Law Enforcement	McKinney						18,500		_	 18,500
Total Res	serve for Supplemental Requests		\$	40,262	\$		\$	131,000	\$	51,000	\$ 222,262

Grand Total <u>\$ 18,329,417</u> <u>\$ 2,906,466</u> <u>\$ 3,224,875</u> <u>\$ 157,400</u> <u>\$ 24,618,158</u>

Collin County Community College District Leadership Unit Expense Detail VP/Provost, Plano Campus Fiscal Year Ending August 31, 2021

	Organization	Campus	Salaries	 Benefits	 perating	Capital	Total
405002	Wellness	Admin	36,788	374	1,500	-	38,662
450002	Office - Provost	Plano	\$ 449,650	\$ 61,684	\$ 185,502	\$ -	\$ 696,836
450102	Instructional Office	Plano	125,972	21,295	15,320	-	162,587
450202	Honors & CSCE	Plano	20,683	-	28,000	-	48,683
450302	Academic Affairs Dean	Plano	488,207	76,919	72,463	-	637,589
450402	Associate Dean	Plano	97,793	15,811	4,300	-	117,904
450502	Associate Dean	Plano	99,241	10,375	4,300	-	113,916
450602	Workforce Dean	Plano	352,565	61,193	69,057	-	482,815
450702	Associate Dean	Plano	106,211	15,552	3,750	-	125,513
450802	Associate Dean	Plano	99,241	18,022	3,750	-	121,013
450902	Associate Dean	Plano	106,823	10,769	3,772	-	121,364
451002	Academic Affairs Dean	Plano	230,058	35,961	75,255	-	341,274
451102	Associate Dean	Plano	96,518	15,927	4,100	-	116,545
451202	Associate Dean	Plano	103,211	18,348	4,100	-	125,659
451402	Collegiate Academies	Plano Plano	93,403	7,661	3,500		104,564
451502	Library		982,080	141,085	375,500	172,000	1,670,665
451505	Library Technical Services	Plano Plano	260,074	44,808	107,284	-	412,166
451522	Makerspace		47,145	7,124	39,050	-	93,319
451602 600002	Associate Dean Communications	Plano Plano	103,211	13,797	4,100	-	121,108
	Education	Plano	84,771	12,167	1,900	-	98,838 159,299
600202	Education	Frisco	134,636	21,513	3,150 300	-	
600206	Kinesiology	Plano	86,802	13,377	23,999	-	100,479 293,277
600302	Foreign Languages	Plano	229,128 244,957	40,150 43,943	2,620	-	293,277
600602	Nutrition	Plano				-	
600702 600802		Plano	96,366	16,161	1,500	-	114,027
	English Speech	Plano	1,960,191	330,413	23,300	-	2,313,904 432,998
600902 601002	Writing Center	Plano	371,747 379,699	57,951 18,623	3,300	-	432,998
	Biology	Plano			35,330 155,957	-	
601102 601202	Mathematics	Plano	1,343,445 1,566,827	203,293 267,893	17,361	-	1,702,695 1,852,081
601302	Math Lab	Plano		33,312	1,500	-	563,635
601402	Humanities	Plano	528,823 242,925	37,925	1,850	-	282,700
601502	Integrated Reading/Writing	Plano	221,793	41,854	2,700	-	266,347
601602	Developmental - Math	Plano	265,473	50,039	3,500	-	319,012
601702	Developmental - ESL	Plano	252,605	44,159	5,700	-	302,464
601802	Philosophy	Plano	133,867	24,084	1,750	-	159,701
601902	Chemistry	Plano	385,455	52,059	51,225	_	488,739
602002	Geology	Plano	189,197	27,330	7,406	5,344	229,277
602102	Physics	Plano	324,052	55,856	21,800	J,JTT	401,708
602202	Psychology	Plano	414,207	70,489	5,100	_	489,796
602402	Anthropology	Plano	74,780	15,117	2,027	_	91,924
602502	Economics	Plano	361,089	62,738	2,620	_	426,447
602702	History	Plano	973,607	165,405	10,168	_	1,149,180
602802	Political Science	Plano	708,748	122,368	9,551	_	840,667
602902	Sociology	Plano	179,275	27,698	2,990	_	209,963
603002	Visual and Performing Arts	Plano	186,852	26,564	31,310	_	244,726
603102	Theater	Plano	524,051	86,516	97,100	4,000	711,667
603106	Theater	Frisco	10,410	1,481	200	-	12,091
603202	Photography	Plano	254,973	42,573	30,750	_	328,296
603302	Art	Plano	754,788	104,418	82,512	15,500	957,218
603402	Music	Plano	528,831	87,565	46,662	_	663,058
603502	Audio Engineering	Plano	296,573	47,358	13,442	3,500	360,873
603506	Audio Engineering	Frisco	25,929	4,478	6,550	4,000	40,957
603602	American Sign Language	Plano	157,231	14,249	1,050	-	172,530
603702	Child Development-Lab	Plano	409,836	75,081	71,529	-	556,446
603800	Child Development	McKinney	-	-	500	-	500
603802	Child Development	Plano	242,471	36,915	11,950	-	291,336
603806	Child Development	Frisco	-	-	1,700	-	1,700
604202	Business Administration	Plano	162,099	24,220	702	-	187,021
604302	Accounting	Plano	240,570	35,607	2,560	-	278,737
604303	Accounting	Online	2,588	38	-	-	2,626
605100	Communication Design	McKinney	300	3	-	-	303
605102	Communication Design	Plano	493,532	78,904	36,450	-	608,886
605106	Communication Design	Frisco	-	-	100	-	100
606902	Interpreter Education Program	Plano	65,686	8,251	1,600	-	75,537
607102	Biotechnology	Plano	101,456	14,584	62,031	-	178,071

Collin County Community College District Leadership Unit Expense Detail VP/Provost, Plano Campus Fiscal Year Ending August 31, 2021

Organization 607402 Environmental Tech Total Current Unrestricted Fund	Campus Plano	Salaries 188,547 \$ 20,300,062	Benefits 29,904 \$ 3,151,331	Operating 11,484 \$ 1,913,389	Capital 204,344	Total 229,935 \$ 25,569,126
Reserve for Supplemental Requests Organization 452902 iCollin Virtual Campus Total Reserve for Supplemental Requests	Campus Plano	Salaries \$ 121,560 \$ 121,560	Benefits -	Operating \$ 27,500 \$ 27,500	Capital	Total \$ 149,060 \$ 149,060
Grand Total		\$ 20,421,622	\$ 3,151,331	\$ 1,940,889	\$ 204,344	\$ 25,718,186

Collin County Community College District Leadership Unit Expense Detail VP/Provost, Frisco Campus Fiscal Year Ending August 31, 2021

	Organization	Campus	Salaries	Benefits	Operating	Capital	Total
450006	Office - Provost	Frisco	\$ 290,234	\$ 45,703	\$ 113,963	\$ -	\$ 449,900
450106	Instructional Office	Frisco	156,633	32,253	7,612	-	196,498
450206	Honors & CSCE	Frisco	44,734	9,753	22,267	-	76,754
450306	Academic Affairs Dean	Frisco	263,536	43,615	25,400	-	332,551
450406	Associate Dean	Frisco	111,097	7,223	3,800	-	122,120
450506	Associate Dean	Frisco	106,823	15,847	3,800	-	126,470
450606	Workforce Dean	Frisco	376,108	62,991	28,633	-	467,732
450706	Associate Dean	Frisco	111,097	17,643	3,800	-	132,540
450806	Associate Dean	Frisco	94,279	12,686	4,000	-	110,965
450906	Associate Dean	Frisco	111,211	14,694	4,000	-	129,905
451006	Associate Dean	Frisco	103,211	15,552	3,800	-	122,563
451106	Collegiate Academies	Frisco	85,038	14,306	3,500	-	102,844
451506	Library	Frisco	698,006	118,774	234,660	94,093	1,145,533
451526	Makerspace	Frisco	52,449	9,540	28,000	-	89,989
451805	Weekend College	Admin	241,719	28,988	9,200	-	279,907
452806	Cybersecurity Admin	Frisco	88,501	13,778	4,400	-	106,679
600102	Computer Science	Plano	175,710	24,059	2,900	_	202,669
600103	Computer Science	Online	157,594	27,937	1,000	_	186,531
600106	Computer Science	Frisco	28,680	4,552	2,450	_	35,682
600112	Computer Science	Wylie	22,411	3,642	300	_	26,353
600306	Kinesiology	Frisco	104,951	22,172	4,150	_	131,273
600506	Computer Maintenance	Frisco	17,604	3,059	.,	_	20,663
600606	Foreign Languages	Frisco	118,591	19,088	300	_	137,979
600706	Nutrition	Frisco	88,985	13,929	300	_	103,214
600806	English	Frisco		197,532	7,000	-	1,336,725
600906	Speech	Frisco	1,132,193 214,810		350	-	249,295
601006	•			34,135	4,890	-	
	Writing Center	Frisco	173,315	6,218			184,423
601106	Biology	Frisco	1,104,846	180,466	91,100	-	1,376,412
601206	Mathematics	Frisco	995,263	177,580	4,000	-	1,176,843
601306	Math Lab	Frisco	257,334	23,992	3,850	-	285,176
601406	Humanities	Frisco	164,288	25,646	925	-	190,859
601506	Integrated Reading/Writing	Frisco	148,786	25,035	950	-	174,771
601606	Developmental - Math	Frisco	263,715	46,671	2,900	-	313,286
601806	Philosophy	Frisco	77,098	12,829	250	-	90,177
601906	Chemistry	Frisco	313,800	53,546	27,565	-	394,911
602006	Geology	Frisco	175,494	25,641	5,500	-	206,635
602106	Physics	Frisco	226,348	40,518	17,490	-	284,356
602206	Psychology	Frisco	257,095	43,251	1,225	-	301,571
602300	Criminal Justice	McKinney	44,391	3,518	1,525	-	49,434
602302	Criminal Justice	Plano	41,424	7,363	1,100	-	49,887
602303	Criminal Justice	Online	75,594	9,035	-	-	84,629
602306	Criminal Justice	Frisco	54,174	4,157	1,400	-	59,731
602406	Anthropology	Frisco	-	-	50	-	50
602506	Economics	Frisco	257,849	46,378	1,250	-	305,477
602606	Geography	Frisco	-	-	150	-	150
602706	History	Frisco	698,395	116,267	2,500	-	817,162
602806	Political Science	Frisco	556,708	90,713	53,447	-	700,868
602906	Sociology	Frisco	149,278	29,806	375	-	179,459
603006	Visual and Performing Arts	Frisco	70,085	12,508	3,977	-	86,570
603206	Photography	Frisco	2,000	-	5,924	-	7,924
603306	Art	Frisco	212,977	33,606	14,441	-	261,024
603406	Music	Frisco	138,453	27,393	2,400	_	168,246
603903	Real Estate	Online	79,126	16,321	-,	_	95,447
603906	Real Estate	Frisco	38,138	6,797	2,050	_	46,985
604006	Culinary Arts	Frisco	325,344	67,441	175,550	4,000	572,335
604103	Hospitality	Online	27,059	5,362	-	.,000	32,421
604106	Hospitality	Frisco	84,109	16,970	3,300	_	104,379
604112	Hospitality	Wylie	07,109	10,770	300	_	300
604206	Business Administration	Frisco	87,552	17,194	215	-	104,961
604306	Duantess Authoristiation		66,749	10,363	500	-	77,612
			00,749	10,303	300	-	//,012
	Accounting	Frisco		2 505	000		26.602
604502	Accounting Marketing	Plano	25,307	2,595	900	-	28,802
604503	Accounting Marketing Marketing	Plano Online	25,307 92,602	13,492	-	-	106,094
604503 604602	Accounting Marketing Marketing Office Systems Tech	Plano Online Plano	25,307 92,602 6,220	13,492 846	900 - 500	- - -	106,094 7,566
604503 604602 604603	Accounting Marketing Marketing Office Systems Tech Office Systems Tech	Plano Online Plano Online	25,307 92,602 6,220 59,476	13,492 846 7,605	500	- - -	106,094 7,566 67,081
604503 604602 604603 604702	Accounting Marketing Marketing Office Systems Tech Office Systems Tech Legal Assistant	Plano Online Plano Online Plano	25,307 92,602 6,220 59,476 36,708	13,492 846 7,605 5,619	-	- - - -	106,094 7,566 67,081 42,747
604503 604602 604603	Accounting Marketing Marketing Office Systems Tech Office Systems Tech	Plano Online Plano Online	25,307 92,602 6,220 59,476	13,492 846 7,605	500	- - - -	106,094 7,566 67,081

Collin County Community College District Leadership Unit Expense Detail VP/Provost, Frisco Campus Fiscal Year Ending August 31, 2021

Organization	Campus	Salaries	Benefits	Operating	Capital	Total
604802 E Business	Plano	19,395	3,926	-	-	23,321
604803 E Business	Online	126,583	24,660	-	-	151,243
604806 E Business	Frisco	36,212	5,736	700	-	42,648
604902 Computer Network Tech	Plano	56,554	10,166	-	-	66,720
604903 Computer Network Tech	Online	83,442	14,374	-	-	97,816
604906 Computer Network Tech	Frisco	161,863	28,799	25,350	-	216,012
604912 Computer Network Tech	Wylie	47,525	8,523	-	-	56,048
605002 Information Tech Cisco	Plano	6,500	-	700	-	7,200
605006 Info Tech Cisco CCNA	Frisco	220,429	33,106	2,600	-	256,135
605012 Info Tech Cisco CCNA	Wylie	51,025	8,523	300	-	59,848
607306 Convergence Technology	Frisco	6,600	-	1,300	-	7,900
607406 Environmental Tech	Frisco	201,176	36,562	4,000	-	241,738
607502 Computer Information System	Plano	17,533	1,434	250	-	19,217
607503 Computer Information System	Online	184,042	32,567	-	-	216,609
607506 Computer Information System	Frisco	63,567	10,884	3,350	-	77,801
607600 Management Development	McKinney	46,070	4,380	300	_	50,750
607602 Management Development	Plano	50,587	9,104	300	_	59,991
607603 Management Development	Online	64,421	11,715	-	_	76,136
607606 Management Development	Frisco	43,639	5,653	2,275	_	51,567
608006 Supply Chain Mgmt	Frisco	53,550	11,609	2,250	_	67,409
609703 Cybersecurity	Online	35,879	7,777	-	_	43,656
609706 Cybersecurity	Frisco	58,014	11,410	53,990	_	123,414
609806 Cybersecurity - BAT	Frisco	231,243	45,586	3,000	_	279,829
609902 Insurance Management	Plano	41,237	6,707	2,450	_	50,394
610006 Sports & Recreation	Frisco	68,500	9,440	2,400	_	80,340
610106 Geospatial Information Systems	Frisco	-	-,	1,200	_	1,200
610602 Banking and Finance	Plano	31,448	6,249	925	_	38,622
610606 Banking and Finance	Frisco	31,448	6,249	925	_	38,622
610706 Cloud Computing	Frisco	40,000	10,319		_	50,319
Total Current Unrestricted Fund	111500	\$ 14,559,908	\$ 2,409,927	\$ 1,063,269	\$ 98,093	\$ 18,131,197
Stabilization and Startup Fund						
Organization	Campus	Salaries	Benefits	Operating	Capital	Total
450006 Office - Provost	Celina	\$ 1,260,129	\$ 368,891	\$ 831,000	\$ -	\$ 2,460,020
Total Stabilization and Startup Fund		\$ 1,260,129	\$ 368,891	\$ 831,000	<u> </u>	\$ 2,460,020
Reserve for Supplemental Requests						
Organization	Campus	Salaries	Benefits	Operating	Capital	Total
601006 Writing Center	Frisco	\$ 17,626	\$ -	\$ -	\$ -	\$ 17,626
Total Reserve for Supplemental Requests		\$ 17,626	\$ -	\$ -	\$ -	\$ 17,626
Grand Total		\$ 15,837,663	\$ 2,778,818	\$ 1,894,269	\$ 98.093	\$ 20,608,843

Collin County Community College District Leadership Unit Expense Detail VP/Provost, Technical Campus and Courtyard Center Fiscal Year Ending August 31, 2021

Current Unrestricted Fund

	Organization	Campus	Salaries	Benefits	Operating	Capital	Total
401005	Grants Management	Admin	\$ 326,166	\$ 60,073	\$ 1,032,100	\$ -	\$ 1,418,339
440105	CE-Srs Active in Learning (SAIL)	CYC	42,819	-	16,040	-	58,859
450010	Office - Provost	Tech	287,915	44,517	116,400	-	448,832
450110	Instructional Office	Tech	39,956	9,756	9,450	-	59,162
450310	Academic Affairs Dean	Tech	217,811	41,501	30,750	-	290,062
450410	Associate Dean	Tech	93,184	15,374	2,850	-	111,408
450610	Workforce Dean	Tech	370,645	61,177	198,750	-	630,572
450810	HVAC/Welding Admin	Tech	105,306	17,080	14,700	-	137,086
450910	Construction Admin	Tech	124,747	26,575	14,700	_	166,022
451010	Auto & Collision Tech Admin	Tech	118,772	24,214	14,700	_	157,686
451110	EET/Biomedical Admin	Tech	99,919	14,145	14,700	-	128,764
451510	Library	Tech	237,160	29,553	147,800	12,000	426,513
470005	Corporate College Admin	CYC	375,168	59,276	7,500	-	441,944
470105	Workforce & Economic Devt	CYC	440,159	75,907	20,700	-	536,766
470305	Workforce - Skills Grant	CYC	63,744	13,240	6,750	_	83,734
470405	Continuing Education Admin	CYC	275,326	28,023	122,100	_	425,449
600402	Engineering/Eng Field of Study	Plano	13,996	2,373	1,700	_	18,069
600406	Engineering/Eng Field of Study	Frisco	37,088	6,289	1,700	_	45,077
600410	Engineering/Eng Field of Study	Tech	121,596	20,874	14,050	_	156,520
600412	Engineering/Eng Field of Study	Wylie			7,700	_	7,700
600810	English	Tech	210,601	32,681	1,500	_	244,782
600910	Speech	Tech	52,275	11,487	350	_	64,112
601010	Writing Center/Math Lab/ CAA	Tech	129,880	12,219	6,675	_	148,774
601110	Biology	Tech	59,522	11,402	83,000	_	153,924
601210	Mathematics	Tech	71,548	13,605	500	_	85,653
602010	Geology	Tech			3,325	_	3,325
602110	Physics	Tech	_	_	3,065	_	3,065
602210	Psychology	Tech	53,550	11,609	500	_	65,659
602510	Economics	Tech	67,470	10,749	300	_	78,519
602710	History	Tech	145,124	24,217	670	_	170,011
602810	Political Science	Tech	71,709	11,096	450	_	83,255
607210	Electronic Engineering Tech	Tech	104,033	16,969	22,700	_	143,702
607710	CADD	Tech	136,181	22,845	32,200	_	191,226
607806	Interior / Comm Design	Frisco	81,900	22,312	5,300	-	109,512
608110	HVAC	Tech	227,574	36,530	102,700	_	366,804
608210	Construction Management	Tech	240,688	41,521	86,950	_	369,159
608410	Welding Technology	Tech	329,459	58,325	400,450	_	788,234
608510	Biomedical Equipment Technology	Tech	91,400	14,301	20,200	_	125,901
608610	Electrical	Tech	91,400	14,301	35,200	_	140,901
608710	Plumbing	Tech	91,400	14,301	35,200	-	140,901
608810	Facilities Management	Tech	91,400	12,996	30,200	_	134,596
608910	2	Tech	91,400	17,671	35,200	-	144,271
609010	Carpentry	Tech	392,574	77,151	299,200	-	768,925
	Automotive Technology			31,759	227,100	_	492,057
609110	Collision Technology	Tech	233,198			_	
609510	Industrial Automation	Tech	63,050	11,609	45,200	-	119,859
609610	Safety/Construction Lab	Tech	251,119	46,234	25,200	-	322,553
610510	Welding Art	Tech	3,500	-	61,950	-	65,450
650105	Corporate College	CYC	5,136	-	271,050	-	276,186
650305	Workforce - Skills Grant	CYC	4,500	-	390,700	-	395,200
650905	CE-Community & Prof Dev	CYC	380,020	-	27,000	-	407,020
651005	CE-Training Partners	CYC	11,800	-	455,366	-	467,166
651105	CE-Computers & Workforce	CYC	375,276	6 1 127 927	13,000	- 12.000	388,276
1 otal Cu	rrent Unrestricted Fund		\$ 7,550,164	\$ 1,127,837	\$ 4,517,541	\$ 12,000	\$ 13,207,542

Reserve for Supplemental Requests

Organization	Campus	Salaries	Benefits	Operating	Capital	Total
607202 Electronic Engineering Tech	Plano	\$ -	\$ -	\$ -	\$ 52,000	\$ 52,000
Total Reserve for Supplemental Requests		\$ -	\$ -	\$ -	\$ 52,000	\$ 52,000
Grand Total		\$ 7,550,164	\$ 1,127,837	\$ 4.517.541	s 64,000	\$ 13,259,542

Collin County Community College District Leadership Unit Expense Detail VP/Provost, Wylie Campus Fiscal Year Ending August 31, 2021

	Organization	Campus	Salaries	Е	Benefits	C	perating	Capital	Total
450012	Office - Provost	Wylie	\$ 316,898	\$	46,763	\$	121,500	\$ -	\$ 485,161
420008	Rockwall Higher Ed Center	Rockwall ISD	78,025		10,770		92,617	-	181,412
450112	Instructional Office	Wylie	84,087		18,811		6,450	-	109,348
450212	Honors & CSCE	Wylie	19,780		-		19,500	-	39,280
450312	Academic Affairs Work Force Dean	Wylie	310,891		63,462		54,250	-	428,603
450412	Associate Dean	Wylie	111,097		15,770		6,200	-	133,067
451512	Library	Wylie	519,103		75,821		141,650	110,000	846,574
452212	Vet Tech Admin	Wylie	156,254		22,896		11,200	-	190,350
452312	Agriculture Admin	Wylie	86,260		9,688		7,000	-	102,948
600212	Education	Wylie	28,847		6,002		4,050	-	38,899
600312	Kinesiology	Wylie	-		-		6,250	-	6,250
600612	Foreign Languages	Wylie	-		-		700	-	700
600812	English	Wylie	295,925		47,150		4,450	-	347,525
600912	Speech	Wylie	62,895		12,495		1,850	-	77,240
601012	Writing Center/Math Lab/ CAA	Wylie	389,057		22,179		16,300	1,000	428,536
601112	Biology	Wylie	227,061		33,842		83,000	-	343,903
601212	Mathematics	Wylie	133,988		22,005		4,350	-	160,343
601412	Humanities	Wylie	61,248		12,340		750	-	74,338
601512	Integrated Reading/Writing	Wylie	53,295		11,583		1,300	-	66,178
601612	Developmental - Math	Wylie	54,105		3,141		4,350	-	61,596
601812	Philosophy	Wylie	-		-		600	-	600
601912	Chemistry	Wylie	115,457		23,326		55,300	-	194,083
602012	Geology	Wylie	33,662		9,281		8,450	-	51,393
602112	Physics	Wylie	86,600		6,063		9,250	-	101,913
602212	Psychology	Wylie	66,312		11,516		4,250	-	82,078
602512	Economics	Wylie	133,412		31,349		1,200	-	165,961
602712	History	Wylie	125,082		15,472		6,800	-	147,354
602808	Political Science	Rockwall ISD	-		-		200	-	200
602812	Political Science	Wylie	148,707		26,083		8,300	-	183,090
602912	Sociology	Wylie	87,471		18,195		1,400	-	107,066
603312	Art	Wylie	92,220		12,443		48,400	12,000	165,063
603412	Music	Wylie	71,062		10,632		31,800	-	113,494
603812	Child Development	Wylie	28,847		6,002		-	-	34,849
604212	Business Administration	Wylie	69,977		14,661		450	-	85,088
604312	Accounting	Wylie	-		-		1,800	-	1,800
607412	Environmental Tech	Wylie	-		-		7,900	-	7,900
610212	Agriculture	Wylie	35,000		9,845		30,000	-	74,845
610312	Vet Tech	Wylie	104,745		22,538		53,250	-	180,533
650605	CE-Veterinary Assistant	McKinney					8,450	 	 8,450
Total Cu	rrent Unrestricted Fund		\$ 4,187,370	\$	652,124	\$	865,517	\$ 123,000	\$ 5,828,011

Collin County Community College District Leadership Unit Expense Detail VP Advancement Fiscal Year Ending August 31, 2021

Organization	Campus	Salaries	Е	Benefits	C	perating	Ca	pital		Total
403005 Development Office	Admin	\$ 402,673	\$	60,452	\$	106,589	\$	-	\$	569,714
Total Current Unrestricted Fund		\$ 402,673	\$	60,452	\$	106,589	\$	-	-\$	569,714
Grand Total		\$ 402,673	\$	60,452	\$	106,589	\$	-	\$	569,714

Collin County Community College District Leadership Unit Expense Detail VP External Relations and Governmental Affairs Fiscal Year Ending August 31, 2021

Organization 402905 External Relations Total Current Unrestricted Fund	Campus Admin	Salaries \$ 1,122,140 \$ 1,122,140	Benefits \$ 180,633 \$ 180,633	Operating \$ 1,980,430 \$ 1,980,430	Capital	Total \$ 3,283,203 \$ 3,283,203
Reserve for Supplemental Requests Organization 402905 External Relations	Campus Admin	Salaries	Benefits	Operating \$ 50,000	Capital	Total \$ 50,000
Total Reserve for Supplemental Requests	Admin	\$ -	\$ -	\$ 50,000	\$ -	\$ 50,000
Grand Total		\$ 1,122,140	\$ 180,633	\$ 2.030,430	s -	\$ 3,333,203

Collin County Community College District Leadership Unit Expense Detail Chief Financial Officer Fiscal Year Ending August 31, 2021

Organization	Campus	Salaries	Benefits	Operating	Capital	Total
402105 Chief Financial Officer	Admin	\$ 284,359	\$ 35,255	\$ 3,131,464	\$ 22,500	\$ 3,473,578
402105 Chief Financial Officer - Salary Reserves	Admin	2,000,000	_	_	_	2,000,000
402205 General College	Admin	2,000,000	1,402,000	1,776,088	_	3,178,088
402305 Tax Assessing and Collections	Admin	_	1,102,000	2,670,292		2,670,292
			550.050		-	
402505 Financial Services	Admin	3,232,672	550,059	822,552	-	4,605,283
402705 Purchasing	Admin	784,833	134,468	244,850	-	1,164,151
404205 Workday	Admin				4,383,000	4,383,000
Total Current Unrestricted Fund		\$ 6,301,864	\$ 2,121,782	\$ 8,645,246	\$ 4,405,500	\$ 21,474,392
Scholarship Allowances						
Organization	Campus	Salaries	Benefits	Operating	Capital	Total
402205 General College	Admin	\$ -	\$ -	\$ (8,000,000)	\$ -	\$ (8,000,000)
Total Scholarship Allowances		<u>s -</u>	<u>s</u> -	\$ (8,000,000)	<u>s</u> -	\$ (8,000,000)
Auxiliary Fund						
Organization	Campus	Salaries	Benefits	Operating	Capital	Total
811000 Auxiliary Services Administration	Admin	\$ 160,255	\$ 33,977	\$ 289,500	\$ -	\$ 483,732
811001 General Auxiliary	Admin	2,500	_	_	_	2,500
812205 Printshop	Admin	51,464	13,976	57,600	_	123,040
813002 SCC Food Service	Plano	239,894	45,587	792,293	_	1,077,774
813006 PRC Food Service	Frisco	85,221	26,013	104,300	_	215,534
813007 Catering Services	Admin	41,278	10,037	162,200	-	213,534
					_	
813010 CPC Starbucks	McKinney	50,038	12,600	43,280	-	105,918
814010 Tech Campus Food Service	Tech	56,956	14,334	105,450	-	176,740
814012 Wylie Food Service	Wylie	118,017	29,967	306,700	-	454,684
822005 Facilities Rental	Admin	173,666	48,565	6,150	-	228,381
890002 Refund Petition	Admin	-	-	39,000	-	39,000
895004 Board / President Scholarships	Admin			132,500		132,500
Total Auxiliary Fund		\$ 979,289	\$ 235,056	\$ 2,038,973	\$ -	\$ 3,253,318
Reserve for Supplemental Requests						
Organization	Campus	Salaries	Benefits	Operating	Capital	Total
Organization 402505 Financial Services	Campus Admin	Salaries 30,000	Benefits -	Operating \$ 165,000	Capital -	Total \$ 195,000
402505 Financial Services	Admin			\$ 165,000		\$ 195,000
402505 Financial Services 402705 Purchasing	Admin	\$ 30,000	\$ -	\$ 165,000 23,113	\$ -	\$ 195,000 23,113
402505 Financial Services 402705 Purchasing Total Reserve for Supplemental Requests	Admin	\$ 30,000	\$ -	\$ 165,000 23,113	\$ -	\$ 195,000 23,113
402505 Financial Services 402705 Purchasing Total Reserve for Supplemental Requests	Admin	\$ 30,000	\$ -	\$ 165,000 23,113	\$ -	\$ 195,000 23,113
402505 Financial Services 402705 Purchasing Total Reserve for Supplemental Requests	Admin	\$ 30,000	\$ -	\$ 165,000 23,113	\$ -	\$ 195,000 23,113
402505 Financial Services 402705 Purchasing Total Reserve for Supplemental Requests Restricted Funds	Admin Admin	\$ 30,000 \$ 30,000	\$ - - \$ -	\$ 165,000 23,113 \$ 188,113	s - s -	\$ 195,000 23,113 \$ 218,113
402505 Financial Services 402705 Purchasing Total Reserve for Supplemental Requests Restricted Funds Organization 700000 Grants and Contracts	Admin Admin Campus Admin	\$ 30,000 \$ 30,000 Salaries	S - S - S - S - S - S - S - S - S - S -	\$ 165,000 23,113 \$ 188,113	\$ - - \$ -	\$ 195,000 23,113 \$ 218,113 Total \$ 36,614,953
402505 Financial Services 402705 Purchasing Total Reserve for Supplemental Requests Restricted Funds Organization	Admin Admin	\$ 30,000 \$ 30,000 Salaries	\$ \$ -	\$ 165,000 23,113 \$ 188,113 Operating \$ 33,557,609	\$ - - \$ -	\$ 195,000 23,113 \$ 218,113 Total \$ 36,614,953 8,984,595
402505 Financial Services 402705 Purchasing Total Reserve for Supplemental Requests Restricted Funds Organization 700000 Grants and Contracts 262010 State Allocation - On-behalf Benefits 940100 GO Debt Service	Admin Admin Campus Admin Admin	\$ 30,000 \$ 30,000 Salaries	S - S - S - S - S - S - S - S - S - S -	\$ 165,000 23,113 \$ 188,113	\$ - - \$ -	\$ 195,000 23,113 \$ 218,113 Total \$ 36,614,953
402505 Financial Services 402705 Purchasing Total Reserve for Supplemental Requests Restricted Funds Organization 700000 Grants and Contracts 262010 State Allocation - On-behalf Benefits 940100 GO Debt Service	Admin Admin Campus Admin Admin	\$ 30,000 \$ 30,000 Salaries \$ 2,110,807	Benefits 5 504,017 8,984,595	\$ 165,000 23,113 \$ 188,113 Operating \$ 33,557,609 35,165,533	Capital \$ 442,520	\$ 195,000 23,113 \$ 218,113 Total \$ 36,614,953 8,984,595 35,165,533
402505 Financial Services 402705 Purchasing Total Reserve for Supplemental Requests Restricted Funds Organization 700000 Grants and Contracts 262010 State Allocation - On-behalf Benefits 940100 GO Debt Service Total Restricted Funds	Admin Admin Campus Admin Admin	\$ 30,000 \$ 30,000 Salaries \$ 2,110,807	Benefits 5 504,017 8,984,595	\$ 165,000 23,113 \$ 188,113 Operating \$ 33,557,609 35,165,533	Capital \$ 442,520	\$ 195,000 23,113 \$ 218,113 Total \$ 36,614,953 8,984,595 35,165,533
402505 Financial Services 402705 Purchasing Total Reserve for Supplemental Requests Restricted Funds Organization 700000 Grants and Contracts 262010 State Allocation - On-behalf Benefits	Admin Admin Campus Admin Admin	\$ 30,000 \$ 30,000 Salaries \$ 2,110,807	Benefits 5 504,017 8,984,595	\$ 165,000 23,113 \$ 188,113 Operating \$ 33,557,609 35,165,533	Capital \$ 442,520	\$ 195,000 23,113 \$ 218,113 Total \$ 36,614,953 8,984,595 35,165,533
402505 Financial Services 402705 Purchasing Total Reserve for Supplemental Requests Restricted Funds Organization 700000 Grants and Contracts 262010 State Allocation - On-behalf Benefits 940100 GO Debt Service Total Restricted Funds Transfers	Admin Admin Campus Admin Admin Admin Admin	\$ 30,000 \$ 30,000 Salaries \$ 2,110,807 \$ 2,110,807	Benefits \$ 504,017 8,984,595 \$ 9,488,612	S 165,000 23,113 S 188,113 Operating \$ 33,557,609 35,165,533 \$ 68,723,142	Capital \$ 442,520 \$ 442,520	Total \$ 36,614,953 8,984,595 35,165,533 \$ 80,765,081
402505 Financial Services 402705 Purchasing Total Reserve for Supplemental Requests Restricted Funds Organization 700000 Grants and Contracts 262010 State Allocation - On-behalf Benefits 940100 GO Debt Service Total Restricted Funds Transfers Organization	Admin Admin Campus Admin Admin Admin Admin	\$ 30,000 \$ 30,000 Salaries \$ 2,110,807 \$ 2,110,807	Benefits \$ 504,017 8,984,595 - \$ 9,488,612	Operating 3,165,533 6,8723,142 Operating	Capital S 442,520 S 442,520 Capital	Total \$ 36,614,953 8,984,595 35,165,533 \$ 80,765,081
402505 Financial Services 402705 Purchasing Total Reserve for Supplemental Requests Restricted Funds Organization 700000 Grants and Contracts 262010 State Allocation - On-behalf Benefits 940100 GO Debt Service Total Restricted Funds Transfers Organization 291000 Transfer out - Unrestricted to Stabilization and Startup Fund	Admin Admin Campus Admin Admin Admin Admin Admin Admin	\$ 30,000 \$ 30,000 Salaries \$ 2,110,807 \$ 2,110,807	Benefits \$ 504,017 8,984,595 \$ 9,488,612	Operating 3,165,533 68,723,142 Operating 5 25,000,000	Capital \$ 442,520 \$ 442,520	Total \$ 36,614,953 8,984,595 35,165,533 \$ 80,765,081 Total \$ 25,000,000
402505 Financial Services 402705 Purchasing Total Reserve for Supplemental Requests Restricted Funds Organization 700000 Grants and Contracts 262010 State Allocation - On-behalf Benefits 940100 GO Debt Service Total Restricted Funds Transfers Organization 291000 Transfer out - Unrestricted to Stabilization and Startup Fund 291000 Transfer out - Unrestricted (SAFAC) to Auxiliary Fund	Campus Admin Admin Admin Admin Admin Admin Admin Admin Admin	\$ 30,000 \$ 30,000 Salaries \$ 2,110,807 \$ 2,110,807	Benefits \$ 504,017 8,984,595 - \$ 9,488,612	Operating 33,557,609 35,165,533 68,723,142 Operating Operating S 25,000,000 250,000	Capital S 442,520 S 442,520 Capital	Total S 36,614,953 8,984,595 35,165,533 S 80,765,081 Total S 25,000,000 250,000
402505 Financial Services 402705 Purchasing Total Reserve for Supplemental Requests Restricted Funds Organization 700000 Grants and Contracts 262010 State Allocation - On-behalf Benefits 940100 GO Debt Service Total Restricted Funds Transfers Organization 291000 Transfer out - Unrestricted to Stabilization and Startup Fund 291000 Transfer out - Unrestricted (SAFAC) to Auxiliary Fund 291000 Transfer out - Unrestricted to Grant Fund - Matching	Campus Admin	\$ 30,000 \$ 30,000 Salaries \$ 2,110,807 \$ 2,110,807	Benefits \$ 504,017 8,984,595 - \$ 9,488,612	Operating 33,557,609 35,165,533 68,723,142 Operating 25,000,000 250,000 118,706	Capital S 442,520 S 442,520 Capital	Total \$ 36,614,953 \$ 8,984,595 35,165,533 \$ 80,765,081 Total \$ 25,000,000 250,000 118,706
402505 Financial Services 402705 Purchasing Total Reserve for Supplemental Requests Restricted Funds Organization 700000 Grants and Contracts 262010 State Allocation - On-behalf Benefits 940100 GO Debt Service Total Restricted Funds Transfers Organization 291000 Transfer out - Unrestricted to Stabilization and Startup Fund 291000 Transfer out - Unrestricted to Grant Fund - Matching 291000 Transfer out - Unrestricted to Grant Fund - Matching 291000 Transfer out - Unrestricted Debt Service Fund	Campus Admin	\$ 30,000 \$ 30,000 Salaries \$ 2,110,807 \$ 2,110,807	Benefits \$ 504,017 8,984,595 - \$ 9,488,612	Operating 33,165,533 S 68,723,142 Operating \$ 25,000,000 118,706 26,157,990	Capital S 442,520 S 442,520 Capital	Total \$ 36,614,953
402505 Financial Services 402705 Purchasing Total Reserve for Supplemental Requests Restricted Funds Organization 700000 Grants and Contracts 262010 State Allocation - On-behalf Benefits 940100 GO Debt Service Total Restricted Funds Transfers Organization 291000 Transfer out - Unrestricted to Stabilization and Startup Fund 291000 Transfer out - Unrestricted OF ACC) to Auxiliary Fund 291000 Transfer out - Unrestricted to Grant Fund - Matching 291000 Transfer out - Unrestricted Debt Service Fund 291000 Transfer out - Unrestricted Debt Service Fund 291000 Transfer out - Stabilization and Startup to Debt Service Fund	Campus Admin	\$ 30,000 Salaries \$ 2,110,807 Salaries \$ 2,110,807	Benefits \$ 504,017 8,984,595 \$ 9,488,612 Benefits \$	Operating 3,165,500 33,557,609 35,165,533 68,723,142 Operating \$ 25,000,000 250,000 118,706 26,157,990 9,960,545	Capital \$ 442,520 S 442,520 Capital \$	Total \$ 36,614,953
402505 Financial Services 402705 Purchasing Total Reserve for Supplemental Requests Restricted Funds Organization 700000 Grants and Contracts 262010 State Allocation - On-behalf Benefits 940100 GO Debt Service Total Restricted Funds Transfers Organization 291000 Transfer out - Unrestricted to Stabilization and Startup Fund 291000 Transfer out - Unrestricted to Grant Fund - Matching 291000 Transfer out - Unrestricted to Grant Fund - Matching 291000 Transfer out - Unrestricted Debt Service Fund	Campus Admin	\$ 30,000 \$ 30,000 Salaries \$ 2,110,807 \$ 2,110,807	Benefits \$ 504,017 8,984,595 - \$ 9,488,612	Operating 33,165,533 S 68,723,142 Operating \$ 25,000,000 118,706 26,157,990	Capital S 442,520 S 442,520 Capital	Total \$ 36,614,953
402505 Financial Services 402705 Purchasing Total Reserve for Supplemental Requests Restricted Funds Organization 700000 Grants and Contracts 262010 State Allocation - On-behalf Benefits 940100 GO Debt Service Total Restricted Funds Transfers Organization 291000 Transfer out - Unrestricted to Stabilization and Startup Fund 291000 Transfer out - Unrestricted OF ACC) to Auxiliary Fund 291000 Transfer out - Unrestricted to Grant Fund - Matching 291000 Transfer out - Unrestricted Debt Service Fund 291000 Transfer out - Unrestricted Debt Service Fund 291000 Transfer out - Stabilization and Startup to Debt Service Fund	Campus Admin	\$ 30,000 Salaries \$ 2,110,807 Salaries \$ 2,110,807	Benefits \$ 504,017 8,984,595 \$ 9,488,612 Benefits \$	Operating 3,165,500 33,557,609 35,165,533 68,723,142 Operating \$ 25,000,000 250,000 118,706 26,157,990 9,960,545	Capital \$ 442,520 S 442,520 Capital \$	Total \$ 36,614,953
402505 Financial Services 402705 Purchasing Total Reserve for Supplemental Requests Restricted Funds Organization 700000 Grants and Contracts 262010 State Allocation - On-behalf Benefits 940100 GO Debt Service Total Restricted Funds Transfers Organization 291000 Transfer out - Unrestricted to Stabilization and Startup Fund 291000 Transfer out - Unrestricted to Grant Fund - Matching 291000 Transfer out - Unrestricted Debt Service Fund Total Transfers Total Transfer out - Stabilization and Startup to Debt Service Fund Total Transfers	Campus Admin	\$ 30,000 Salaries \$ 2,110,807 Salaries \$ 2,110,807	Benefits \$ 504,017 8,984,595 \$ 9,488,612 Benefits \$	Operating 3,165,500 33,557,609 35,165,533 68,723,142 Operating \$ 25,000,000 250,000 118,706 26,157,990 9,960,545	Capital \$ 442,520 S 442,520 Capital \$	Total \$ 36,614,953
402505 Financial Services 402705 Purchasing Total Reserve for Supplemental Requests Restricted Funds Organization 700000 Grants and Contracts 262010 State Allocation - On-behalf Benefits 940100 GO Debt Service Total Restricted Funds Transfers Organization 291000 Transfer out - Unrestricted to Stabilization and Startup Fund 291000 Transfer out - Unrestricted (SAFAC) to Auxiliary Fund 291000 Transfer out - Unrestricted Debt Service Fund 291000 Transfer out - Stabilization and Startup to Debt Service Fund 291000 Transfer out - Stabilization and Startup to Debt Service Fund Total Transfers Other Adjustments	Campus Admin	\$ 30,000 Salaries \$ 2,110,807 Salaries \$ 2,110,807 Salaries \$	Benefits \$ 504,017 8,984,595 \$ 9,488,612 Benefits \$	Operating 33,557,609 35,165,533 68,723,142 Operating 250,000 118,706 26,157,990 9,960,545 61,487,241	Capital \$ 442,520 S 442,520 Capital \$	Total \$ 36,614,953 8,984,595 35,165,533 \$ 80,765,081 Total \$ 25,000,000 250,000 118,706 26,157,990 9,960,545 \$ 61,487,241
402505 Financial Services 402705 Purchasing Total Reserve for Supplemental Requests Restricted Funds Organization 700000 Grants and Contracts 262010 State Allocation - On-behalf Benefits 940100 GO Debt Service Total Restricted Funds Transfers Organization 291000 Transfer out - Unrestricted to Stabilization and Startup Fund 291000 Transfer out - Unrestricted GAFAC) to Auxiliary Fund 291000 Transfer out - Unrestricted Debt Service Fund 291000 Transfer out - Stabilization and Startup to Debt Service Fund Total Transfers Other Adjustments Organization	Admin	\$ 30,000 Salaries \$ 2,110,807 Salaries \$ 2,110,807 Salaries \$	Benefits \$ 504,017 8,984,595 - \$ 9,488,612 Benefits \$	Operating 33,557,609 35,165,533 68,723,142 Operating \$25,000,000 250,000 118,706 26,157,990 9,960,545 61,487,241 Operating	Capital S 442,520 Capital S - S - S - Capital Capital Capital	Total \$ 36,614,953
402505 Financial Services 402705 Purchasing Total Reserve for Supplemental Requests	Campus Admin	\$ 30,000 Salaries \$ 2,110,807 Salaries \$ 2,110,807 Salaries \$	Benefits \$ 504,017 8,984,595 \$ 9,488,612 Benefits \$	Operating 33,557,609 35,165,533 68,723,142 Operating 250,000 118,706 26,157,990 9,960,545 61,487,241	Capital S 442,520 S 442,520 Capital S	Total \$ 25,000,000 23,113 \$ 218,113 Total \$ 36,614,953 8,984,595 35,165,533 \$ 80,765,081 Total \$ 25,000,000 250,000 118,7090 9,960,545 \$ 61,487,241 Total \$ 16,630,452
402505 Financial Services	Campus Admin	\$ 30,000 Salaries \$ 2,110,807 Salaries \$ 2,110,807 Salaries \$	Benefits \$ 504,017 8,984,595 - \$ 9,488,612 Benefits \$	Operating 33,557,609 35,165,533 68,723,142 Operating \$25,000,000 250,000 118,706 26,157,990 9,960,545 61,487,241 Operating	Capital S 442,520 S - S - S - S - Capital	Total \$ 25,000,000 23,113 \$ 218,113 Total \$ 36,614,953 8,984,595 35,165,533 \$ 80,765,081 Total \$ 25,000,000 250,000 118,706 26,157,990 9,960,545 \$ 61,487,241 Total \$ 16,630,452 (12,880,000)
402505 Financial Services 402705 Purchasing Total Reserve for Supplemental Requests	Campus Admin	\$ 30,000 Salaries \$ 2,110,807 Salaries \$ 2,110,807 Salaries \$	Benefits \$ 504,017 8,984,595 - \$ 9,488,612 Benefits \$	Operating 33,557,609 35,165,533 68,723,142 Operating \$25,000,000 250,000 118,706 26,157,990 9,960,545 61,487,241 Operating	Capital \$ 442,520	Total \$ 36,614,953
402505 Financial Services	Campus Admin	\$ 30,000 Salaries \$ 2,110,807 Salaries \$ 2,110,807 Salaries \$	Benefits \$ 504,017 8,984,595 - \$ 9,488,612 Benefits \$	Operating 33,557,609 35,165,533 68,723,142 Operating \$25,000,000 250,000 118,706 26,157,990 9,960,545 61,487,241 Operating	Capital S 442,520 S - S - S - S - Capital	Total \$ 25,000,000 23,113 \$ 218,113 Total \$ 36,614,953 8,984,595 35,165,533 \$ 80,765,081 Total \$ 25,000,000 250,000 118,706 26,157,990 9,960,545 \$ 61,487,241 Total \$ 16,630,452 (12,880,000)

Collin County Community College District Leadership Unit Expense Detail Chief Financial Officer Fiscal Year Ending August 31, 2021

Other Adjustments

Organization	Campus	Salaries		Benefits		Operating		Capital	Total	
 Capitalized Expenses - 2020 Limited Tax Bond Series 	Admin				-			(133,128,987)		(133,128,987)
Total Other Adjustments		\$		\$		\$	16,630,452	\$ (152,641,417)	\$	(136,010,965)
Grand Total		\$	9,421,960	\$	11,845,450	\$	149,713,167	\$ (147,793,397)	\$	23,187,180

Collin County Community College District Leadership Unit Expense Detail Chief of Staff Fiscal Year Ending August 31, 2021

Campus	Salaries	Benefits	Operating	Capital	Total
Admin	\$ 296,430	\$ 41,280	\$ 177,004	\$ -	\$ 514,714
	\$ 296,430	\$ 41,280	\$ 177,004	\$ -	\$ 514,714
Commun	Calcuin	Donafita	Oceantina	Conital	T-4-1
<u></u> -		Ф.			Total \$ 205,000
Admin	\$ -	\$ -	\$ 205,000	\$ -	\$ 205,000
	<u> </u>	Admin \$ 296,430 \$ 296,430 \$ 296,430 Campus Salaries Admin \$ -	Admin \$ 296,430 \$ 41,280 \$ 296,430 \$ 41,280 Campus Salaries Benefits Admin \$ - \$ -	Admin \$ 296,430 \$ 41,280 \$ 177,004 \$ 296,430 \$ 41,280 \$ 177,004 Campus Salaries Benefits Operating Admin \$ - \$ - \$ 205,000	Admin \$ 296,430 \$ 41,280 \$ 177,004 \$ - \$ 296,430 \$ 41,280 \$ 177,004 \$ - Campus Salaries Benefits Operating Capital Admin \$ - \$ - \$ 205,000 \$ -

Collin County Community College District Leadership Unit Expense Detail Chief Human Resources Officer Fiscal Year Ending August 31, 2021

Current Unrestricted Fund

Organization 402005 Human Resources Total Current Unrestricted Fund	Campus Admin	Salaries \$ 1,927,441 \$ 1,927,441	Benefits \$ 518,962 \$ 518,962	Operating \$ 477,133 \$ 477,133	Capital	Total \$ 2,923,536 \$ 2,923,536
Reserve for Supplemental Requests Organization 402005 Human Resources Total Reserve for Supplemental Requests	<u>Campus</u> Admin	Salaries -	Benefits \$ - \$ -	Operating \$ 25,500 \$ 25,500	Capital	Total \$ 25,500 \$ 25,500
Grand Total		\$ 1,927,441	\$ 518,962	\$ 502,633	s -	\$ 2,949,036

Collin County Community College District Leadership Unit Expense Detail Chief Innovation Officer Fiscal Year Ending August 31, 2021

Current Unrestricted Fund

	Organization	Campus		Salaries	Benefits	(Operating	Capital		Total
401405	Tech Services Strategic Initiatives	Admin	\$	767,905	\$ 121,530	\$	136,495	\$:	\$ 1,025,930
401705	Technology Services - CIO	Admin		230,286	32,251		591,019		-	853,556
401805	Tech Services - Software Support	Admin		1,600,672	243,015		119,150		-	1,962,837
401905	Chief Information Security Officer	Admin		1,078,092	174,520		3,149,427		-	4,402,039
403105	Chief Innovation Officer	Admin		265,645	28,054		57,000	-		350,699
403500	Campus Technology Services	McKinney		578,071	90,641		26,000	-	-	694,712
403502	Campus Technology Services	Plano		611,554	100,323		76,000	-		787,877
403504	Campus Technology Services	CYC		288,932	44,959		11,000	-	-	344,891
403505	Campus Technology Services	Admin		262,436	38,028		1,581,350		-	1,881,814
403506	Campus Technology Services	Frisco		480,762	73,439		51,000	-		605,201
403507	Campus Technology Services	CHEC		214,643	31,991		20,800	-	-	267,434
403510	Campus Technology Services	Tech		239,958	32,634		35,000	-	-	307,592
403512	Campus Technology Services	Wylie		150,572	13,571		35,000	-	-	199,143
403905	Tech Services Project Mgmt	Admin		110,900	15,539		13,500	-	-	139,939
450103	e-Learning Centers	Admin		1,257,277	198,296		66,932	-		1,522,505
Total Cu	Total Current Unrestricted Fund			8,137,705	\$ 1,238,791	\$	5,969,673	\$	- :	\$ 15,346,169

Reserve for Supplemental Requests

	Organization	Campus	S	Salaries	I	Benefits	(Operating	Capital	Total
401405	Tech Services Strategic Initiatives	Admin	\$	_	\$	-	\$	58,300	\$ -	\$ 58,300
401705	Technology Services - CIO	Admin		-		-		135,000	-	135,000
401905	Chief Information Security Officer	Admin		-		-		613,943	270,000	883,943
403500	Campus Technology Services	McKinney		-		-		-	233,040	233,040
403502	Campus Technology Services	Plano		-		-		-	195,000	195,000
403504	Campus Technology Services	CYC		-		-		68,000	191,000	259,000
403506	Campus Technology Services	Frisco		-		-		5,000	350,000	355,000
403507	Campus Technology Services	CHEC		-		-		-	120,053	120,053
403508	Campus Technology Services	Rockwall ISD		-		-		18,000	-	18,000
450103	e-Learning Centers	Admin		88,501				150,500		239,001
Total Reserve for Supplemental Requests			\$	88,501	\$	-	\$	1,048,743	\$ 1,359,093	\$ 2,496,337

Grand Total <u>\$ 8,226,206</u> <u>\$ 1,238,791</u> <u>\$ 7,018,416</u> <u>\$ 1,359,093</u> <u>\$ 17,842,506</u>

Collin County Community College District Leadership Unit Expense Detail General Counsel Fiscal Year Ending August 31, 2021

Current Unrestricted Fund

Organization	Campus	Salaries	Е	Benefits	_ O	perating	Cap	ital	Total
403805 General Counsel	Admin	\$ 179,408	\$	19,209	\$	10,000	\$		\$ 208,617
Total Current Unrestricted Fund		\$ 179,408	\$	19,209	\$	10,000	\$		\$ 208,617
Grand Total		\$ 179,408	\$	19,209	\$	10,000	\$		\$ 208,617

Collin County Community College District Leadership Unit Expense Detail VP Facilities and Construction Fiscal Year Ending August 31, 2021

Current Unrestricted Fund

Grand Total

	Organization	Campus	Salaries	Benefits	Operating	Capital	Total
402605	Mail Services	Admin	\$ 83,973	\$ 17,046	\$ 19,474	\$ -	\$ 120,493
460000	Physical Plant Support Svcs	McKinney	658,621	186,767	1,900,089	30,000	2,775,47
460002	Physical Plant Support Svcs	Plano	852,858	270,681	2,524,268	-	3,647,80
460004	Physical Plant Support Svcs	CYC	256,885	79,752	437,146	-	773,783
460005	Facilities Administration	Admin	304,295	50,215	4,207,705	-	4,562,213
460006	Physical Plant Support Svcs	Frisco	786,960	233,890	2,258,840	_	3,279,690
460007	Physical Plant Support Svcs	CHEC	212,775	65,458	632,337	_	910,570
460010	Physical Plant Support Svcs	Tech	495,707	161,703	2,172,582	_	2,829,992
460011	Physical Plant Support Svcs	McKinney	183,083	56,428	771,850	26,000	1,037,36
460012	Physical Plant Support Svcs	Wylie	552,246	178,563	1,884,800	· -	2,615,609
460205	Grounds Maintenance	McKinney	441,985	145,840	1,096,557	_	1,684,382
460305	Facilities Operations	Admin	318,328	80,406	5,000	_	403,734
460505	Maintenance	Admin	176,260	61,557	3,000	_	240,817
Total Cu	rrent Unrestricted Fund		\$ 5,323,976	\$ 1,588,306	\$ 17,913,648	\$ 56,000	\$ 24,881,930
Auxiliary	Fund						
	Organization	Campus	Salaries	Benefits	Operating	Capital	Total
			\$ 90,402	\$ 21,627	\$ 650,000	\$ -	\$ 762,029
870405	Facilities - Student Housing	Plano					
Total Au	Facilities - Student Housing xiliary Fund for Supplemental Requests	Plano	\$ 90,402	\$ 21,627	\$ 650,000	\$ -	\$ 762,029
Fotal Au	xiliary Fund For Supplemental Requests		\$ 90,402	\$ 21,627	\$ 650,000	<u>s</u> -	
Fotal Au	xiliary Fund for Supplemental Requests Organization	<u>Campus</u>	\$ 90,402 Salaries	\$ 21,627	\$ 650,000 Operating	S -	Total
Reserve 1	for Supplemental Requests Organization Mail Services	Campus Admin	\$ 90,402	\$ 21,627	\$ 650,000 Operating \$ 25,500	Capital	Total \$ 25,500
Reserve 1 402605 460000	for Supplemental Requests Organization Mail Services Physical Plant Support Svcs	<u>Campus</u> Admin McKinney	\$ 90,402 Salaries	\$ 21,627	S 650,000 Operating \$ 25,500 20,500	S -	Total \$ 25,500 20,500
Reserve 1 402605 460000 460002	for Supplemental Requests Organization Mail Services Physical Plant Support Sves Physical Plant Support Sves	Campus Admin McKinney Plano	\$ 90,402 Salaries	\$ 21,627	\$ 650,000 Operating \$ 25,500	Capital S -	Total \$ 25,500 20,500 50,000
Reserve 1 402605 460000 460002 460004	For Supplemental Requests Organization Mail Services Physical Plant Support Sves Physical Plant Support Sves Physical Plant Support Sves Physical Plant Support Sves	Campus Admin McKinney Plano CYC	\$ 90,402 Salaries	\$ 21,627	Operating \$ 25,500 20,500 50,000	Capital	Total \$ 25,500 20,500 50,000 28,000
402605 460000 460002 460004 460005	For Supplemental Requests Organization Mail Services Physical Plant Support Sves Physical Plant Support Sves Physical Plant Support Sves Physical Plant Support Sves Facilities Administration	Campus Admin McKinney Plano CYC Admin	\$ 90,402 Salaries	\$ 21,627	Operating \$ 25,500 20,500 50,000	Capital \$ 28,000	Total \$ 25,500 20,500 50,000 28,000 39,450
Reserve f 402605 460000 460002 460004 460005 460006	For Supplemental Requests Organization Mail Services Physical Plant Support Svcs Physical Plant Support Svcs Physical Plant Support Svcs Facilities Administration Physical Plant Support Svcs	Campus Admin McKinney Plano CYC Admin Frisco	\$ 90,402 Salaries	8 21,627 Benefits	Operating \$ 25,500 20,500 50,000	Capital S -	Total \$ 25,500 20,500 50,000 28,000 39,456 11,700
Reserve 1 402605 460000 460002 460004 460005 460006 460011	for Supplemental Requests Organization Mail Services Physical Plant Support Sves Physical Plant Support Sves Physical Plant Support Sves Facilities Administration Physical Plant Support Sves Physical Plant Support Sves Physical Plant Support Sves	Campus Admin McKinney Plano CYC Admin Frisco McKinney	\$ 90,402 Salaries \$ - - 39,456	\$ 21,627	Operating \$ 25,500 20,500 50,000	<u>Capital</u> \$ 28,000	Total \$ 25,500 20,500 50,000 28,000 39,450 11,700 24,000
402605 460000 4600002 4600004 4600005 460006 4600011 460205	Organization Mail Services Physical Plant Support Sves Physical Plant Support Sves Physical Plant Support Sves Physical Plant Support Sves Facilities Administration Physical Plant Support Sves Physical Plant Support Sves Physical Plant Support Sves Physical Plant Support Sves Grounds Maintenance	Campus Admin McKinney Plano CYC Admin Frisco McKinney McKinney	\$ 90,402 Salaries \$ - - 39,456 - 40,000	8 21,627 Benefits	Operating \$ 25,500 20,500 50,000 11,700 24,000 39,000	Capital \$ 28,000 75,000	Total \$ 25,500 20,500 50,000 28,000 39,450 11,700 24,000 154,000
402605 460000 460002 460000 460005 460006 460011 460205 460305	Organization Mail Services Physical Plant Support Svcs Physical Plant Support Svcs Physical Plant Support Svcs Facilities Administration Physical Plant Support Svcs Facilities Administration Physical Plant Support Svcs Grounds Maintenance Facilities Operations	Campus Admin McKinney Plano CYC Admin Frisco McKinney	\$ 90,402 Salaries \$ - - 39,456 - 40,000 46,992	Benefits \$	Operating \$ 25,500 20,500 50,000 11,700 24,000 39,000 29,500	Capital \$ - 28,000 - 75,000 56,000	Total \$ 25,500 20,500 50,000 28,000 39,450 11,700 24,000 154,000 132,492
402605 460000 460002 460000 460005 460006 460011 460205 460305	Organization Mail Services Physical Plant Support Sves Physical Plant Support Sves Physical Plant Support Sves Physical Plant Support Sves Facilities Administration Physical Plant Support Sves Physical Plant Support Sves Physical Plant Support Sves Physical Plant Support Sves Grounds Maintenance	Campus Admin McKinney Plano CYC Admin Frisco McKinney McKinney	\$ 90,402 Salaries \$ - - 39,456 - 40,000	8 21,627 Benefits	Operating \$ 25,500 20,500 50,000 11,700 24,000 39,000	Capital \$ 28,000 75,000	Total \$ 25,500 20,500 50,000 28,000 39,456 11,700 24,000 154,000
402605 460000 460002 460005 460006 460001 460006 460011 460205 460305	Organization Mail Services Physical Plant Support Sves Physical Plant Support Sves Physical Plant Support Sves Physical Plant Support Sves Facilities Administration Physical Plant Support Sves Physical Plant Support Sves Physical Plant Support Sves Grounds Maintenance Facilities Operations Serve for Supplemental Requests	Campus Admin McKinney Plano CYC Admin Frisco McKinney McKinney	\$ 90,402 Salaries \$ - - 39,456 - 40,000 46,992	Benefits \$	Operating \$ 25,500 20,500 50,000 11,700 24,000 39,000 29,500	Capital \$ - 28,000 - 75,000 56,000	Total \$ 25,500 20,500 50,000 28,000 39,450 11,700 24,000 154,000 132,492
402605 460000 460002 460004 460005 460006 460001 460205 460305 Total Res	Organization Mail Services Physical Plant Support Sves Physical Plant Support Sves Physical Plant Support Sves Physical Plant Support Sves Facilities Administration Physical Plant Support Sves Physical Plant Support Sves Physical Plant Support Sves Grounds Maintenance Facilities Operations Serve for Supplemental Requests	Campus Admin McKinney Plano CYC Admin Frisco McKinney McKinney	\$ 90,402 Salaries \$ - - 39,456 - 40,000 46,992	Benefits \$	Operating \$ 25,500 20,500 50,000 11,700 24,000 39,000 29,500	Capital \$ - 28,000 - 75,000 56,000	Total \$ 25,500 20,500 50,000 28,000 39,450 11,700 24,000 154,000 132,492
402605 460000 460002 460004 460005 460006 460001 460205 460305 Total Res	Organization Mail Services Physical Plant Support Sves Physical Plant Support Sves Physical Plant Support Sves Physical Plant Support Sves Facilities Administration Physical Plant Support Sves Physical Plant Support Sves Grounds Maintenance Facilities Operations Serve for Supplemental Requests d Funds	Campus Admin McKinney Plano CYC Admin Frisco McKinney McKinney Admin	\$ 99,402 \$ - - - - - - 39,456 - - 40,000 46,992 \$ 126,448	Benefits	Operating \$ 25,500 20,500 50,000 11,700 24,000 39,000 29,500 \$ 200,200	Capital \$ - 28,000 - 75,000 56,000 \$ 159,000	Total \$ 25,500 20,500 50,000 28,000 39,450 11,700 24,000 154,000 132,492 \$ 485,648

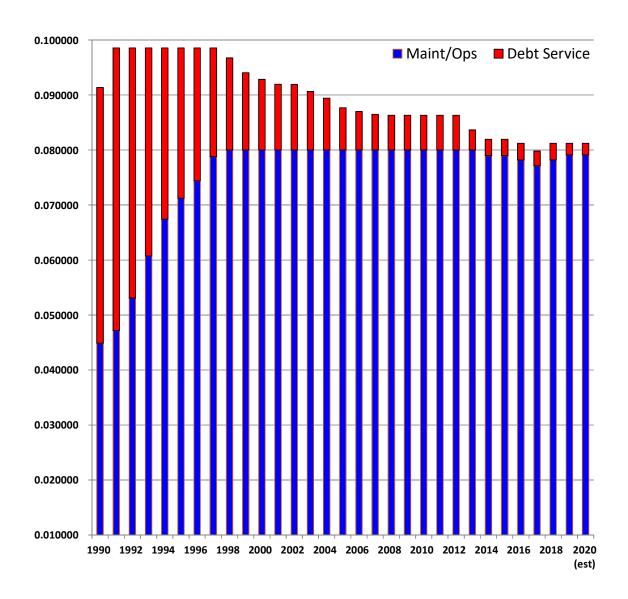
<u>\$ 5,540,826</u> <u>\$ 1,609,933</u> <u>\$ 18,763,848</u> <u>\$ 133,343,987</u> <u>\$ 159,258,594</u>



Collin County Community College District Tax Rates and Assessed Values 1990-2020

Tax	Maintenance/	Debt		Taxable	Percent
Year	Operations	Service	Total	Assessed Value	Change
1990	0.044890	0.046490	0.091380	14,786,788,519	2.12%
1991	0.047150	0.051400	0.098550	14,895,617,861	0.74%
1992	0.053075	0.045475	0.098550	15,780,825,893	0.74%
1993	0.060737	0.037813	0.098550	17,040,410,721	5.94%
1994	0.067433	0.031117	0.098550	19,073,164,850	7.98%
1995	0.071263	0.027287	0.098550	21,125,763,239	11.93%
1996	0.074383	0.024167	0.098550	23,604,560,147	10.76%
1997	0.078800	0.019750	0.098550	27,169,551,153	11.73%
1998	0.080000	0.016723	0.096723	31,331,924,855	15.10%
1999	0.080000	0.014049	0.094049	36,381,510,229	15.32%
2000	0.080000	0.012843	0.092843	41,929,246,552	16.12%
2001	0.080000	0.011946	0.091946	46,733,205,941	15.25%
2002	0.080000	0.011932	0.091932	49,186,131,414	11.46%
2003	0.080000	0.010646	0.090646	52,289,610,384	5.25%
2004	0.080000	0.009422	0.089422	56,262,029,392	6.31%
2005	0.080000	0.007683	0.087683	61,973,486,757	7.60%
2006	0.080000	0.006984	0.086984	68,715,640,383	10.20%
2007	0.080000	0.006493	0.086493	73,640,375,838	7.17%
2008	0.080000	0.006300	0.086300	74,543,801,881	1.23%
2009	0.080000	0.006300	0.086300	73,355,330,000	-1.59%
2010	0.080000	0.006300	0.086300	73,405,013,750	0.07%
2011	0.080000	0.006300	0.086300	73,591,792,695	0.25%
2012	0.080000	0.006299	0.086299	74,676,516,764	1.47%
2013	0.080000	0.003643	0.083643	79,457,495,979	6.40%
2014	0.078965	0.002995	0.081960	86,977,686,228	9.46%
2015	0.078965	0.002995	0.081960	96,453,193,058	10.89%
2016	0.078174	0.003048	0.081222	109,480,845,447	13.51%
2017	0.077118	0.002692	0.079810	125,262,578,238	14.42%
2018	0.078190	0.003032	0.081222	138,138,232,532	10.28%
2019	0.079100	0.002122	0.081222	152,009,993,287	10.04%
2020 (est)	0.079100	0.002122	0.081222	158,700,000,000	4.40%

Collin County Community College District Tax Rates and Assessed Values 1990-2020



Debt Service Debt Service Schedule of Requirements General Obligation Bonds

Fiscal	2010 Series	2010 Series	2010 Series	2018 Series	2018 Series	2018 Series	2020 Series	2020 Series	2020 Series	Grand	
Year	Principal	Interest	Total	Principal	Interest	Total	Principal	Interest	Total	Total	
2019-20	2,635,000	441,675	3,076,675	7,885,000	9,561,056	17,446,056			,	20,52	0,522,731
2020-21	2,760,000	323,100	3,083,100	8,205,000	9,245,656	17,450,656	1,915,000	17,148,088	19,063,088	39,59	9,596,844
2021-22	2,895,000	185,100	3,080,100	8,530,000	8,917,456	17,447,456	7,375,000	13,151,700	20,526,700	41,05	54,256
2022-23	1,345,000	40,350	1,385,350	8,955,000	8,490,956	17,445,956	9,260,000	12,782,950	22,042,950	40,87	40,874,256
2023-24	•	•		9,405,000	8,043,206	17,448,206	11,080,000	12,319,950	23,399,950	40,84	48,156
2024-25	•	•		9,875,000	7,572,956	17,447,956	11,740,000	11,765,950	23,505,950	40,95	10,953,906
2025-26	•	•		10,370,000	7,079,206	17,449,206	12,325,000	11,178,950	23,503,950	40,95	40,953,156
2026-27	•	•		10,885,000	6,560,706	17,445,706	12,940,000	10,562,700	23,502,700	40,94	48,406
2027-28	•	•		11,430,000	6,016,456	17,446,456	13,590,000	9,915,700	23,505,700	40,95	52,156
2028-29	•	•		12,005,000	5,444,956	17,449,956	14,270,000	9,236,200	23,506,200	40,95	40,956,156
2029-30	•	٠		12,605,000	4,844,706	17,449,706	14,980,000	8,522,700	23,502,700	40,95	10,952,406
2030-31	•	•		13,105,000	4,340,506	17,445,506	15,730,000	7,773,700	23,503,700	40,94	10,949,206
2031-32	•	•		13,630,000	3,816,306	17,446,306	16,515,000	6,987,200	23,502,200	40,94	40,948,506
2032-33	•	٠		14,175,000	3,271,106	17,446,106	17,340,000	6,161,450	23,501,450	40,94	17,556
2033-34	•	•		14,640,000	2,810,419	17,450,419	18,210,000	5,294,450	23,504,450	40,95	40,954,869
2034-35	•	•		15,225,000	2,224,819	17,449,819	18,940,000	4,566,050	23,506,050	40,95	55,869
2035-36	•	•		15,735,000	1,710,975	17,445,975	19,695,000	3,808,450	23,503,450	40,94	10,949,425
2036-37	•	•		16,290,000	1,160,250	17,450,250	20,485,000	3,020,650	23,505,650	40,95	40,955,900
2037-38	•	•		16,860,000	590,100	17,450,100	21,300,000	2,201,250	23,501,250	40,95	10,951,350
2038-39	1	1	1		1		22,155,000	1,349,250	23,504,250	23,50	23,504,250
Totals	\$ 9,635,000	\$ 990,225	\$ 10,625,225	\$ 229,810,000	\$ 101,701,800	\$ 331,511,800	\$ 279,845,000	\$ 157,747,338	\$ 437,592,338	\$ \$7.977	79,729,363

This page intentionally left blank.

Collin County Community College District Summary of Recurring and Non-Recurring Supplemental Expenses Fiscal Year Ending August 31, 2021

Cabinet	Org	Organization Name	Description	Recurring	Non-Recurring	Grand Totals
Current Unrestricted For New Positions and Additional Full-time						
Dickson, Michael	450103	e-Learning Centers	Distance Learning Compliance Director	\$ 88,501		
Eyle, Chris	460005	Facilities Administration	Administrative Assistant	39,456		
Eyle, Chris	460205	Grounds Maintenance	Irrigation Tech	40,000		
Eyle, Chris	460305	Facilities Operations	Journeyman Electrician	46,992		
Jenkins, Toni	452902	iCollin Virtual Campus	Associate Dean - 6 months	50,000		
Jenkins, Toni	452902	iCollin Virtual Campus	Assistant to Executive Dean	44,332		
Jenkins, Toni	452902	iCollin Virtual Campus	Program Coordinators - 3 months - qty 2	27,228		
Jenkins, Toni	603602	American Sign Language	Lab Supervisor - funded within current allocation	-		
Matkin, Neil	400305	Internal Auditing	Auditors - qty 2	117,000		
Matkin, Neil	402805	Police Department	Dispatchers - qty 2	78,918		
Matkin, Neil	402805	Police Department	Clery Accreditation Manager	55,000		
Matkin, Neil	402805	-		39,698		
		Police Department	Support Sergeant - 6 months			
Schumann, Sherry	420405	Registration and Records	Veteran Transition Specialist	50,832		
Schumann, Sherry	420705	Dual Credit	College and Career Counselors - qty 5	260,000		
Schumann, Sherry	420905	Call Center	Call Center Staff	35,353		
			Total Full-time	973,310		
Part-time, Non-teach an	d Overtime					
Irby, Melissa	402505	Financial Services	Additional overtime	30,000		
Jenkins, Toni	601006	Writing Center	Writing Center Tutor - part-time	17,626		
Jenkins, Toni	606400	Health Professions	Faculty Nursing Stipends - qty 2	18,000		
Jenkins, Toni	610400	Surgical Assisting	Surgical Assisting stipends	5,000		
Jenkins, Toni	610800	Science Den	Science Den Tutor - part-time	17,262		
Matkin, Neil	400005	District President	Intern - part-time	15,000		
Matkin, Neil	402805	Police Department	Additional overtime	25,000		
Schumann, Sherry	420405	Registration and Records	Veteran Transition Specialist - part-time	42,202		
			Total Part-time, Non-teach and Overtime	170,090	-	170,090
			Total New Positions and Additional Funding - Staff	1,143,400	-	1,143,400
Current Unrestricted For Recurring Expenses	und - Operatin	g Expenses				
Davison, Kimberly	401505	Chief of Staff	All College Day - cost increase	50,000		
Dickson, Michael	401405	Tech Services Strategic Initiatives	Accessibility Software Platforms - Arc/Canvas Studio	58,300		
Dickson, Michael	401705	Technology Services - CIO	Printing increase - Tech and Wylie campuses	75,000		
Dickson, Michael	401705	Technology Services - CIO	Microsoft software renewal - new campuses	60,000		
Dickson, Michael	401905	Chief Information Security Officer	Server/equipment warranties - qty 12	15,300		
Dickson, Michael	401905	Chief Information Security Officer	APC extended service contracts - UPS	30,000		
Dickson, Michael	401905	Chief Information Security Officer	APC extended service contracts - Galaxy 5000	11,000		
Dickson, Michael	401905	Chief Information Security Officer	Cisco SmartNet equipment warranties	50,000		
Dickson, Michael	401905	Chief Information Security Officer	SecureWorks iSensors, monitor and defense - internet and public facing servers - required compliance	142,443		
Dickson, Michael	401905	Chief Information Security Officer	RSA Hosted SIEM solution - required compliance	115,000		
Dickson, Michael	401905	Chief Information Security Officer	Libert extended service contracts - UPS	11,000		
·		•				
Dickson, Michael	450103	e-Learning Centers	Honorlock software	95,000		

Collin County Community College District Summary of Recurring and Non-Recurring Supplemental Expenses Fiscal Year Ending August 31, 2021

Cabinet	Org	Organization Name	Description	Recurring N	Non-Recurring	Grand Totals
Eyle, Chris	460002	Physical Plant Support Svcs	Maintenance - existing campus mechanical equipment	50,000		
Eyle, Chris	460011	Physical Plant Support Svcs	Annual air filter purchase - Public Safety Training Center	24,000		
Eyle, Chris	460205	Grounds Maintenance	Contract labor - additional needs	30,000		
Eyle, Chris	460205	Grounds Maintenance	Department uniform rental	5,000		
Eyle, Chris	460305	Facilities Operations	Preventative Maintenance - plumbing supplies	5,000		
Eyle, Chris	460305	Facilities Operations	Annual fuel cost - Plumbers/Electricians/Painters	6,000		
Eyle, Chris	460305	Facilities Operations	Annual uniform rentals - Plumbers/Electricians/Painters	2,500		
Irby, Melissa	402505	Financial Services	Increase in credit card fees	40,000		
Irby, Melissa	402505	Financial Services	Professional development - new staff	15,000		
Irby, Melissa	402505	Financial Services	Supplies - new staff	15,000		
Irby, Melissa	402505	Financial Services	Synario forecasting software - subscription/consulting	35,000		
Jenkins, Toni	452902	iCollin Virtual Campus	Operating expenses - new org budget SCBA Breathing Units - Annual Replacement Plan initiated	23,500		
Jenkins, Toni	605300	Fire Protection Tech	FY20	51,000		
Jenkins, Toni	605300	Fire Protection Tech	Firefighter bunker gear	38,000		
Jenkins, Toni	610400	Surgical Assisting	Operating expenses - new org budget	24,750		
Jenkins, Toni	610900	Activity Care	Operating expenses - new org budget	10,700		
Jenkins, Toni	611000	Medical Assisting	Operating expenses - new org budget	24,000		
Jenkins, Toni	611100	CPR	Operating expenses - new org budget	7,800		
Jenkins, Toni	650205	CE Law Enforcement	Vehicle repair expense	8,000		
Jenkins, Toni	650205	CE Law Enforcement	Vehicle operating expense	2,500		
Jenkins, Toni	650205	CE Law Enforcement	Firing range complex maintenance	8,000		
Matkin, Neil	400005	District President	Meetings - additional costs	5,400		
Matkin, Neil	400305	Internal Auditing	Continuing education/certifications - new staff	8,400		
Matkin, Neil	402805	Police Department	Required federal/state training	27,209		
Matkin, Neil	402805	Police Department	SAAS software - conversion of server to cloud storage	22,000		
Matkin, Neil	402805	Police Department	Wi-fi/FirstNet - additional vehicles	10,000		
Nickerson, Floyd	402005	Human Resources	HireRight - work history checks	10,000		
Nickerson, Floyd	402005	Human Resources	Professional development - new staff	8,000		
Nickerson, Floyd	402005	Human Resources	Promotional items - new hires	7,500		
			Total Operating Expenses - Recurring	1,237,302		
Non-Recurring Expenses						
Davison, Kimberly	401505	Chief of Staff	IN2 Architecture - Master Plan services		155,000	
Dickson, Michael	401905	Chief Information Security Officer	Replace end-of-life backup systems - hardware/software		150,000	
Dickson, Michael	401905	Chief Information Security Officer	VMWare vRealize Operations 7 Adv software - qty 30		66,000	
Dickson, Michael	401905	Chief Information Security Officer	Replace end-of-life VoIP servers - qty 3		120,000	
Dickson, Michael	401905	Chief Information Security Officer	UPS replacements		90,000	
Dickson, Michael	401905	Chief Information Security Officer	Telephone gateways - Plano/CYC Cisco Long Range SFP single mode fiber inserts -connect Plano		64,000	
Dickson, Michael	401905	Chief Information Security Officer	Library to MDF in main building - qty 8		19,200	
Dickson, Michael	403500	Campus Technology Services	Podium upgrades - qty 16		208,000	
Dickson, Michael	403500	Campus Technology Services	Replace out-of-date media systems - science labs - qty 2		25,040	
Dickson, Michael	403502	Campus Technology Services	Podium upgrades - qty 15		195,000	
Dickson, Michael	403504	Campus Technology Services	Screen replacements - qty 17		17,000	
Dickson, Michael	403504	Campus Technology Services	Screen/projector/podium upgrades		242,000	
Dickson, Michael	403506	Campus Technology Services	Full Media Solutions - qty 26		338,000	

Collin County Community College District Summary of Recurring and Non-Recurring Supplemental Expenses Fiscal Year Ending August 31, 2021

Cabinet	Org	Organization Name	Description	Recurring	Non-Recurring G	rand Totals
Dickson, Michael	403506	Campus Technology Services	Eye in the Sky audio/video system - Culinary		12,000	
Dickson, Michael	403506	Campus Technology Services	Replace projector components - conference room - qty 2		5,000	
Dickson, Michael	403507	Campus Technology Services	Pole Vault/lectern - qty 8		97,608	
Dickson, Michael	403507	Campus Technology Services	Room 100 upgrade		22,445	
Dickson, Michael	450103	e-Learning Centers	Mediascape table setup - Frisco/McKinney/Plano labs		55,500	
Dickson, Michael	403508	Campus Technology Services	Update Rockwall podiums - qty 6		18,000	
Eyle, Chris	402605	Mail Services	Mail equipment upgrades		25,500	
Eyle, Chris	460000	Physical Plan Support Svcs	Equipment - cooling tower/HVAC cleaning		20,500	
Eyle, Chris	460004	Physical Plan Support Svcs	Truck		28,000	
Eyle, Chris	460006	Physical Plan Support Svcs	Replace exterior trash cans		11,700	
Eyle, Chris	460205	Grounds Maintenance	Truck - Wylie campus		28,000	
Eyle, Chris	460205	Grounds Maintenance	Truck - Public Safety Training Center		28,000	
Eyle, Chris	460205	Grounds Maintenance	60" Gravely zero turn riding mower		19,000	
Eyle, Chris	460205	Grounds Maintenance	Push mowers/backpack blowers/edgers/weed eaters		4,000	
Eyle, Chris	460305	Facilities Operations	Facilities worker safety plan		10,000	
Eyle, Chris	460305	Facilities Operations	Tools - Journeyman Plumber/Electrician		6,000	
Eyle, Chris	460305	Facilities Operations	Truck - Plumbing Department		28,000	
Eyle, Chris	460305	Facilities Operations	Truck - Electrical Department		28,000	
Irby, Melissa	402505	Financial Services	Concur Software - increased cost		20,000	
Irby, Melissa	402505	Financial Services	Furniture - new staff		25,000	
Irby, Melissa	402505	Financial Services	Laptops - new staff		15,000	
Irby, Melissa	402705	Purchasing	Jaggaer/SciQuest software - 1 year extension		23,113	
Jenkins, Toni	452902	iCollin Virtual Campus	Computers - iCollin Virtual Campus		4,000	
Jenkins, Toni	605800	Diagnostic Medical Sonography	Accreditation costs - Diagnostic Medical Sonography		4,350	
Jenkins, Toni	606200	Dental Hygiene	Accreditation costs - Dental Hygiene		2,900	
Jenkins, Toni	607202	Electronic Engineering Tech	Fanuc LRMate robot		52,000	
Matkin, Neil	400105	Board of Trustees	Equipment/computers - new Trustees		1,500	
Matkin, Neil	400305	Internal Auditing	Auditing documentation software		16,000	
Matthews, Stephen	402905	External Relations	Event Planner - new campus events		50,000	
			Total Operating Expenses - Non-Recurring		2,350,356	
			Total Current Unrestricted Operating Expenses	1,237,30	2 2,350,356	3,587,658
			Total Current Unrestricted Fund Supplemental Expenses	\$ 2,380,702	\$ 2,350,356 \$	4,731,058

Composite Financial Index, Core Financial and Other Ratios

Fiscal Year 2019 General Obligation Bond Debt Excluded

	Fiscal Year 2019 General Ob	ilgation Bond Deb	Lexciuded					
Financial		Composite						
Stress	B141.14	Financial	Return on Net	Operating	Primary	Viability	Equity	Leverage
Indicators	District	Index	Position	Margin	Reserve	Ratio	Ratio	Ratio
0	Alamo	3.0	13.6%	3.7%	0.25	0.54	38.6%	0.34
0	Alvin	6.6	13.7%	10.6%	0.27	154.87	42.7%	0.00
<u>2</u> 0	Amarillo Angelina	4.2 5.7	(0.4%) 5.1%	(1.8%) 3.1%	0.38	5.08 68.40	55.4% 70.9%	0.03
<u>3</u>	Austin	3.2	27.8%	3.1%	0.46 0.19	0.18	16.9%	2.21
0	Blinn	4.6	13.2%	14.8%	0.19	0.76	53.3%	0.57
1	Brazosport	2.7	9.5%	(1.8%)	0.84	1.29	42.8%	0.57
0	Central Texas	7.2	2.7%	9.2%	0.93	73.31	87.4%	0.07
1	Cisco	1.6	4.0%	1.2%	0.93	0.74	64.5%	0.00
2	Clarendon	1.1	2.4%	(0.7%)	0.13	0.74	74.8%	0.02
0	Coastal Bend	3.4	3.5%	7.0%	0.18	1.50	59.6%	0.02
<u>3</u>	College Of The Mainland	0.7	(8.2%)	3.2%	0.30	0.62	16.6%	0.20
0	Collin	8.8	8.3%	17.9%	1.73	310.10	65.4%	0.00
0	Dallas	6.6	10.0%	2.7%	0.66	68.36	72.3%	0.00
0	Del Mar	5.8	13.1%	9.7%	0.44	2.80	37.6%	0.00
0	El Paso	4.2	8.8%	9.0%	0.63	0.83	49.7%	0.63
<u> </u>	Frank Phillips	(2.0)	(4.1%)	(11.3%)	(0.04)	(1.26)	74.5%	0.03
0	Galveston	7.0	5.8%	7.8%	0.72	57.42	87.6%	0.00
0	Grayson	6.8	7.4%	7.0%	0.72	3.80	65.4%	0.05
0	Hill	4.9	1.8%	0.0%	0.45	164.70	86.6%	0.00
1	Houston	2.1	4.7%	(1.0%)	0.13	0.70	39.7%	0.51
1	Howard	2.7	4.1%	(3.8%)	0.49	1.68	65.4%	0.21
<u>3</u>	Kilgore	1.2	(0.7%)	(0.7%)	0.13	0.98	79.5%	0.13
0	Laredo	4.9	15.3%	8.1%	0.66	0.70	29.1%	0.89
0	Lee	5.0	18.4%	10.3%	0.45	1.18	44.5%	0.26
<u>3</u>	Lone Star	2.0	14.6%	(0.5%)	0.12	0.33	32.3%	0.25
1	McLennan	2.1	4.4%	(1.6%)	0.29	1.32	42.3%	0.26
0	Midland	7.5	11.4%	12.5%	0.70	4.70	73.7%	0.07
<u>2</u>	Navarro	1.5	2.3%	(0.9%)	0.28	0.78	60.1%	0.26
<u> </u>	North Central Texas	3.1	(5.3%)	(10.7%)	0.20	7.22	65.8%	0.04
2	Northeast Texas	0.8	3.6%	(6.0%)	0.16	0.51	27.8%	0.43
0	Odessa	7.2	13.4%	13.0%	0.54	6.20	51.1%	0.06
0	Panola	7.1	6.1%	3.6%	0.96	106.82	60.0%	0.00
0	Paris	6.1	6.2%	10.9%	0.91	2.45	74.0%	0.20
4	Ranger	0.1	(1.5%)	(6.0%)	0.18	0.19	31.5%	1.50
1	San Jacinto	3.2	10.4%	(0.6%)	0.32	1.65	25.2%	0.21
0	South Plains	2.2	4.4%	0.3%	0.29	1.17	65.6%	0.23
1	South Texas	6.0	2.8%	(7.2%)	0.99	166.70	71.4%	0.00
1	Southwest Texas	3.0	17.5%	4.6%	0.15	0.29	41.2%	0.96
0	Tarrant	6.8	3.3%	6.7%	0.76	73.69	95.5%	0.00
1	Temple	3.1	1.6%	(1.1%)	0.48	2.20	53.6%	0.18
0	Texarkana	4.1	4.8%	9.7%	0.55	1.41	63.6%	0.00
1	Texas Southmost	6.8	3.6%	(3.6%)	1.27	4.86	70.6%	0.07
0	Trinity Valley	4.8	6.6%	6.6%	0.31	2.87	78.4%	0.06
<u>^</u> 3	Tyler	0.6	2.6%	1.6%	0.04	0.06	42.1%	0.64
<u> </u>	Vernon	0.2	(3.2%)	(3.0%)	0.17	0.56	55.2%	0.41
<u>^</u> 2	Victoria	3.5	(2.1%)	(8.4%)	0.24	100.00	57.4%	0.00
1	Weatherford	6.1	2.7%	(1.5%)	0.96	4.54	75.7%	0.13
0	Western Texas	5.5	9.0%	15.1%	0.99	1.12	61.4%	0.44
0	Wharton	5.4	2.7%	2.5%	0.49	23.65	82.5%	0.01
0	Statewide	3.8	7.3%	3.5%	0.51	1.51	51.7%	0.21

Bold fonts indicate ratios that do not meet the state standard.

Zero to one financial stress indicators, which indicates no financial stress.

Two to three financial stress indicators, which indicates little to moderate financial stress.

Four to seven financial stress indicators, which indicates financial stress.

Composite Financial Index, Core Financial And Other Financial Ratios

<u>Primary Reserve Ratio</u> – measures financial strength and flexibility by comparing expendable net assets to total expenses. This measure answers the question, "How long can the institution survive without additional net position generated by operating revenue?" The 2019 statewide ratio for public community colleges is .51, which is an increase from .49 in 2018. A ratio of 0.14 or greater is the standard used by the THECB.

<u>Viability Ratio</u> – measures the financial health of the institution by comparing total expendable net assets to certain noncurrent liabilities. The 2019 statewide ratio for public community colleges is 1.51, which is an increase from 1.37 in 2018. A ratio of 0.42 or greater is the standard used by the THECB.

<u>Return on Net Position</u> – measures total economic return during the fiscal year. The 2019 statewide ratio for public community colleges is 7.3 percent, which is an increase from 6.3 percent in 2018. A positive return is the standard used by the THECB.

Operating Margin – indicates an operating surplus or deficit in the given fiscal year. The 2019 statewide margin for public community colleges is 3.5 percent, which is a decrease from 4.6 percent in 2018. A positive margin is the standard used by the THECB.

<u>Composite Financial Index</u> – CFI numbers generally range from 0.0 to 10.0, although it is possible to have a number higher than 10.0. It is also possible to have a CFI below zero. The 2019 combined CFI for public community colleges is 3.8, which is an increase from 3.7 in 2018. An index number of 2.0 or greater is the standard used by the THECB.

<u>Equity Ratio</u> – An equity ratio is a comparison of net assets to total assets and is used when institutions have no outstanding indebtedness. The 2019 statewide ratio for public community colleges is 51.7 percent, which is an increase from 50.2 percent in 2018. A ratio of 20 percent or greater is the standard used by the THECB.

<u>Leverage Ratio</u> - The leverage ratio measures the amount of debt in relation to net assets and provides an indication of the amount of debt service the institution must absorb into the future relative to existing resources. General obligation bonds are excluded for this calculation. The 2019 statewide ratio for the public community colleges is .21, which is a decrease from .24 in 2018. A ratio of less than 2.0 is the standard used by the THECB.

Collin County Community College District Enrollment Summary Actual Contact Hours

	Academic	Tech/ Occup	Total	Percent Change*
Fall, 2010	4,133,786	516,142	4,649,928	8.5%
Spring, 2011	3,804,747	568,525	4,373,272	2.6%
Summer, 2011	1,400,511	189,353	1,589,864	0.1%
Total Fiscal Year	9,339,044	1,274,020	10,613,064	4.7%
Fall, 2011	4,157,774	513,882	4,671,656	0.5%
Spring, 2012	3,817,664	570,456	4,388,120	0.3%
Summer, 2012	1,381,184	206,384	1,587,568	-0.1%
Total Fiscal Year	9,356,622	1,290,722	10,647,344	0.3%
Fall, 2012	4,231,783	523,029	4,754,812	1.8%
Spring, 2013	3,905,138	583,526	4,488,664	2.3%
Summer, 2013	1,399,482	209,118	1,608,600	1.3%
Total Fiscal Year	9,536,403	1,315,673	10,852,076	1.9%
Fall, 2013	4,279,910	528,978	4,808,888	1.1%
Spring, 2014	3,901,811	583,029	4,484,840	-0.1%
Summer, 2014	1,327,919	198,425	1,526,344	-5.1%
Total Fiscal Year	9,509,640	1,310,432	10,820,072	-0.3%
Fall, 2014	4,359,216	538,780	4,897,996	1.9%
Spring, 2015	3,847,053	574,847	4,421,900	-1.4%
Summer, 2015	1,251,478	187,002	1,438,480	-5.8%
Total Fiscal Year	9,457,747	1,300,629	10,758,376	-0.6%
Fall, 2015	4,290,508	530,288	4,820,796	-1.6%
Spring, 2016	3,883,019	580,221	4,463,240	0.9%
Summer, 2016	1,311,243	195,933	1,507,176	4.8%
Total Fiscal Year	9,484,770	1,306,442	10,791,212	0.3%
Fall, 2016	4,469,737	552,439	5,022,176	4.2%
Spring, 2017	4,059,907	606,653	4,666,560	4.6%
Summer, 2017	1,377,656	205,857	1,583,513	5.1%
Total Fiscal Year	9,907,300	1,364,949	11,272,249	4.5%
Fall, 2017	4,708,876	581,996	5,290,872	5.4%
Spring, 2018	4,273,724	638,603	4,912,327	5.3%
Summer, 2018	1,454,487	217,337	1,671,824	5.6%
Total Fiscal Year	10,437,087	1,437,936	11,875,023	5.3%
Fall, 2018	4,978,610	615,334	5,593,944	5.7%
Spring, 2019	4,533,473	677,416	5,210,889	6.1%
Summer, 2019	1,464,988	218,906	1,683,894	0.7%
Total Fiscal Year	10,977,071	1,511,656	12,488,727	5.2%
Fall, 2019	5,125,859	633,533	5,759,392	3.0%
Spring, 2020	4,620,111	690,361	5,310,472	1.9%
Summer, 2020**	1,538,237	229,851	1,768,088	5.0%
Total Fiscal Year	11,284,207	1,553,745	12,837,952	2.8%

^{*} Percent change over same period of previous year ** Estimate based on a 5% projected growth for Summer 2020

Collin County Community College District Enrollment Summary Actual Credit Hours

		Tech/		Percent	
	Academic	Occup	Total	Change*	FTE**
Fall, 2010	207,805	25,946	233,751	8.1%	15,583
Spring, 2011	190,605	28,481	219,086	2.5%	14,606
Summer, 2011	70,873	9,582	80,455	0.9%	5,364
Total Fiscal Year	469,283	64,009	533,292	4.6%	17,776
F 11 2011	200.022	25.045	225.060	0.00/	15.725
Fall, 2011	209,923	25,945	235,868	0.9% 0.2%	15,725
Spring, 2012 Summer, 2012	190,994 69,460	28,539 10,379	219,533 79,839	-0.8%	14,636 5,323
Total Fiscal Year	470,377	64,863	535,240	0.4%	<u>17,841</u>
Fall, 2012	212,681	26,286	238,967	1.3%	15,931
Spring, 2013	195,457	29,206	224,663	2.3%	14,978
Summer, 2013	70,515	10,537	81,052	1.5%	5,403
Total Fiscal Year	478,653	66,029	544,682	1.8%	18,156
Fall, 2013	214,993	26,572	241,565	1.1%	16,104
Spring, 2014	194,502	29,063	223,565	-0.5%	14,904
Summer, 2014	66,543	9,943	76,486	-5.6%	5,099
Total Fiscal Year	476,038	65,578	541,616	-0.6%	18,054
Fall, 2014	217,981	26,942	244,923	1.4%	16,328
Spring, 2015	190,846	28,517	219,363	-1.9%	14,624
Summer, 2015	62,333	9,314	71,647	-6.3%	4,776
Total Fiscal Year	471,160	64,773	535,933	-1.0%	17,864
F 11 2015	214 224	26.400	240.012	1.70/	16.054
Fall, 2015	214,324	26,489	240,813	-1.7%	16,054
Spring, 2016	192,192	28,718	220,910	0.7%	14,727
Summer, 2016	65,253	9,751	75,004	4.7%	5,000
Total Fiscal Year	471,769	64,958	536,727	0.1%	<u>17,891</u>
Fall 2016	224,100	27,698	251,798	4.6%	16,787
Spring, 2017	201,886	30,167	232,053	5.0%	15,470
Summer, 2017	67,569	10,096_	77,665	3.5%	5,178_
Total Fiscal Year	493,555	67,961	561,516	4.6%	18,717
Fall 2017	237,318	29,332	266,650	5.9%	17,777
Spring, 2018	213,198	31,857	245,055	5.6%	16,337
Summer, 2018	71,207	10,640	81,847	5.4%	5,456
Total Fiscal Year	521,723	71,829	593,552	5.7%	19,785
Fall 2018	250,770	30,994	281,764	5.7%	18,784
Spring, 2019	226,965	33,914	260,879	6.5%	17,392
Summer, 2019	71,497	10,684	82,181	0.4%	5,479
Total Fiscal Year	549,232	75,592	624,824	5.3%	20,827
Total I iscal I cal	577,232	13,392	024,024	<u> </u>	
Fall 2019	259,471	32,069	291,540	3.5%	19,436
Spring, 2020	231,955	34,660	266,615	2.2%	17,774
Summer, 2020***	75,072	11,218	86,290	5.0%	5,753
Total Fiscal Year	566,498	77,947	644,445	3.1%	21,482

^{*} Percent change over same period of previous year

** Annual FTE = Total credit hours/30, Semester FTE = Total credit hours/15

*** Estimate based on a 5% projected growth for Summer 2020

Collin County Community College District Enrollment Summary Credit Headcount Statistics

Fiscal Year	Actual Headcount	Fiscal Year	Actual Headcount				
Fall 2010	27,069	Fall 2015	28,187				
Spring 2011	25,909	Spring 2016	26,266				
Summer 2011	20,177	Summer 2016	14,027				
Total FY 2011	73,155	Total FY 2016	68,480				
Fall 2011	27,593	Fall 2016	29,703				
Spring 2012	25,622	Spring 2017	27,669				
Summer 2012	16,894	Summer 2017	14,372				
Total FY 2012	70,109	Total FY 2017	71,744				
Fall 2012	27,424	Fall 2017	31,619				
Spring 2013	26,124	Spring 2018	28,807				
Summer 2013	20,100	Summer 2018	14,677				
Total FY 2013	73,648	Total FY 2018	75,103				
Fall 2013	27,972	Fall 2018	33,677				
Spring 2014	25,848	Spring 2019	31,333				
Summer 2014	20,698	Summer 2019	14,701				
Total FY 2014	74,518	Total FY 2019	79,711				
E-11 201 4	27.001	E-11 2010	25 144				
Fall 2014	27,991	Fall 2019	35,144				
Spring 2015	25,571	Spring 2020	32,567				
Summer 2015**	13,684	Summer 2020*	15,436				
Total FY 2015	67,246	Total FY 2020	83,147				

^{*} Estimate based on a 5% projected growth for Summer 2020

^{**} Collin College implemented a single summer semester in 2015. This results in not being able to make a direct comparison to the Summer 2014 semester since the college was still using multiple semesters.

Collin County Community College District Tuition and Fees Last Ten Academic Years

Resident Fees per Semester Credit Hour (SCH)	or Year	Out-of-District		0.0%	4.2%	9.1%	%0.9	6.4%	%0.0	4.0%	10.3%	0.0%				or Year	Out-of-District	0.0%	3.1%	8.7%	4.2%	3.6%	%0.0	2.2%	14.4%	0.0%	
	Increase from Prior Year	In-District Out-o		%0.0	8.0%	8.7%	9.5%	7.7%	%0.0	2.6%	11.7%	%0.0				Increase from Prior Year	In-District Out-0	0.0%	3.1%	8.7%	4.2%	3.6%	%0.0	2.2%	14.4%	%0.0	
	SCH	ictrict	l I	\$1,202	1,202	1,154	1058	866	938	938	902	818	818			SCH	Out-of-District I	\$2,006	2,006	1,946	1,790	1,718	1,658	1,658	1,622	1,418	1,418
	Cost for 12 SCH	In-District Ou		\$650	650	602	554	206	470	470	458	410	410			Cost for 12 SCH	In-District Ou	\$2,006	2,006	1,946	1,790	1,718	1,658	1,658	1,622	1,418	1,418
	Student Activity	- Керк		\$2	2	2	2	1					1	Iour (SCH)		Student Activity	Fees	\$2	2	2	2	-1		-	_		1
	Building Use	Fees		80	0	0	0	0	9	9	9	9	9	Non-Resident Fees per Semester Credit Hour (SCH)		Building Use	Fees	80	0	0	0	0	9	9	9	9	9
	_	Out-of-District		86\$	86	94	98	82	71	71	89	61	61	Fee		u	International	\$165	165	160	147	142	131	131	128	111	111
	Tuition	In-District On		\$52	52	48	44	41	32	32	31	27	27			Tuition	Out of State In	\$165	165	160	147	142	131	131	128	1111	111
	Records Fee	(ner student)	- (all and take)	\$2	2	2	2	2	2	2	2	2	2		Records	Fee	(per student)	\$2	2	2	2	2	2	2	2	2	2
	Student ID Fee	(ner student)	(ber search)	80	0	0	0	0	0	0	0	0	0		Student ID	Fee	(per student)	80	0	0	0	0	0	0	0	0	0
	Academic Year	(Fall)		2020	2019	2018	2017	2016	2015	2014	2013	2012	2011		Academic	Year	(Fall)	2020	2019	2018	2017	2016	2015	2014	2013	2012	2011

Note: Includes basic enrollment tuition and fees but excludes course based fees such as laboratory fees, testing fees and certification fees.

This page intentionally left blank.



Courtyard Center

4800 Preston Park Boulevard Plano, Texas 75093

Frisco Campus

9700 Wade Boulevard Frisco, Texas 75035



2200 West University Drive McKinney, Texas 75071

Plano Campus

2800 East Spring Creek Parkway Plano, Texas 75074

Public Safety Training Center

3600 Redbud Boulevard McKinney, Texas 75069

Rockwall Center

Dr. Gene Burton College & Career Academy 2301 South John King Boulevard Rockwall, TX 75032

Technical Campus

2550 Bending Branch Way Allen, TX 75013

Wylie Campus

391 Country Club Road Wylie, TX 75098