

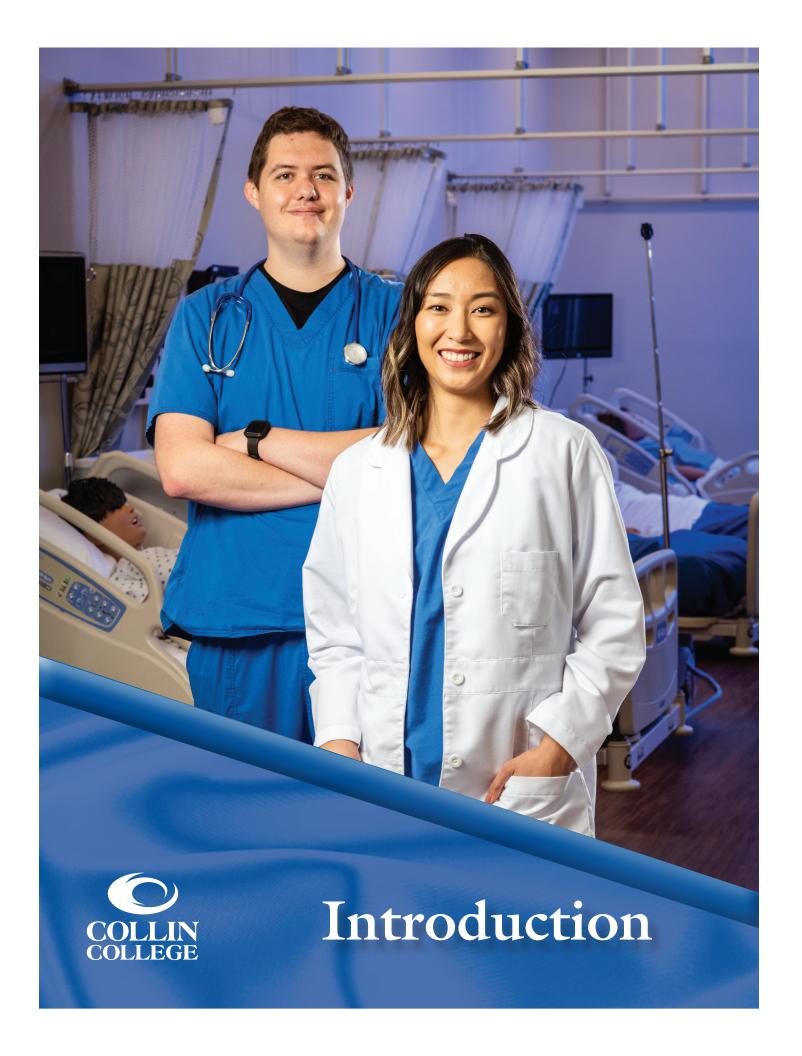
# Collin County Community College District Annual Budget For the Fiscal Year Ending August 31, 2023

# Table of Contents

# Introduction

	Page
Letter of Introduction	1
Board of Trustees	
Elected Officials and Principal Administrative Officers	
Overview of District	
Budget Development and Analysis	11
Budget Summary	
Summary of Revenues and Expenses	2.1
Unrestricted Funds	
Stabilization and Startup Fund	
Auxiliary Fund	
Building Fund	
Debt Service Fund - General Obligation Bonds	
2020 Limited Tax Bond Series Fund	
	/
<u>Revenue</u>	
Unrestricted Funds Revenue by Major Revenue Source FY 2022-23	29
Unrestricted Funds Revenue by Major Revenue Source FY 2021-22	
Revenue Summary	
Local Taxes, State Appropriations and Tuition/Fees Revenue	
Tax Rates and Assessed Values	34
<u>Expenses</u>	
Unrestricted Funds Expense by Function	37
Expense Summary	
Debt Service Schedule	40
Expenses by Leadership Team	
Leadership Unit Expense Summary	41
Leadership Unit Expense Detail - District President	
Leadership Unit Expense Detail - Executive Vice President	
Leadership Unit Expense Detail - Chief Student Success Officer	
Leadership Unit Expense Detail - VP Student and Enrollment Services	
Leadership Unit Expense Detail - VP Institutional Research	
Leadership Unit Expense Detail - VP Academic Affairs	
Leadership Unit Expense Detail - Senior VP Campus Operations	
Leadership Unit Expense Detail - Provost, McKinney Campus	
Leadership Unit Expense Detail - Provost, Plano Campus	
Leadership Unit Expense Detail - Provost, Frisco and Celina Campuses	
Leadership Unit Expense Detail - Provost, Technical Campus and Courtyard Center	
Leadership Unit Expense Detail - Provost, Wylie and Farmersville Campuses	57
Leadership Unit Expense Detail - Senior VP External Relations & Governmental Affairs	58

Leadership Unit Expense Detail - VP Advancement	59
Leadership Unit Expense Detail - Chief Financial Officer	60
Leadership Unit Expense Detail - Chief of Staff	61
Leadership Unit Expense Detail - Chief Human Resources Officer	
Leadership Unit Expense Detail - Chief Information Officer	63
Leadership Unit Expense Detail - Chief of Police	64
Leadership Unit Expense Detail - General Counsel	65
Leadership Unit Expense Detail - Internal Auditing	66
Leadership Unit Expense Detail - VP Facilities and Construction	67
Supplemental Information	
Summary of Recurring and Non-Recurring Supplemental Expenses	69
Composite Financial Index, Core Financial and Other Financial Ratios	
Enrollment Summary - Actual Contact Hours	76
Enrollment Summary - Actual Credit Hours	78
Enrollment Summary - Credit Headcount Statistics	80
Tuition and Fees - Last Ten Academic Years	





August 23, 2022

Honorable Chairman, Board of Trustees, and District President Collin County Community College District McKinney, TX

Dear Board Members and Residents of the Collin County Community College District:

We are pleased to present the fiscal year 2022-23 Annual Budget for Collin County Community College District. The proposed budget is a collaborative effort guided by the Leadership Team and the 2020-2025 Strategic and Master Plans. Every organization of the college has had input into this budget through the submission of budget requests that are then reviewed and recommended by the Leadership Team. The College budget process is designed to maximize the use of every available dollar for continued improvement in student success.

Revenue projections are conservative and, therefore, considered reasonably attainable. The proposed total unrestricted revenue for fiscal year 2022-23 of \$247,076,891 represents an increase from fiscal year 2021-22 budgeted revenue due mainly to an increase in taxes for current operations and an increase in tuition. Tuition revenue increases for fiscal year 2022-23 are based on an expected enrollment increase of 5%. A tuition rate increase of \$5 per semester credit hour for in-district students, \$14 per semester credit hour for out-of-district students and \$17 per semester credit hour for other residency classifications for fiscal year 2022-23 was approved by the Board of Trustees.

The total property tax rate is \$0.08122 cents per \$100 valuation of taxable property located within the County. This total rate is allocated at \$0.07500 cents for maintenance and operation of the College and \$0.00622 cents for principal and interest on outstanding general obligation bonds.

This budget reflects the contributions of the Leadership Team and the College staff. It is responsive to students and taxpayers who expect affordable and accessible community college education through quality services enhanced by excellent financial stewardship.

The preparation of this report could not have been accomplished without the services of the entire Administrative Services staff. We would like to express our appreciation for their efforts toward advancing the quality and effectiveness of the College budget. Credit should also be given to the Board of Trustees and District President for their support in maintaining the highest standards of professionalism with regard to the financial operations of Collin College.

Respectfully submitted,

Administrative Services Division



#### **BOARD OF TRUSTEES**



Andrew Hardin Chair



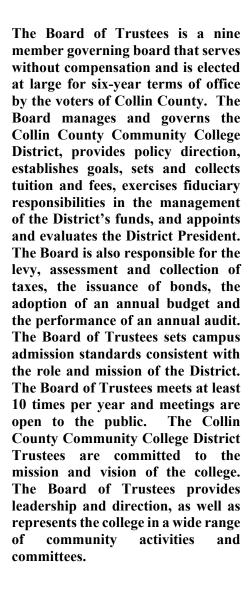
Jim Orr Secretary



Stacy Anne Arias



Dr. Stacey Donald





Greg Gomel



Jay Saad Vice Chair



Dr. Raj Menon *Treasurer* 



Dr. J. Robert Collins



Fred Moses



# Elected Officials

<b>Board of Trustees</b>	<u>City</u>	<b>Term Expires</b>
Andrew (Andy) Hardin Chairman, Place 9	Frisco, Texas	May, 2027
Jay Saad Vice Chairman, Place 2	Plano, Texas	May, 2023
Jim Orr Secretary, Place 7	Lucas, Texas	May, 2027
Raj Menon, Ph.D. Treasurer, Place 5	Plano, Texas	May, 2025
Stacy Anne Arias Place 6	Melissa, Texas	May, 2025
J. Robert (Bob) Collins, Ph.D. Place 8	Farmersville, Texas	May, 2027
Stacey Donald, Ph.D. Place 3	Plano, Texas	May, 2023
Greg Gomel Place 4	Plano, Texas	May, 2025
Fred Moses Place 1	Plano, Texas	May, 2023

# Principal Administrative Officers

<u>Name</u>	<u>Position</u>
Neil Matkin, Ed.D.	District President
Bill King, Ph.D.	Executive Vice President (Interim)
Jay Corwin, Ph.D.	Chief Student Success Officer
Kim Davison	Chief of Staff
Melissa Irby, CPA	Chief Financial Officer
Abe Johnson, Ed.D.	Senior Vice President Campus Operations
Steve Matthews	Senior Vice President External Relations & Governmental Affairs
Floyd Nickerson	Chief Human Resources Officer
Monica Velazquez, J.D.	General Counsel
Allison Venuto, Ed.D.	Chief of Staff (Immersion)



#### **Overview of District**

#### **History and Governance**

The Collin County Community College District (the "District") was established as a public community college in an election held in Collin County, Texas, on April 6, 1985, in accordance with the laws of the State of Texas, to serve the educational needs of the community. The student body comes primarily from residents of Collin County and surrounding communities. The District is considered to be a special purpose entity, primarily government, according to the definition in Governmental Accounting Standards Board (GASB) Statement 14, *The Financial Reporting Entity*. While the District receives funding from local, state and federal sources and must comply with the spending, reporting and record keeping requirements of these entities, it is not a component unit of any other governmental entity.

The District is governed by an elected, nine-member Board of Trustees (the "Board") that holds regularly scheduled meetings on the fourth Tuesday of each month. At each election (the first Saturday in May in odd-numbered years) Trustees are elected at large to serve a six-year term. The Board has the final authority to determine and interpret the policies that govern the District and has complete and full control of the District's activities, limited only by the state legislature, the courts and the will of the people as expressed in the Board of Trustee elections. Official Board action is taken only in meetings that comply with the Open Meetings Act and are based on a majority vote of a quorum (five members) of the Board.

In general, the Board provides policy direction and sets goals for the District consistent with the District's role and mission. Besides general Board business, trustees are charged with numerous statutory regulations, including appointing the tax assessor/collector, ordering elections and issuing bonds. The Board is also responsible for appointing the President, setting the tax rate, reviewing and adopting a budget for the ensuing fiscal year and employing faculty and other District employees.

#### **District Profile**

Collin County is located in the Dallas metropolitan area of North Central Texas and consists of 886 square miles. Collin County continues to be one of the fastest growing areas in the region. The U.S. Census shows a growth rate of 37.2% from 2010 to 2020 in Collin County. The population according to the United States Census Bureau was 782,341 in 2010 and the estimated population as of 2020 is 1,072,069.

The economic base in the county consists of service industries, trade industries, manufacturing, computer technology, electronics, healthcare, finance, insurance, construction, oil and gas, research and agriculture. Major industries with headquarters or divisions located within the district include petroleum research, telecommunications, computer technology, electronics, retail, food industry, vehicle manufacturers and insurance corporations.

Residents of Collin County are typically well-educated, with an estimated 53.2% of the workforce possessing a bachelor's degree or higher according to the U.S. Census Bureau. The local economy has become more diverse as new businesses have migrated into the area. Given the desirability of the location, the wealth of well-trained individuals, the excellence of the school districts and the proximity to family entertainment, including shopping, fine arts, professional sports and entertainment parks, the District is optimistic that Collin County will continue to prosper.

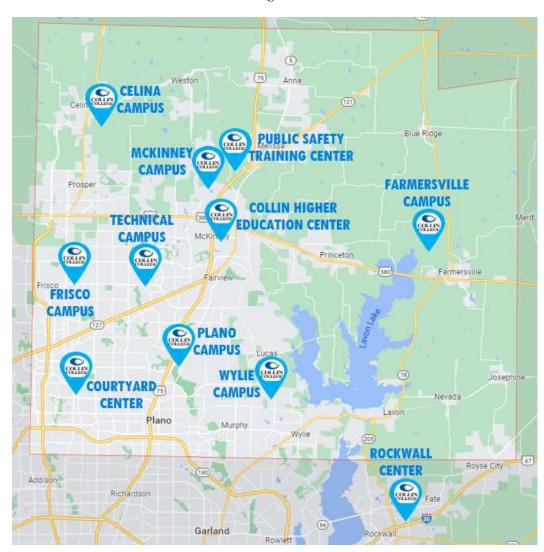
The official service area of Collin County Community College, as defined by the Texas Legislature is the following:

• all of Collin and Rockwall counties, and



• those portions of Denton County within the cities of Frisco and The Colony, and those portions of the county included within the Celina and Prosper school districts

### Collin College's Service Area



The District offers classes at eleven dedicated locations within Collin County and many high schools throughout Collin and Rockwall Counties as well as a virtual campus. General academic (core) and technical and occupational courses are offered at the Plano, Frisco, McKinney, Technical and Wylie Campuses and the Rockwall Center. The newly constructed Farmersville and Celina Campuses opened for classes in 2021. Some specific areas of study are only located at a single campus. Since offering its first classes at area high schools in 1985, Collin County Community College District has expanded to serve more than 56,000 credit and continuing education students per year.



# **Technical Campus**

2550 Bending Branch Way, Allen, TX 75013



The Technical Campus opened Fall 2020. This campus is designed with workforce education as its core function and serves traditional college and dual credit students in the areas of automotive, construction, HVAC, health care, manufacturing, welding and more.

# **Celina Campus**

2505 Kinship Parkway, Celina, TX 75009

The Celina Campus opened Fall 2021. This campus offers general academic (core) and workforce programs and supports approximately 2,500 students in northwestern Collin County.



# **Farmersville Campus**

501 S. Collin Parkway, Farmersville, TX 75442



The Farmersville Campus opened March 2021. This campus offers general academic (core) and workforce programs to accommodate approximately 1,250 students in eastern Collin County.

# Frisco Campus

9700 Wade Boulevard, Frisco, TX 75035

The Frisco Campus opened in 1995. This campus offers general academic (core) and workforce programs and houses the Institute of Hospitality and Culinary Education. It is also home to the Convergence Technology Center, one of only 36 National Science Foundation Centers. The campus is pioneering a "Green IT" program along with established programs in computer-aided drafting, computer networking and computer science. This location is also home to the new IT Center, which opened Fall 2021.





# McKinney Campus

2200 W. University Drive, McKinney, TX 75069



The McKinney Campus is Collin College's original campus and opened in 1985. Along with general academic (core) and workforce programs, Dental Hygiene, Emergency Medical Services Professions, Nursing, Respiratory Care, Health Information Technology, Surgical Technology and Polysomnography programs are offered at the McKinney Campus. Also housed in McKinney are a surgical technology room, dental clinic and hospital lab.

# Plano Campus

2800 E. Spring Creek Parkway, Plano, TX 75074

The Plano Campus opened in 1988. It offers general academic (core) and workforce programs. Workforce programs include Biotechnology, Interpreter Education, Music, Digital Video, Commercial Photography and Child Development. It also houses a Child Development Lab School, a 30,000 square foot Arts Gallery, the 356-seat John Anthony Theatre and the Brinker Tennis Stadium. Basketball and tennis, with competition as a member of the NJCAA Division I, are also offered here. It is also home to the College's student housing complex.



### **Wylie Campus**

391 Country Club Road, Wylie, TX 75098



The Wylie Campus began offering classes Fall 2020. This campus provides general academic (core) courses and houses specialized facilities for STEM (Science, Technology, Engineering, Math), business, hospitality, fine arts, education and health sciences. The Wylie Campus is home to the College's Urban Sustainable Agriculture and Veterinary Technology programs.

# **Public Safety Training Center**

3600 Redbud Boulevard, McKinney, Texas 75071

The Public Safety Training Center opened in the Fall of 2018. The Center serves as the home for the Fire Science and Law Enforcement academies at Collin College and will also provide expanded training and professional development opportunities for local fire departments and law enforcement agencies.





# **Courtyard Center**

4800 Preston Park Boulevard, Plano, TX 75093



The Courtyard Center opened in 1993. Courses offered here include career development, contract and corporate training and personal enrichment. The Continuing Education and Workforce Development programs offer foreign language training, a wide selection of workforce development classes and Seniors Active in Learning (SAIL). The Center for Workforce and Economic Development provides customized training to qualifying area businesses. The Corporate College at Collin addresses the training, development and talent retention needs of small, medium and large businesses throughout Collin County. The Collin Small Business Development Center offers no cost, customized business consulting and training to help entrepreneurs grow successful businesses. Through the collaboration of Collin College, the U.S. Small Business Administration and the State of Texas, the Collin SBDC promotes business success by providing management education.

#### **Rockwall Center**

2301 South John King Boulevard, Rockwall, Texas 75032

The District offers courses to the community in Rockwall at Rockwall ISD College & Career Academy. Community members may enroll in day or evening classes designed for transfer to universities.



# **Collin Higher Education Center**

3452 Spur 399, McKinney, TX 75069



The Collin Higher Education Center opened in 2010. This location houses the administrative departments of the District and classroom space for academic programs. The center also houses several area university partners offering bachelor's, master's and doctoral degrees.

## iCollin Virtual Campus

The iCollin Virtual Campus launched Fall 2021. It offers fully online and blended general education courses. Students can use the traditional campus student services but have the flexibility of engaging with Collin online. Students can apply for admission, register for classes, receive tutoring and take courses online.





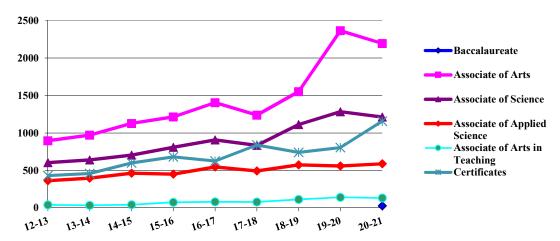
#### **Dual Credit:**

One of the main initiatives at the District is its dual credit program. High school students take college classes and receive credit both for their high school diploma and their college degree. 8,334 students were enrolled in dual credit classes throughout Collin County in the Fall of 2021. This is a decrease of 13.67% over the Fall 2020 period.

#### **Degrees/Academic Programs for Students:**

The College is accredited by the Commission on Colleges of the Southern Association of College and Schools (SACS) to award associate degrees and certificates. An associate degree is an award that normally requires at least two but less than four years of full-time equivalent college work. The District offers four Associate degrees: Associate of Arts, Associate of Arts in Teaching, Associate of Science, Associate of Applied Science and multiple certificates. The College was recently approved by SACS to offer four-year degrees and is now offering selected baccalaureate degrees including a Bachelor of Science in Nursing and a Bachelor of Applied Technology in Cybersecurity. The Board of Trustees approved a third bachelor's degree in Construction Management to be offered beginning Fall 2022.

#### Degrees/Certificates Awarded by Collin County Community College District



#### **Regional Accreditation:**

Collin County Community College District was successfully reaffirmed in June of 2015. In order to maintain its status as an institution accredited by the Southern Association of Colleges and Schools Commission on Colleges (SACSCOC), the regional accrediting body for higher education institutions in Texas, the District must submit the annual reports, reaffirmation follow-up reports and substantive change reports required between reaffirmation years. The next reaffirmation is in 2025.

#### **Quality Enhancement Plan**

The District's Quality Enhancement Plan (QEP) was approved by SACSCOC in June of 2015. The Collin College QEP focuses on Academic Planning. Budget in the amount of \$47,500 was established for fiscal year 2022-23 to support the phased-in implementation of the plan, including the recommendations made by SACSCOC.



#### **Mission Statement**

Collin County Community College District is a student and community centered institution committed to developing skills, strengthening character and challenging the intellect. The vision of "Delivering a brighter future for our students and communities" is a significant part of the District's Master Plan.



#### **Core Values**

Learning
Service and Involvement
Creativity and Innovation
Academic Excellence
Dignity and Respect
Integrity



#### **Budget Development and Analysis**

The budget is a key decision making tool for accomplishing the mission of the District. The Board of Trustees, college officials and college staff use it to make informed decisions regarding provision of services and expenses for capital assets. The process of developing and preparing the budget involves college employees from across the district, looking at long-term perspectives, organizational goals, outcomes, assessments and improvement strategies.

#### **Budget and Accounting Process**

Each community college district in Texas is required, by law, to prepare an annual operating budget of anticipated revenues and expenses for the fiscal year beginning September 1. The budget cannot be implemented until adopted by the Board of Trustees. A copy of the approved budget must be filed with the Texas Higher Education Coordinating Board, Legislative Budget Board, Legislative Reference Library and Governor's Office of Budget and Planning by December 1.

#### **Budget Development**

The budget development process begins in January and ends in August when the Board of Trustees approves the proposed budget. An initial base allocation is created for each District organization. Organizations within the District receive lists of full-time employees to review for accuracy and adjustments are made for vacant positions.

Budget allocations are prepared based on budgets from the prior years with reductions for non-recurring expenses and allotments for roll-over encumbrances. Full-time and part-time faculty salaries are also removed from organizational allocations and budgeted by Administrative Services. If necessary, due to financial constraints, allocations may be lowered. The allocations are distributed to leadership team members in March. Leadership team members meet with their direct reports to prepare their budget and supplemental requests. The District's 2020-2025 Strategic and Master Plans, Program Review recommendations and Continuous Improvement Planning cycles are considered when preparing organization budgets.

The budgets for each organization and all requests for supplemental items are due to the Budget Office in April. Supplemental items can include capital requests, additional personnel and other expenses needed that exceed the initial allocation. The initial budget and supplemental requests are compiled by the Budget Office and distributed to the Leadership Team for review prior to formal budget meetings held with Administrative Services.

During the formal budget meetings, each leadership team member is given an opportunity to explain their submitted budget requests, including supplemental requests. The Board of Trustees' Finance and Audit Committee further reviews the draft budget and recommends a proposed budget to the District Board for approval. Once approved by the Board of Trustees, the final budget is distributed to the organizational managers and various entities. Budget adjustments resulting in a net increase or decrease to the overall District budget are approved throughout the fiscal year at monthly board meetings.

Subsequent budget transfers are reviewed and approved by the responsible organizational managers and the Budget Office. Any budget variances during the year are investigated and corrected monthly by organizational managers and Business Administrative Services.



#### **Accounting Policies**

The accounting policies followed by the District in preparing the financial statements are in accordance with the Texas Higher Education Coordinating Board's Annual Financial Reporting Requirements for Texas Public Community and Junior Colleges. The District applies all applicable Governmental Accounting Standards Board (GASB) pronouncements and all applicable Financial Accounting Standard Board (FASB) statements and interpretations issued on or before November 30, 1989, unless they conflict or contradict GASB pronouncements. The District has elected not to apply FASB guidance issued subsequent to November 30, 1989, unless specifically adopted by GASB. The District is reported as a special-purpose government engaged in business-type activities. The District complies with the financial statement presentation required by the Texas Higher Education Coordinating Board (THECB).

#### Relationship between Budget and Financial Statement Presentation

While the budget presentation format is based on the financial statement presentation format, the following is a summary of major differences:

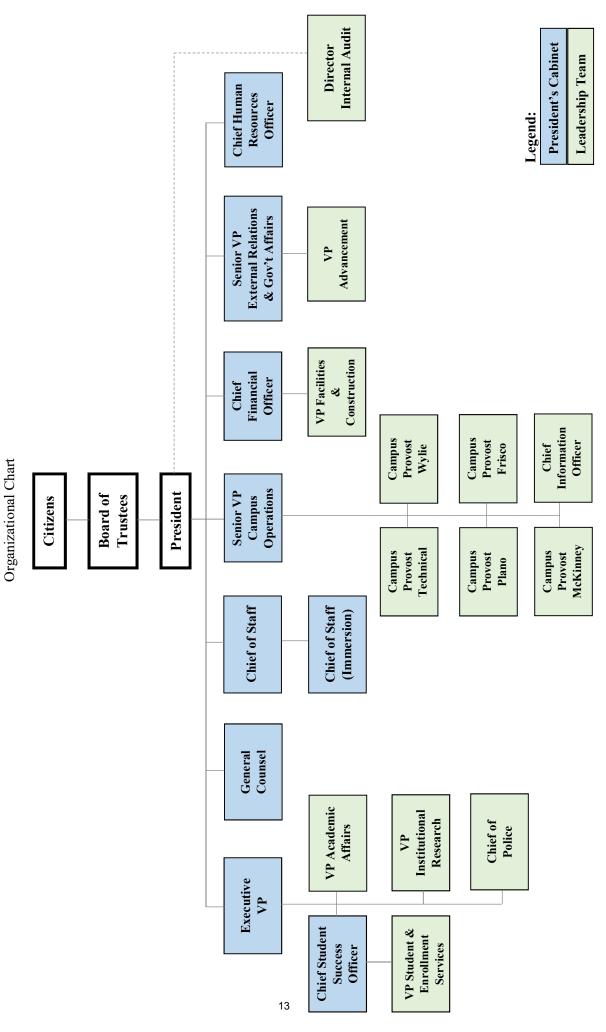
- In order to ensure compliance and control with various regulatory entities, the budget is maintained utilizing fund accounting principles. Governmental Accounting Standards Board (GASB) requires the audited financial reporting statements combine all funds into a single column for presentation purposes. The budget therefore does not include any adjustments required to consolidate the various funds.
- Effective with fiscal year ending 2014-15, GASB 68 requires the District to record a pension liability related to our proportionate share of the Texas Retirement System unfunded liability. The information to project pension expense is not available until after the end of the fiscal year, therefore no estimation has been made in this year's budget.
- Transfers, debt principal payments and capital expenditures are presented as expenses for budgetary purposes. These types of items are not recognized as expenses under generally accepted accounting principles (GAAP).

### **Organizational Structure**

Collin County Community College District is governed by the Board of Trustees elected district-wide. The District President reports to the Board of Trustees. The operation and management of the District is carried out by a senior management structure reporting to the President. Each member of the President's Cabinet listed below is an integral part of the District operations.

- District President
- > Executive Vice President
- Senior Vice President Campus Operations
- > Senior Vice President External Relations and Governmental Affairs
- Chief Financial Officer
- Chief Student Success Officer
- Chief of Staff
- ➤ Chief Human Resources Officer
- General Counsel

# Collin County Community College District





- The District President serves as Chief Executive Officer of the Collin County Community
  College District ensuring that the District's strategic direction and operations are consistent
  with its mission, purpose and core values and in compliance with state and federal laws,
  regulations and accreditation guidelines.
- The Executive Vice President is second-in-command and provides executive leadership and strategic direction throughout the District. Working closely with other senior administrators, the Executive Vice President leads an on-going, comprehensive effort districtwide to facilitate and manage programs and services consistent with the District's strategic plan goals, policies and budgetary guidelines.
- The Senior Vice President of Campus Operations provides leadership and direction for the
  operation of campuses and instructional sites throughout the District. The Senior Vice
  President of Campus Operations has responsibility for the Provosts of each campus.
- The Senior Vice President of External Relations and Governmental Affairs is responsible for cultivating and enhancing awareness of the College and the College's relationships within the community and at all levels of government.
- The Chief Student Success Officer develops, monitors and promotes student success and enrollment management strategies, as well as programs to increase retention, completion and academic success for all students throughout the District.
- The Chief Financial Officer provides broad direction and guidance for all areas of business and financial services, purchasing and auxiliary services within the District.
- The Chief of Staff serves as a strategic advisor and counsel to the District President, creating and maintaining cross-departmental relationships to enable leadership success.
- The Chief Human Resources Officer directs and evaluates the District's Human Resource Program ensuring compliance with federal and state legislation.
- The General Counsel provides expertise, proactive advice and counsel to the District President and Board of Trustees regarding critical strategic, legal and policy issues.

## **Revenue Sources**

The District receives its revenues from a variety of sources. Total unrestricted revenues for fiscal year 2022-23 are projected to increase by \$21,922,593 or a 9.74% overall increase from fiscal year 2021-22 budgeted revenues. Total restricted revenues are projected to increase by \$9,472,986 or a 71.50% overall increase from fiscal year 2021-22. Total transfers are projected to decrease by \$46,307,312 or 62.80%. Explanations for variances are detailed below.



#### **State Appropriations**

The budgeted revenue from state appropriations is the amount of funds authorized by the Texas Legislature. Institutions are primarily funded from the state based on student contact hours. A contact hour is a standard unit of measure that represents an hour of scheduled academic and technical instruction given to a student during a semester. For example: a 3 credit hour English class meets for 3 hours per week for 16 weeks. 3 credit hours X 16 weeks = 48 contact hours. Funding is divided between the three categories below and includes the following amounts:

•	Core Operations	\$ 680,406
•	Student Success	7,478,581
•	Contact Hour Funding	36,450,479
	Total	\$ 44,609,466

#### **Tuition and Fees**

Budgeted tuition and fees increased \$8,352,984 or 16.17%. This increase is due mainly to an expected 5% enrollment growth. A tuition rate increase of \$5 per semester credit hour for in-district students, \$14 per semester credit hour for out-of-district students and \$17 per semester credit hour for other residency classifications was approved by the Board of Trustees for fiscal year 2022-23 and is reflected in the fiscal year 2022-23 budget.

#### **Scholarship Allowances**

Scholarship allowances increased \$800,000 from \$12,000,000 in fiscal year 2021-22 to \$12,800,000 in fiscal year 2022-23.

## **Property Taxes**

Tax revenues increased by \$13,889,486 or 10.38%. Property Tax estimates are based on the certified assessed property values estimated by the Collin County Appraisal District. The District's Maintenance and Operations (M&O) rate is proposed at \$0.07500 per \$100 valuation. The total tax rate (including an assessment of \$0.00622 per \$100 valuation for debt service on general obligation bonds) is \$0.08122 per \$100 valuation. The maximum debt rates authorized are \$0.12 per \$100 valuation for debt service and \$0.08 per \$100 valuation for maintenance and operations.

The District is also subject to the procedural processes and limits as defined in the Texas Comptroller of Public Accounts' "Truth-in-Taxation" manual. These procedures require various public notices and hearings which are usually conducted in August.

Property values are estimated to increase in 2022 by 16.87%.

#### **Investment Income**

Total Investment income is projected to increase by \$31,000. This is due to the expected increase in the Current Unrestricted Fund.



#### **Miscellaneous Income**

Miscellaneous income is projected to increase by \$576,616 or 26.97%.

#### **Auxiliary**

Auxiliary Enterprises revenue decreased by \$127,493 or 3.00% due mainly to a \$100,000 decrease in Outsourced Bookstore and a \$112,500 decrease in Food Services/Vending, offset by an expected \$152,607 increase in Student Housing due to projected occupancy. The various increases and decreases can be found in the Auxiliary Fund Budget in the Budget Summary section of this document.

#### **State Allocation - Benefits**

The District receives an allocation from the state for medical benefits and 50% support for retirement benefits. Since the District is required to show the benefits as on-behalf benefits provided by the State in the Comprehensive Annual Financial Report (CAFR), these benefits are being incorporated into the budget process as revenues. The total allocation difference is an increase of \$872,616 due to an increase in the allocation amount and raises.

#### <u>Debt Service – General Obligation Bonds</u>

Debt Service increased by \$8,600,370 or 230.73% for fiscal year 2022-23. This is due to an increase in property tax revenue.

#### **Transfers**

Total transfers decreased \$46,307,312 or 62.80%. A detail of the transfer activity can be found in the Budget Summary section of this document.

#### **Expenses**

For fiscal year 2022-23, total unrestricted expenses are projected to decrease \$3,597,018 or 1.40%. Total restricted expenses are projected to decrease by \$55,603,634 or 50.33%. Total Transfers are decreasing by \$46,307,312 or 62.80%.

National Association of College and University Business Officers (NACUBO) created functional expense classifications in order to standardize reporting across colleges and universities.

Instruction	Expenses for all activities that are part of an institution's instruction program. It includes expenses for credit and noncredit courses, academic, vocational and technical instruction, remedial and tutorial instruction and regular, special and extension sessions.
-------------	--



Public Service	Expenses for activities established primarily to provide non-instructional services for the benefit of individuals and groups that are external to the institution. It includes programs such as Seniors Active in Learning (SAIL).
Academic Support	Expenses incurred to provide support services for the institution's primary programs of instruction, research and public service. It includes areas such as libraries, media and technology support and academic administration.
Student Services	Expenses incurred for offices of admissions and the registrar as well as activities that contribute to students' emotional and physical well-being and intellectual, cultural and social development outside the context of formal instruction. It includes expenses for student activities, cultural events, student newspapers, intramural athletics, student organizations, intercollegiate athletics, counseling and career guidance, financial aid, testing and assessment and student health services.
Institutional Support	Expenses for executive-level activities concerned with management and long-range planning for the entire institution, such as the Board, legal services, fiscal operations, administrative information technology, procurement, mail services and human resources.
Operation & Maintenance of Plant	Expenses for the administration, supervision, operation, maintenance, preservation and protection of the institution's physical plant. It includes custodial and utility services, repairs of buildings, furniture and equipment and care of grounds.
Auxiliary	An auxiliary enterprise exists to furnish goods or services to students, faculty, staff, other institutional departments, or to the general public and charges a fee directly related to, although not necessarily equal to, the cost of the goods or services. The distinguishing characteristic of an auxiliary enterprise is that it is managed to operate as a self-supporting activity. It includes areas such as student housing, catering, food services and facilities rental.



#### **Instruction**

For fiscal year 2022-23, Instruction expenses increased by \$4,261,928 or 4.33% from fiscal year 2021-22. The increase is due to raises and an increase to the part-time faculty reserve, offset by a reduction in full-time faculty.

#### **Public Service**

For fiscal year 2022-23, Public Service expenses decrease by \$6,398 or 5.53% due to a decrease in part-time faculty.

#### **Academic Support**

For fiscal year 2022-23, expenses in Academic Support are expected to decrease \$297,646 or 0.98%. This decrease is due mainly to a shift in allocation from Institutional Support to Academic Support in Information Technology, offset by raises and fiscal year 2021-22 recurring supplemental items.

### Student Services

For fiscal year 2022-23, expenses in Student Services decreased by \$958,504 or 4.03%. This was due mainly to a decrease in part-time staff.

#### **Institutional Support**

For fiscal year 2022-23, expenses in Institutional Support increased \$6,629,957 or 11.63%. The majority of this increase is due to the increase of \$3.9 million for Workday implementation, raises and a \$1.5 million shift in allocation from Institutional Support to Academic Support in Information Technology.

#### **Operation and Maintenance of Plant**

For fiscal year 2022-23, expenses for Operation and Maintenance of Plant increased by \$106,429 or 0.34% due to raises and new positions.

#### **Auxiliary Enterprise**

Auxiliary Enterprises expenses increased by \$424,112 or 8.19%. This increase is tied to the increase in operating expenses and salaries for Food Services/Vending and raises.

#### Supplemental Requests

Additional requests by organizations that were not included in each allocation are accounted for in the Supplemental Reserves. The total amount of the requests is \$5,822,548 with \$3,505,351 being recurring items or personnel and \$2,317,197 being non-recurring. A list of the positions and items may be found at the beginning of the supplemental information section of this document.



#### **Stabilization and Startup Fund**

Expenses for the Stabilization and Startup Fund decreased by \$10,000,000 or 100%. The fiscal year 2022-23 budget is zero versus fiscal year 2021-2022 which accounted for the purchase of land for a possible future campus.

#### **Building Fund**

Expenses for the Building Fund decreased by \$2,500,000 or 41.67%. The fiscal year 2022-23 budget is for replacement and upgrade costs related to renovations at the Plano campus.

#### **General Obligation Bonds**

The Series 2020 bond interest and principal payments will total \$22,042,950. The Series 2018 bond interest and principal payments will total \$17,445,956.

#### 2020 Limited Tax Bond Series

Expenses in the 2020 Limited Tax Bond Series Fund for fiscal year 2022-23 are estimated at \$5,000,000 and are mainly costs for the McKinney Campus Student Union Welcome Center.

#### **Depreciation**

Depreciation Expense for fiscal year 2022-23 is projected at \$22,346,467, an increase of \$1,837,067 from fiscal year 2021-22. The increase is due mainly to depreciation on new buildings and remodels.

This page intentionally left blank.



#### Collin County Community College District Summary of Revenues and Expenses Fiscal Year Ending August 31, 2023

		2022-23 Budget		2021-22 Budget		Increase/ Decrease	Percent Change
Revenues							
Unrestricted Funds State Appropriations - General Revenue	\$	44,609,466	\$	44,609,466	\$		0.00%
Tuition and Fees	Φ	60,013,303	Φ	51,660,319	Ψ	8,352,984	16.17%
Scholarship Allowances		(12,800,000)		(12,000,000)		(800,000)	6.67%
Taxes for Current Operations		147,647,283		133,757,797		13,889,486	10.38%
Investment Income - Unrestricted Fund		605,000		574,000		31,000	5.40%
Investment Income - Stabilization and Startup Fund		55,000		55,000		-	0.00%
Investment Income - Building Fund		115,000		115,000		-	0.00%
Miscellaneous		2,715,000		2,138,384 4,244,332		576,616	26.97%
Auxiliary Fund Total Unrestricted Funds	_	4,116,839 247,076,891		225,154,298	_	(127,493) 21,922,593	-3.00% 9.74%
Restricted Funds		10 202 820		0.521.214		972 (16	0.160/
State Allocation - On-behalf Benefits Debt Service - General Obligation Bonds		10,393,830 12,327,873		9,521,214 3,727,503		872,616 8,600,370	9.16% 230.73%
Total Restricted Funds		22,721,703		13,248,717	_	9,472,986	71.50%
Transfers Transfer in Unverticated to Building Fund				6 000 000		(6,000,000)	-100.00%
Transfer in - Unrestricted to Building Fund Transfer in - Unrestricted (SAFAC) to Auxiliary Fund		270,000		6,000,000 270,000		(6,000,000)	0.00%
Transfer in - Unrestricted to Debt Service Fund		27,161,033		34,318,345		(7,157,312)	-20.86%
Transfer in - Stabilization and Startup to Debt Service Fund		-		33,150,000		(33,150,000)	-100.00%
Total Transfers		27,431,033		73,738,345		(46,307,312)	-62.80%
Total Revenues	<u> </u>	297,229,627	-\$	312,141,360	-\$	(14 011 722)	-4.78%
Total Revenues		291,229,021	<u> </u>	312,141,300		(14,911,733)	-4./0/0
Expenses							
Unrestricted Funds							
Instruction	\$	102,582,415	\$	98,320,487	\$	4,261,928	4.33%
Public Service		109,393		115,791		(6,398)	-5.53%
Academic Support Student Services		29,990,644 22,818,230		30,288,290 23,776,734		(297,646) (958,504)	-0.98% -4.03%
Institutional Support		63,650,811		57,020,854		6,629,957	11.63%
Operation and Maintenance of Plant		31,414,651		31,308,222		106,429	0.34%
Scholarship Allowances		(12,800,000)		(12,000,000)		(800,000)	6.67%
Auxiliary Fund		5,599,987		5,175,875		424,112	8.19%
Reserve for Supplemental Requests - Unrestricted Fund		5,749,348		5,996,224		(246,876)	-4.12%
Reserve for Supplemental Requests - Auxiliary Fund		73,200		283,220		(210,020)	-74.15%
Stabilization and Startup Fund		-		10,000,000		(10,000,000)	-100.00%
Building Fund Total Unrestricted Funds	-	3,500,000 252,688,679		6,000,000 256,285,697		(2,500,000) (3,597,018)	-41.67% -1.40%
Total Uniestricted Funds		232,088,079		230,263,097		(3,397,018)	-1.40/0
Restricted Funds							
State Allocation - On-behalf Benefits		10,393,830		9,521,214		872,616	9.16%
Debt Service - General Obligation Bonds		39,488,906		37,974,156		1,514,750	3.99%
2020 Limited Tax Bond Series Total Restricted Funds		5,000,000 54,882,736		62,991,000 110,486,370		(57,991,000)	-92.06% -50.33%
Total Restricted Funds		34,882,730		110,460,570		(33,003,034)	-30.3370
Transfers						(6.005	40
Transfer out - Unrestricted to Building Fund		-		6,000,000		(6,000,000)	-100.00%
Transfer out - Unrestricted (SAFAC) to Auxiliary Fund		270,000		270,000		(7.157.212)	0.00%
Transfer out - Unrestricted to Debt Service Fund Transfer out - Stabilization and Startup to Debt Service Fund		27,161,033		34,318,345 33,150,000		(7,157,312) (33,150,000)	-20.86%
Total Transfers		27,431,033		73,738,345	_	(46,307,312)	-100.00% -62.80%
Subtotal Expenses		335,002,448		440,510,412		(105,507,964)	-23.95%
Other Adjustments							
Depreciation		22,346,467		20,509,400		1,837,067	8.96%
Bond Principal - General Obligation Bonds		(18,215,000)		(15,905,000)		(2,310,000)	14.52%
Capitalized Expenses - Operating		(6,303,698)		(12,004,375)		5,700,677	-47.49%
Capitalized Expenses - Supplemental Requests		(2,032,699)		(1,132,490)		(900,209)	79.49%
Capitalized Expenses - Building Fund Expenses Capitalized Expenses - 2020 Limited Tax Bond Series		(3,500,000)		(6,000,000)		2,500,000	-41.67%
Total Other Adjustments	_	(5,000,000) (12,704,930)	-	(62,991,000) (77,523,465)		57,991,000 <b>64,818,535</b>	-92.06% <b>-83.61%</b>
			_				
Grand Total Expenses		322,297,518		362,986,947	\$	(40,689,429)	-11.21%
Change in Net Position		(25,067,891)		(50,845,587)		25,777,696	-50.70%

#### Collin County Community College District Unrestricted Funds Fiscal Year Ending August 31, 2023

	2022-23 Budget	2021-22 Budget	Increase/ Decrease	Percent Change
Revenues and Other Fund Additions Current Unrestricted Fund				
State Appropriations - General Revenue	\$ 44,609,466	\$ 44,609,466	\$ -	0.00%
Tuition and Fees	58,636,341	50,314,263	8,322,078	16.54%
Scholarship Allowances	(12,800,000)	(12,000,000)	(800,000)	6.67%
Taxes for Current Operations Investment Income	147,647,283 605,000	133,757,797 574,000	13,889,486 31,000	10.38% 5.40%
Miscellaneous	2,715,000	2,138,384	576,616	26.97%
Total Current Unrestricted Fund	241,413,090	219,393,910	22,019,180	10.04%
Student Activity Fee Fund				
Tuition and Fees	1,376,962	1,346,056	30,906	2.30%
Total Student Activity Fee Fund	1,376,962	1,346,056	30,906	2.30%
Stabilization and Startup Fund				
Investment Income	55,000	55,000		0.00%
Total Stabilization and Startup Fund	55,000	55,000	-	0.00%
<b>Total Revenues and Other Fund Additions</b>	\$ 242,845,052	\$ 220,794,966	\$ 22,050,086	9.99%
Expenses and Transfers				
Current Unrestricted Fund				
Instruction	\$ 102,582,415	\$ 98,020,487	\$ 4,561,928	4.65%
Public Service	109,393	115,791	(6,398)	-5.53%
Academic Support	29,990,644	30,288,290	(297,646)	-0.98%
Student Services	21,007,732	22,224,251	(1,216,519)	-5.47%
Institutional Support	62,444,398	55,814,441	6,629,957	11.88%
Operation and Maintenance of Plant	31,414,651	31,308,222	106,429 (800,000)	0.34% 6.67%
Scholarship Allowances Reserve for Supplemental Requests - Unrestricted Fund	(12,800,000) 5,749,348	(12,000,000) 5,996,224	(246,876)	-4.12%
Transfer out - Unrestricted to Building Fund	5,749,546	6,000,000	(6,000,000)	-100.00%
Transfer out - Unrestricted to Debt Service Fund	27,161,033	34,318,345	(7,157,312)	-20.86%
Total Current Unrestricted Fund	267,659,614	272,086,051	(4,426,437)	-1.63%
Innovation Fund				
Institutional Support - Reserve for Innovation Fund	1,000,000	1,000,000		0.00%
Total Innovation Fund	1,000,000	1,000,000	-	0.00%
Student Activities Fee Fund				
Student Services	1,697,798	1,439,783	258,015	17.92%
Transfer out - Unrestricted (SAFAC) to Auxiliary Fund Total Student Activities Fee Fund	270,000	270,000	258,015	0.00%
I otal Student Activities Fee Fund	1,967,798	1,709,783	258,015	15.09%
Stabilization and Startup Fund				
Instruction	-	300,000	(300,000)	-100.00%
Future Land Purchase	-	10,000,000	(10,000,000)	-100.00%
Transfer out - Stabilization and Startup to Debt Service Fund  Total Stabilization and Startup Fund	-	33,150,000 43,450,000	(33,150,000) (43,450,000)	-100.00% -100.00%
Cost Share Fund				
Student Services	112,700	112,700	-	0.00%
Institutional Support	206,413	206,413	<del>_</del>	0.00%
Total Cost Share Fund	319,113	319,113	-	0.00%
Total Expenses and Transfers	\$ 270,946,525	\$ 318,564,947	\$ (47,618,422)	-14.95%
Change in Net Position	(28,101,473)	(97,769,981)	69,668,508	-71.26%

#### Collin County Community College District Stabilization and Startup Fund Fiscal Year Ending August 31, 2023

		022-23 Budget	2021-22 Budget	Increase/ Decrease	Percent Change
Revenues and Other Fund Additions					
Investment Income	_\$	55,000	\$ 55,000	\$ <u>-</u>	0.00%
<b>Total Revenues and Other Fund Additions</b>	\$	55,000	\$ 55,000	\$ 	0.00%
Expenses and Transfers Instruction Future Land Purchase Transfer out - Stabilization and Startup to Debt Service Fund Total Expenses and Transfers	\$ <u>\$</u>	- - - -	\$  300,000 10,000,000 33,150,000 <b>43,450,000</b>	\$  (300,000) (10,000,000) (33,150,000) (43,450,000)	-100.00% -100.00% -100.00% -100.00%
Change in Net Position		55,000	(43,395,000)	43,450,000	-100.13%

#### Collin County Community College District Auxiliary Fund Fiscal Year Ending August 31, 2023

	2022-23 Budget	2021-22 Budget	Increase / Decrease	Percent Change
Revenues				
Student Housing	\$ 1,579,439	\$ 1,426,832	\$ 152,607	10.70%
Outsourced Bookstore	800,000	900,000	(100,000)	-11.11%
Food Services/Vending	1,105,000	1,217,500	(112,500)	-9.24%
Catering Services	250,000	300,000	(50,000)	-16.67%
Facilities Rental	166,000	166,000	-	0.00%
Print Shop	80,000	105,000	(25,000)	-23.81%
Cell Tower	122,400	115,000	7,400	6.43%
Miscellaneous	10,000	10,000	-	0.00%
Athletics	4,000	4,000	-	0.00%
Total Revenues	4,116,839	4,244,332	(127,493)	-3.00%
Transfers				
Transfer in - Unrestricted (SAFAC) to Auxiliary Fund	270,000	270,000		0.00%
Total Transfers	270,000	270,000	-	0.00%
Total Revenues	\$ 4,386,839	\$ 4,514,332	\$ (127,493)	-2.82%
Expenses				
Auxiliary Services Administration	\$ 609,135	\$ 497,775	\$ 111,360	22.37%
Student Housing	1,280,814	1,407,907	(127,093)	-9.03%
Food Services/Vending	2,153,466	1,780,670	372,796	20.94%
Catering Services	314,280	236,564	77,716	32.85%
Facilities Rental	166,856	166,436	420	0.25%
Print Shop	76,777	90,777	(14,000)	-15.42%
Athletics	836,159	824,246	11,913	1.45%
Scholarships	132,500	132,500	-	0.00%
Refund Petition	30,000	39,000	(9,000)	-23.08%
Reserve for Supplemental Requests - Auxiliary Fund	73,200	283,220	(210,020)	-74.15%
Total Expenses	\$ 5,673,187	\$ 5,459,095	\$ 214,092	3.92%
Change in Net Position	(1,286,348)	(944,763)	(341,585)	26.55%

# Collin County Community College District Building Fund Fiscal Year Ending August 31, 2023

	2022-23 Budget	2021-22 Budget	Increase/ Decrease		Percent Change
Revenues and Other Fund Additions					
Investment Income	\$ 115,000	\$ 115,000	\$	-	0.00%
Transfer in - Unrestricted to Building Fund	-	6,000,000		(6,000,000)	-100.00%
Total Revenues and Other Fund Additions	\$ 115,000	\$ 6,115,000	\$	(6,000,000)	-98.12%
			-		
Expenses					
Plano Campus Renovations					
Construction Costs	\$ -	\$ 6,000,000	\$	(6,000,000)	-100.00%
Generator and ATS Replacement	1,900,000	-		1,900,000	100.00%
Theater Remodel	1,300,000	-		1,300,000	100.00%
Electrical System Upgrade	300,000	-		300,000	100.00%
<b>Total Plano Campus Renovations</b>	3,500,000	6,000,000		(2,500,000)	-41.67%
Total Expenses	\$ 3,500,000	\$ 6,000,000	\$	(2,500,000)	-41.67%
Change in Net Position	(3,385,000)	115,000		(3,500,000)	-3043.48%

#### Collin County Community College District Debt Service Fund General Obligation Bonds Fiscal Year Ending August 31, 2023

	2022-23 Budget	2021-22 Budget	Increase/ Decrease	Percent Change
Revenues and Other Fund Additions				
Debt Service Taxes	\$ 12,142,87	3 \$ 3,567,503	\$ 8,575,370	240.37%
Debt Service Taxes - Prior Year	20,000	0 15,000	5,000	33.33%
Penalty and Interest - Current Year	10,000	0 10,000	-	0.00%
Penalty and Interest - Prior Year	5,000	5,000	-	0.00%
Investment Income	150,000	0 130,000	20,000	15.38%
Transfer In - Unrestricted to Debt Service Fund	27,161,033	34,318,345	(7,157,312)	-20.86%
Transfer In - Stabilization and Startup to Debt Service Fund		- 33,150,000	(33,150,000)	-100.00%
Total Revenues and Other Fund Additions	\$ 39,488,90	5 71,195,848	\$ (31,706,942)	-44.53%
Expenses				
Bond Principal - Series 2018	\$ 8,955,000	0 \$ 8,530,000	\$ 425,000	4.98%
Bond Interest - Series 2018	8,490,950	6 8,917,456	(426,500)	-4.78%
Bond Principal - Series 2020	9,260,000	7,375,000	1,885,000	25.56%
Bond Interest - Series 2020	12,782,950	0 13,151,700	(368,750)	-2.80%
Total Expenses	\$ 39,488,90	\$ 37,974,156	\$ 1,514,750	3.99%
Change in Net Position		- 33,221,692	(33,221,692)	-100.00%

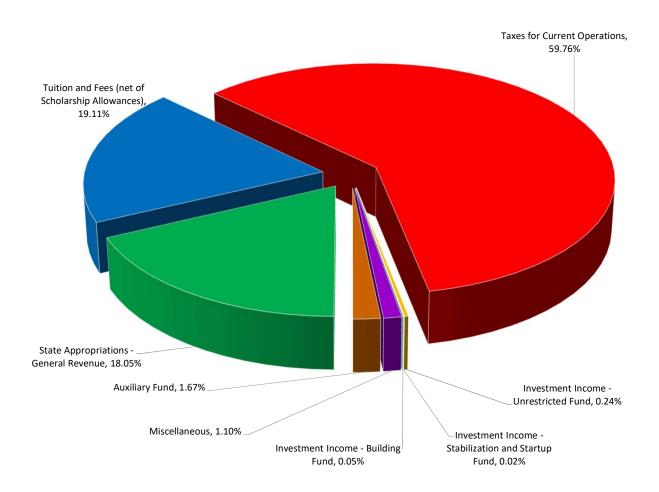
#### Collin County Community College District 2020 Limited Tax Bond Series Fund Fiscal Year Ending August 31, 2023

	2022-23 Budget	2021-22 Budget		Increase/ Decrease	Percent Change
Expenses					
Celina Campus					
Construction Costs	\$ -	\$	7,000,000	\$ (7,000,000)	-100.00%
Total Celina Campus	-		7,000,000	(7,000,000)	-100.00%
Farmersville Campus					
Construction Costs			2,300,000	(2,300,000)	-100.00%
Total Farmersville Campus	-		2,300,000	(2,300,000)	-100.00%
IT Center of Excellence					
Construction Costs	-		10,900,000	(10,900,000)	-100.00%
Total IT Center of Excellence	-		10,900,000	(10,900,000)	-100.00%
PSTC Parking Lot					
Construction Costs	-		675,000	(675,000)	-100.00%
Total PSTC Parking Lot	-		675,000	(675,000)	-100.00%
Frisco-Remodel					
Construction Costs			13,500,000	(13,500,000)	-100.00%
Total-Frisco Remodel	-		13,500,000	(13,500,000)	-100.00%
McKinney-Student Union-Welcome Center					
Construction Costs	5,000,000		28,500,000	(23,500,000)	-82.46%
Total McKinney-Student Union-Welcome Center	5,000,000		28,500,000	(23,500,000)	-82.46%
Trane Project					
Construction Costs			116,000	(116,000)	-100.00%
Total Trane Project	-	·	116,000	(116,000)	-100.00%
Total Expenses	\$ 5,000,000	\$	62,991,000	\$ (57,991,000)	-92.06%
Change in Net Position	(5,000,000)		(62,991,000)	57,991,000	-92.06%

This page intentionally left blank.

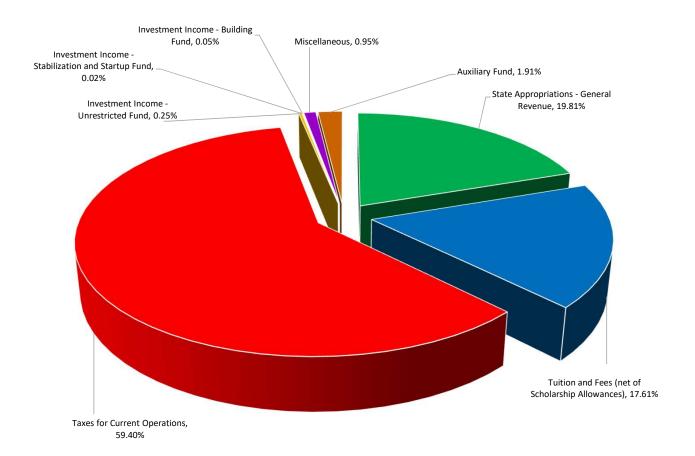


# Collin County Community College District Unrestricted Funds Revenue By Major Revenue Source Fiscal Year Ending August 31, 2023



	Fiscal Year	Percent of	
	2022-23	Budget	
Grand The Control of	Φ 44.600.466	10.050/	
State Appropriations - General Revenue	\$ 44,609,466	18.05%	
Tuition and Fees (net of Scholarship Allowances)	47,213,303	19.11%	
Taxes for Current Operations	147,647,283	59.76%	
Investment Income - Unrestricted Fund	605,000	0.24%	
Investment Income - Stabilization and Startup Fund	55,000	0.02%	
Investment Income - Building Fund	115,000	0.05%	
Miscellaneous	2,715,000	1.10%	
Auxiliary Fund	4,116,839	1.67%	
Total Unrestricted Funds Revenue	\$ 247,076,891	100.00%	

# Collin County Community College District Unrestricted Funds Revenue By Major Revenue Source Fiscal Year Ending August 31, 2022



	Fiscal Year		Percent of
	2021-22		Budget
a	•	11.500.155	10.010/
State Appropriations - General Revenue	\$	44,609,466	19.81%
Tuition and Fees (net of Scholarship Allowances)		39,660,319	17.61%
Taxes for Current Operations		133,757,797	59.40%
Investment Income - Unrestricted Fund		574,000	0.25%
Investment Income - Stabilization and Startup Fund		55,000	0.02%
Investment Income - Building Fund		115,000	0.05%
Miscellaneous		2,138,384	0.95%
Auxiliary Fund		4,244,332	1.91%
Total Unrestricted Funds Revenue	\$	225,154,298	100.00%

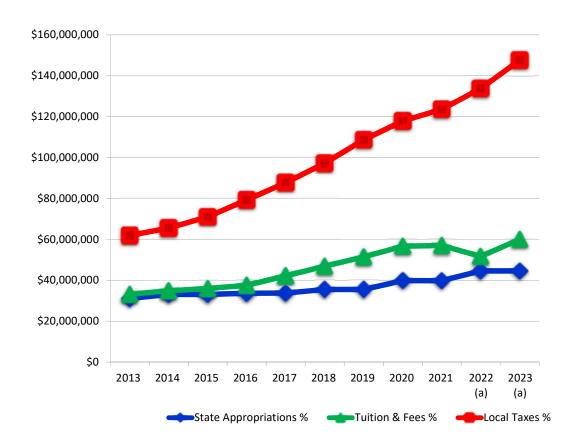
## Collin County Community College District Revenue Summary Fiscal Year Ending August 31, 2023

State Appropriations - General Revenue	Unrestricted Funds			
Credit Tuition and Fee	State Appropriations - General Revenue	\$ 44,609,466	5	
Credit Tuition and Fee   124,843,050   124			\$ 44,609,466	
Tuition-Paring	Credit Tuition and Foos			\$ 44,609,466
Tuition Spring		26 377 775	5	
Tuilon-Summer				
Student Activity Fees				
Construction				
Constitution	· ·			
Less Nativers	Gross Tuition		_	
Less Nativers				
Continuing Education Tuition and Fees	Less TPEG Transfers	(2,414,089	9)	
Net Credit Tuition	Less Waivers	(4,697,506	5)	
Continuing Education Tuition and Fees   Tuition   3,766,025   (226,000)   (226,000)   (226,000)   (26,000)		(12,800,000	<u>))</u>	
Tuition	Net Credit Tuition		(19,911,595)	
Tuition				
Less TPEG Transfers         (226,000)           Less Waivers         (26,000)           Total Continuing Education Tuition         3,514,025           Subtotal Tuition and Fees (net of Scholarship Allowances)         47,213,303           Taxes for Current Operations           Current Year Levy         146,417,283           Delinquent Taxes         740,000           Penalties & Interest         490,000           Total Taxes for Current Operations           Investment Income         147,647,283           Unrestricted Fund         605,000           Stabilization and Startup Fund         55,000           Building Fund         775,000           Total Investment Income         775,000           Miscellaneous         775,000           Administrative Cost Allowance         95,000           Indirect Cost Recovery         1,200,000           Other Miscellaneous         2,715,000           Total Miscellaneous         1,579,439           Outsourced Bookstores         800,000           Food Services/Vending         1,105,000           Catering Services         250,000           Facilities Rental         166,000           Print Shop         2,000           Cell Tower		2 766 026		
Less Waivers				
Total Continuing Education Tuition Subtotal Tuition and Fees (net of Scholarship Allowances)   3,514,025   47,213,303     Taxes for Current Operations				
Name   Parish   Par		(20,000		
Taxes for Current Operations           Current Year Levy         146,417.283           Delinquent Taxes         740,000           Penalties & Interest         490,000           Total Taxes for Current Operations         147,647,283           Investment Income         147,647,283           Unrestricted Fund         605,000           Stabilization and Startup Fund         55,000           Building Fund         115,000           Total Investment Income         775,000           Miscellaneous         775,000           Administrative Cost Allowance         95,000           Indirect Cost Recovery         1,200,000           Other Miscellaneous         2,715,000           Total Miscellaneous         2,715,000           Auxiliary Fund         1,579,439           Suucourced Bookstores         800,000           Food Services/Vending         1,105,000           Catering Services         250,000           Facilities Rental         166,000           Print Shop         80,000           Cell Tower         122,400           Miscellaneous         4,000           Athletics         4,000			3,314,023	47 213 303
Current Year Levy         146,417,283           Delinquent Taxes         740,000           Penalties & Interest         490,000           Total Taxes for Current Operations         147,647,283           Investment Income         147,647,283           Unrestricted Fund         605,000           Stabilization and Startup Fund         55,000           Building Fund         115,000           Total Investment Income         775,000           Miscellaneous         95,000           Administrative Cost Allowance         95,000           Indirect Cost Recovery         1,200,000           Other Miscellaneous         2,715,000           Total Miscellaneous         2,715,000           Auxiliary Fund         1,579,439           Outsourced Bookstores         800,000           Food Services/Vending         1,105,000           Catering Services         250,000           Facilities Rental         166,000           Print Shop         80,000           Cell Tower         122,400           Miscellaneous         10,000           Athleties         4,000	Subtour Funds and Fees (net of Schoursmp Finds wances)			.,,215,505
Delinquent Taxes         740,000 Penalties & Interest         490,000           Total Taxes for Current Operations         147,647,283           Investment Income         147,647,283           Unrestricted Fund         605,000 Stabilization and Startup Fund         55,000 Penaltic Penalti	Taxes for Current Operations			
Penaltics & Interest         490,000           Total Taxes for Current Operations         147,647,283           Investment Income         147,647,283           Unrestricted Fund         605,000         55,000           Stabilization and Startup Fund         55,000         775,000           Building Fund         115,000         775,000           Total Investment Income         95,000         775,000           Miscellaneous         95,000         775,000           Administrative Cost Allowance         95,000         775,000           Indirect Cost Recovery         1,200,000         2,715,000           Other Miscellaneous         2,715,000         2,715,000           Auxiliary Fund         1,579,439         2,715,000           Student Housing         1,579,439         2,715,000           Outsourced Bookstores         800,000         2           Food Services/Vending         1,105,000         2           Catering Services         250,000         2           Facilities Rental         166,000         2           Print Shop         80,000         2           Food Services/Vending         110,000         2           Cell Tower         122,400         2           <	Current Year Levy	146,417,283	3	
Total Taxes for Current Operations         147,647,283           Investment Income         147,647,283           Unrestricted Fund         605,000         55,000           Stabilization and Startup Fund         55,000         775,000           Building Fund         115,000         775,000           Total Investment Income         95,000         775,000           Miscellaneous         95,000         96,000         96,000         96,000         96,000         96,000         96,000         96,000         96,000         96,000         96,000         96,000         9	Delinquent Taxes	740,000	)	
Threstment Income	Penalties & Interest	490,000	<u>)                                    </u>	
Unrestricted Fund	<b>Total Taxes for Current Operations</b>		147,647,283	
Unrestricted Fund	*			147,647,283
Stabilization and Startup Fund         55,000           Building Fund         115,000           Total Investment Income         775,000           Miscellaneous         775,000           Administrative Cost Allowance         95,000           Indirect Cost Recovery         1,200,000           Other Miscellaneous         2,715,000           Total Miscellaneous         2,715,000           Auxiliary Fund         3           Student Housing         1,579,439           Outsourced Bookstores         800,000           Food Services/Vending         1,105,000           Catering Services         250,000           Facilities Rental         166,000           Print Shop         80,000           Cell Tower         122,400           Miscellaneous         10,000           Athletics         4,000           Total Auxiliary Fund         4,116,839		(05.000	`	
Building Fund         115,000           Total Investment Income         775,000           Miscellaneous         775,000           Administrative Cost Allowance         95,000           Indirect Cost Recovery         1,200,000           Other Miscellaneous         2,715,000           Total Miscellaneous         2,715,000           Student Housing         1,579,439           Outsourced Bookstores         800,000           Food Services/Vending         1,105,000           Catering Services         250,000           Facilities Rental         166,000           Print Shop         80,000           Cell Tower         122,400           Miscellaneous         10,000           Athletics         4,000           Total Auxiliary Fund         4,116,839				
Total Investment Income         775,000           Miscellaneous         95,000           Indirect Cost Allowance         95,000           Indirect Cost Recovery         1,200,000           Other Miscellaneous         2,715,000           Total Miscellaneous         2,715,000           Auxiliary Fund         1,579,439           Student Housing         1,579,439           Outsourced Bookstores         800,000           Food Services/Vending         1,105,000           Catering Services         250,000           Facilities Rental         166,000           Print Shop         80,000           Cell Tower         122,400           Miscellaneous         10,000           Athletics         4,000           Total Auxiliary Fund         4,116,839	*			
Miscellaneous           Administrative Cost Allowance         95,000           Indirect Cost Recovery         1,200,000           Other Miscellaneous         2,715,000           Total Miscellaneous         2,715,000           Auxiliary Fund         3,579,439           Outsourced Bookstores         800,000           Food Services/Vending         1,105,000           Catering Services         250,000           Facilities Rental         166,000           Print Shop         80,000           Cell Tower         122,400           Miscellaneous         10,000           Athletics         4,000           Total Auxiliary Fund         4,116,839	•	115,000		
Miscellaneous         Indirect Cost Recovery       1,200,000         Other Miscellaneous       1,420,000         Total Miscellaneous       2,715,000         Auxiliary Fund         Student Housing       1,579,439         Outsourced Bookstores       800,000         Food Services/Vending       1,105,000         Catering Services       250,000         Facilities Rental       166,000         Print Shop       80,000         Cell Tower       122,400         Miscellaneous       10,000         Athletics       4,000         Total Auxiliary Fund       4,116,839	Total Investment Income			775,000
Indirect Cost Recovery       1,200,000         Other Miscellaneous       2,715,000         Total Miscellaneous         2,715,000         Auxiliary Fund         Student Housing       1,579,439         Outsourced Bookstores       800,000         Food Services/Vending       1,105,000         Catering Services       250,000         Facilities Rental       166,000         Print Shop       80,000         Cell Tower       122,400         Miscellaneous       10,000         Athletics       4,000         Total Auxiliary Fund       4,116,839	Miscellaneous			,
Other Miscellaneous         1,420,000           Total Miscellaneous         2,715,000           Auxiliary Fund         2,715,9439           Student Housing         1,579,439           Outsourced Bookstores         800,000           Food Services/Vending         1,105,000           Catering Services         250,000           Facilities Rental         166,000           Print Shop         80,000           Cell Tower         122,400           Miscellaneous         10,000           Athletics         4,000           Total Auxiliary Fund         4,116,839	Administrative Cost Allowance	95,000	)	
Total Miscellaneous         2,715,000           Auxiliary Fund         2,715,000           Student Housing         1,579,439           Outsourced Bookstores         800,000           Food Services/Vending         1,105,000           Catering Services         250,000           Facilities Rental         166,000           Print Shop         80,000           Cell Tower         122,400           Miscellaneous         10,000           Athletics         4,000           Total Auxiliary Fund         4,116,839	Indirect Cost Recovery	1,200,000	)	
2,715,000         Auxiliary Fund       1,579,439         Student Housing       1,579,439         Outsourced Bookstores       800,000         Food Services/Vending       1,105,000         Catering Services       250,000         Facilities Rental       166,000         Print Shop       80,000         Cell Tower       122,400         Miscellaneous       10,000         Athletics       4,000         Total Auxiliary Fund       4,116,839	Other Miscellaneous	1,420,000	)	
Auxiliary Fund         Student Housing       1,579,439         Outsourced Bookstores       800,000         Food Services/Vending       1,105,000         Catering Services       250,000         Facilities Rental       166,000         Print Shop       80,000         Cell Tower       122,400         Miscellaneous       10,000         Athletics       4,000         Total Auxiliary Fund       4,116,839	Total Miscellaneous		2,715,000	
Student Housing       1,579,439         Outsourced Bookstores       800,000         Food Services/Vending       1,105,000         Catering Services       250,000         Facilities Rental       166,000         Print Shop       80,000         Cell Tower       122,400         Miscellaneous       10,000         Athletics       4,000         Total Auxiliary Fund       4,116,839	A 79 P. I			2,715,000
Outsourced Bookstores       800,000         Food Services/Vending       1,105,000         Catering Services       250,000         Facilities Rental       166,000         Print Shop       80,000         Cell Tower       122,400         Miscellaneous       10,000         Athletics       4,000         Total Auxiliary Fund       4,116,839		1 550 420	`	
Food Services/Vending       1,105,000         Catering Services       250,000         Facilities Rental       166,000         Print Shop       80,000         Cell Tower       122,400         Miscellaneous       10,000         Athletics       4,000         Total Auxiliary Fund       4,116,839	Č .			
Catering Services       250,000         Facilities Rental       166,000         Print Shop       80,000         Cell Tower       122,400         Miscellaneous       10,000         Athletics       4,000         Total Auxiliary Fund       4,116,839				
Facilities Rental       166,000         Print Shop       80,000         Cell Tower       122,400         Miscellaneous       10,000         Athletics       4,000         Total Auxiliary Fund       4,116,839	· · · · · · · · · · · · · · · · · · ·			
Print Shop       80,000         Cell Tower       122,400         Miscellaneous       10,000         Athletics       4,000         Total Auxiliary Fund       4,116,839	· ·			
Cell Tower       122,400         Miscellaneous       10,000         Athletics       4,000         Total Auxiliary Fund       4,116,839				
Miscellaneous       10,000         Athletics       4,000         Total Auxiliary Fund       4,116,839	*			
Athletics 4,000 <b>Total Auxiliary Fund</b> 4,116,839				
4,116,839	Total Auxiliary Fund		4,116,839	
				4,116,839

## Collin County Community College District Revenue Summary Fiscal Year Ending August 31, 2023

State Allocation - On-behalf Benefits	10,393,830	10,393,830	
Debt Service - General Obligation Bonds			10,393,830
Debt Service - General Obligation Bonds  Debt Service Taxes	12 142 972		
	12,142,873		
Debt Service Taxes - Prior Year	20,000		
Penalty and Interest - Current Year	10,000		
Penalty and Interest - Prior Year	5,000		
Investment Income	150,000		
		12,327,873	
<b>Total Debt Service - General Obligation Bonds</b>			12,327,873
Transfers			
Transfer in - Unrestricted (SAFAC) to Auxiliary Fund	270,000		
Transfer in - Unrestricted to Debt Service Fund	27,161,033		
Total Transfers		27,431,033	
Total Hansters		27,431,033	27,431,033
Grand Total Revenue			\$ 297,229,627

## Collin County Community College District Local Taxes, State Appropriations and Tuition/Fees Revenue Analysis 2013-2023

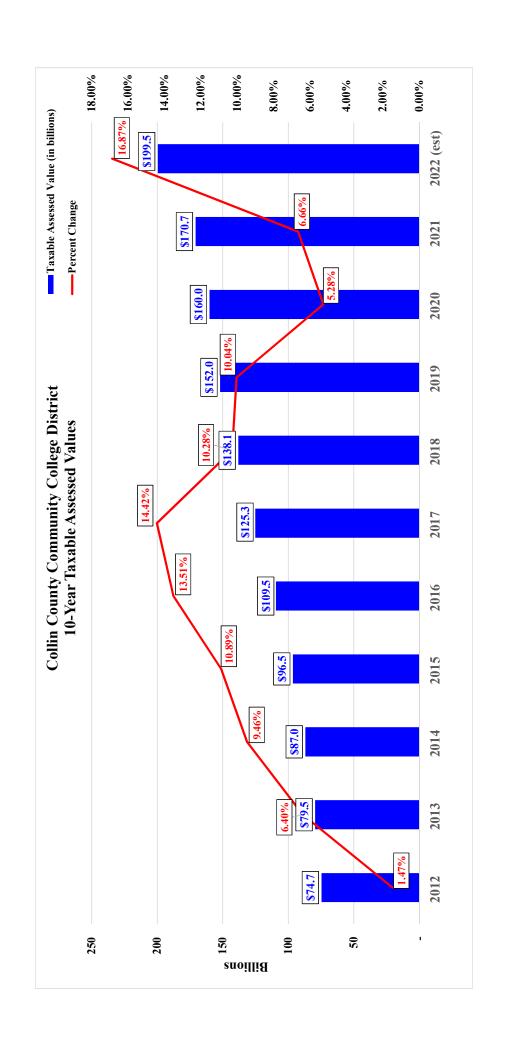


Fiscal	Fiscal Local State				Tuition/					
Year		Taxes	Percent	Ap	propriations	Percent		Fees	Percent	
2013	\$	61,935,484	49.1%	\$	31,087,895	24.6%	\$	33,221,237	26.3%	
2014		65,550,022	49.1%		33,136,075	24.8%		34,929,574	26.1%	
2015		71,060,496	50.7%		33,136,075	23.6%		36,033,867	25.7%	
2016		79,282,637	52.7%		33,685,576	22.4%		37,556,748	25.0%	
2017		87,683,889	53.6%		33,739,730	20.6%		42,217,413	25.8%	
2018		97,235,624	54.1%		35,512,154	19.8%		46,884,407	26.1%	
2019		108,659,471	55.5%		35,511,392	18.1%		51,510,605	26.3%	
2020		117,862,732	55.0%		39,845,411	18.6%		56,701,664	26.4%	
2021		123,611,940	56.1%		39,843,128	18.1%		57,047,344	25.9%	
2022 (a)		133,757,797	58.1%		44,609,466	19.4%		51,660,319	22.5%	
2023 (a)		147,647,283	58.5%		44,609,466	17.7%		60,013,303	23.8%	

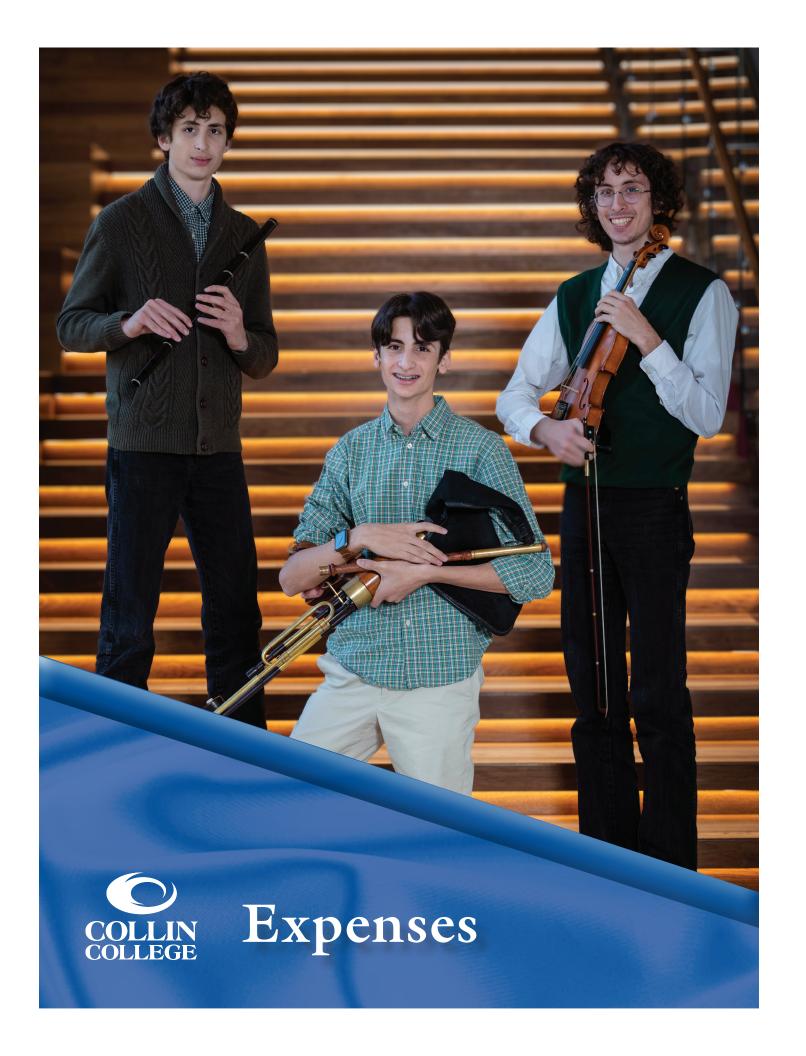
(a) Budgeted

### Collin County Community College District Tax Rates and Assessed Values 1992-2022

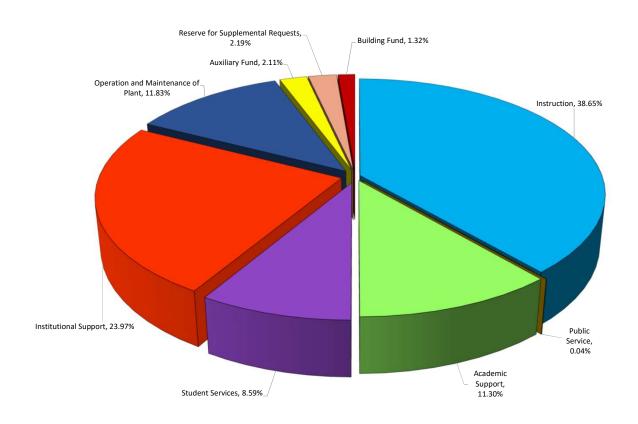
Tax	Maintenance/	Debt		Taxable	Percent
<b>Year</b>	Operations	Service	Total	Assessed Value	Change
1992	0.053075	0.045475	0.098550	15,780,825,893	0.74%
1993	0.060737	0.037813	0.098550	17,040,410,721	7.98%
1994	0.067433	0.031117	0.098550	19,073,164,850	11.93%
1995	0.071263	0.027287	0.098550	21,125,763,239	10.76%
1996	0.074383	0.024167	0.098550	23,604,560,147	11.73%
1997	0.078800	0.019750	0.098550	27,169,551,153	15.10%
1998	0.080000	0.016723	0.096723	31,331,924,855	15.32%
1999	0.080000	0.014049	0.094049	36,381,510,229	16.12%
2000	0.080000	0.012843	0.092843	41,929,246,552	15.25%
2001	0.080000	0.011946	0.091946	46,733,205,941	11.46%
2002	0.080000	0.011932	0.091932	49,186,131,414	5.25%
2003	0.080000	0.010646	0.090646	52,289,610,384	6.31%
2004	0.080000	0.009422	0.089422	56,262,029,392	7.60%
2005	0.080000	0.007683	0.087683	61,973,486,757	10.15%
2006	0.080000	0.006984	0.086984	68,715,640,383	10.88%
2007	0.080000	0.006493	0.086493	73,640,375,838	7.17%
2008	0.080000	0.006300	0.086300	74,543,801,881	1.23%
2009	0.080000	0.006300	0.086300	73,355,330,000	-1.59%
2010	0.080000	0.006300	0.086300	73,405,013,750	0.07%
2011	0.080000	0.006300	0.086300	73,591,792,695	0.25%
2012	0.080000	0.006299	0.086299	74,676,516,764	1.47%
2013	0.080000	0.003643	0.083643	79,457,495,979	6.40%
2014	0.078965	0.002995	0.081960	86,977,686,228	9.46%
2015	0.078965	0.002995	0.081960	96,453,193,058	10.89%
2016	0.078174	0.003048	0.081222	109,480,845,447	13.51%
2017	0.077118	0.002692	0.079810	125,262,578,238	14.42%
2018	0.078190	0.003032	0.081222	138,138,232,532	10.28%
2019	0.079100	0.002122	0.081222	152,009,993,287	10.04%
2020	0.079100	0.002122	0.081222	160,037,947,336	5.28%
2021	0.079100	0.002122	0.081222	170,703,180,855	6.66%
2022 (est)	0.075000	0.006220	0.081220	199,507,527,847	16.87%



This page intentionally left blank.



#### Collin County Community College District Unrestricted Funds Expense By Function Fiscal Year Ending August 31, 2023



	Fiscal Year	Percent of
	 2022-23	Budget
Instruction	\$ 102,582,415	38.65%
Public Service	109,393	0.04%
Academic Support	29,990,644	11.30%
Student Services	22,818,230	8.59%
Institutional Support	63,650,811	23.97%
Operation and Maintenance of Plant	31,414,651	11.83%
Auxiliary Fund	5,599,987	2.11%
Reserve for Supplemental Requests	5,822,548	2.19%
Building Fund	3,500,000	1.32%
Total per Chart	 265,488,679	100.00%
Scholarship Allowances	(12,800,000)	
Total Unrestricted Funds Expense	\$ 252,688,679	

# Collin County Community College District Expense Summary Fiscal Year Ending August 31, 2023


Instruction         \$ 98,801,302           Credit         \$ 98,801,302           Continuing Education         3,781,113           Total Instruction         \$ 102,582,415           Public Service         \$ 102,582,415           Salaries         86,187	2,582,415 109,393
Credit         \$ 98,801,302           Continuing Education         3,781,113           Total Instruction         \$ 102,582,415           Public Service         \$ 102	
Continuing Education         3,781,113           Total Instruction         \$ 102,582,415           Public Service         \$ 102	
Public Service \$ 102	
Public Service	
	109,393
	109,393
Departmental Operating 23,206	109,393
Total Public Service 109,393	109,393
Academic Support	
Credit	
Instructional Leadership 14,555,603	
Libraries/Makerspace 6,487,273	
Academic Support 8,000,953	
Honors Institute/Ctr Schol/Civic Engagement (CSCE) 121,278  Total Academic Support - Credit 29,165,107	
Total Academic Support - Credit 25,105,107	
Continuing Education	
Instructional Leadership 766,700	
Academic Support 58,837	
Total Academic Support - Continuing Education 825,537	
Total Academic Support	9,990,644
Student Services	
Admissions and Advising 16,499,283	
Student Financial Aid 3,302,389	
Student Activities 3,016,558	
Total Student Services 22,818,230	
	2,818,230
Institutional Support	
Information Technology/Telecommunications 18,233,710	
Business and Fiscal Management 12,108,873 Executive Offices 6,120,328	
Executive Offices 6,120,328 Campus Security 7,967,206	
Communications/Development 4,692,834	
General College 3,735,000	
Human Resources 3,471,560	
Other General Institutional 1,016,050	
Grants Management 1,749,274	
Institutional Research 1,388,885	
Tax Appraisal/Collecting/Legal/TIF 3,075,000	
Government of Institution 92,091	
Total Institutional Support 63,650,811	3,650,811
Operation and Maintenance of Plant	,,0,50,611
Plant Operations 29,265,707	
Grounds Maintenance 2,148,944	
Total Operation and Maintenance of Plant 31,414,651	
31	1,414,651
Scholarship Allowances (12	2,800,000)
Auxiliary Fund 5	5,599,987

# Collin County Community College District Expense Summary Fiscal Year Ending August 31, 2023

Reserve for Supplemental Requests Reserve for Supplemental Requests - Unrestricted Fund Reserve for Supplemental Requests - Auxiliary Fund Total Reserve for Supplemental Requests	5,749,348 73,200	5,822,548	5,822,548
Building Fund			3,500,000
Total Unrestricted Funds			252,688,679
Restricted Funds State Allocation - On-behalf Benefits Debt Service - General Obligation Bonds 2020 Limited Tax Bond Series Total Restricted Funds	10,393,830 39,488,906 5,000,000	54,882,736	54,882,736
Transfers Transfer out - Unrestricted (SAFAC) to Auxiliary Fund Transfer out - Unrestricted to Debt Service Fund Total Transfers Subtotal Expenses	270,000 27,161,033	27,431,033	27,431,033
Other Adjustments Depreciation Bond Principal - General Obligation Bonds Capitalized Expenses - Operating Capitalized Expenses - Supplemental Requests Capitalized Expenses - Building Fund Expenses Capitalized Expenses - 2020 Limited Tax Bond Series Total Other Adjustments	22,346,467 (18,215,000) (6,303,698) (2,032,699) (3,500,000) (5,000,000)	(12,704,930)	(12,704,930)
Grand Total Expenses			322,297,518

Debt Service Debt Service Schedule of Requirements General Obligation Bonds

Fiscal Year	2018 Series Principal	2018 Series Interest	2018 Series Total	2020 Series Principal	2020 Series Interest	2020 Series Total	Grand Total	
	T			Ţ				
2022-23	8,955,000	8,490,956	17,445,956	9,260,000	12,782,950	22,042,950	39,488,906	
2023-24	9,405,000	8,043,206	17,448,206	11,080,000	12,319,950	23,399,950	40,848,156	
2024-25	9,875,000	7,572,956	17,447,956	11,740,000	11,765,950	23,505,950	40,953,906	
2025-26	10,370,000	7,079,206	17,449,206	12,325,000	11,178,950	23,503,950	40,953,156	
2026-27	10,885,000	6,560,706	17,445,706	12,940,000	10,562,700	23,502,700	40,948,406	
2027-28	11,430,000	6,016,456	17,446,456	13,590,000	9,915,700	23,505,700	40,952,156	
2028-29	12,005,000	5,444,956	17,449,956	14,270,000	9,236,200	23,506,200	40,956,156	
2029-30	12,605,000	4,844,706	17,449,706	14,980,000	8,522,700	23,502,700	40,952,406	
2030-31	13,105,000	4,340,506	17,445,506	15,730,000	7,773,700	23,503,700	40,949,206	
2031-32	13,630,000	3,816,306	17,446,306	16,515,000	6,987,200	23,502,200	40,948,506	
2032-33	14,175,000	3,271,106	17,446,106	17,340,000	6,161,450	23,501,450	40,947,556	
2033-34	14,640,000	2,810,419	17,450,419	18,210,000	5,294,450	23,504,450	40,954,869	
2034-35	15,225,000	2,224,819	17,449,819	18,940,000	4,566,050	23,506,050	40,955,869	
2035-36	15,735,000	1,710,975	17,445,975	19,695,000	3,808,450	23,503,450	40,949,425	
2036-37	16,290,000	1,160,250	17,450,250	20,485,000	3,020,650	23,505,650	40,955,900	
2037-38	16,860,000	590,100	17,450,100	21,300,000	2,201,250	23,501,250	40,951,350	
2038-39	1	1	•	22,155,000	1,349,250	23,504,250	23,504,250	_
Totals	\$ 205,190,000	\$ 73,977,631	\$ 279,167,631	\$ 270,555,000	\$ 127,447,550	\$ 398,002,550	\$ 677,170,181	



#### Collin County Community College District Leadership Unit Expense Summary Fiscal Year Ending August 31, 2023

		Curr	ent Unrestricted	Fund		
Leadership Unit	Salaries	Benefits	Operating	Capital	Total	
District President	\$ 604,620	\$ 83,503	\$ 2,215,660	\$ -	\$ 2,903,783	
Executive Vice President	376,828	53,059	536,087	φ - -	965,974	
Chief Student Success Officer	1,999,411	277,127	108,481	-	2,385,019	
VP Student and Enrollment Services	15,205,737	2,105,789	3,978,915	-	21,290,441	
VP Institutional Research	883,467	125,982	379,436	-	1,388,885	
VP Academic Affairs	1,079,254	149,541	121,317	-	1,350,112	
Senior VP Campus Operations	40,221,874	1,807,567	762,674	-	42,792,115	
Provost, McKinney Campus	17,804,924	2,296,655	2,516,080	87,000	22,704,659	
Provost, Plano Campus	16,785,922	2,289,012	1,927,622	135,000	21,137,556	
Provost, Frisco and Celina Campuses	14,911,271	2,056,981	1,464,722	146,500	18,579,474	
Provost, Technical Campus and Courtyard Center	8,362,121	1,100,183	4,838,829	47,200	14,348,333	
Provost, Wylie and Farmersville Campuses	6,147,498	809,830	1,121,899	110,409	8,189,636	
Senior VP External Relations & Governmental Affairs VP Advancement	1,702,926	244,683	2,018,820	-	3,966,429	
Chief Financial Officer	519,953 6,484,638	74,863 2,233,019	131,589 10,201,216	-	726,405 18,918,873	
Chief of Staff	350,158	49,289	279,304	_	678,751	
Chief Human Resources Officer	2,354,625	594,492	522,443	_	3,471,560	
Chief Information Officer	8,567,152	1,150,673	9,355,397	5,770,589	24,843,811	
Chief of Police	6,181,245	874,373	667,215	-,.,0,007	7,722,833	
General Counsel	201,026	28,420	10,000	-	239,446	
Internal Auditing	150,778	21,063	22,050	-	193,891	
VP Facilities and Construction	7,269,193	1,583,198	22,915,767	-	31,768,158	
Total	\$ 158,164,621	\$ 20,009,302	\$ 66,095,523	\$ 6,296,698	\$ 250,566,144	
			Auxiliary Fund			
Leadership Unit	Salaries	Benefits	Operating	Capital	Total	
Chief Student Success Officer	\$ 344,009	\$ 54,949	\$ 174,900	\$ -	\$ 573,858	
VP Student and Enrollment Services	235,743	36,709	563,707		836,159	
Chief Financial Officer	1,128,812	230,232	2,116,970	7,000	3,483,014	
VP Facilities and Construction  Total	104,268	22,688	580,000	<u> </u>	706,956	
TOTAL	\$ 1,812,832	\$ 344,578	\$ 3,435,577	\$ 7,000	\$ 5,599,987	
	Reserve for Supplemental	Scholarship Allowances	Building Fund	Restricted Funds	Transfers & Adjustments	Grand Total
Leadership Unit	Total	Total	Total	Total	Total	
District President	\$ -	\$ -	\$ -	\$ -	\$ -	\$ 2,903,783
Executive Vice President	φ -	φ -	φ -	φ -	φ -	\$ 2,903,783 965,974
Chief Student Success Officer	171,783	_	_	_	_	3,130,660
VP Student and Enrollment Services	206,399	_	_	_	_	22,332,999
VP Institutional Research	24,000	_	-	-	_	1,412,885
VP Academic Affairs	-	-	-	-	-	1,350,112
Senior VP Campus Operations	75,416	-	-	-	-	42,867,531
Provost, McKinney Campus	562,628	-	-	-	-	23,267,287
Provost, Plano Campus	18,611	-	-	-	-	21,156,167
Provost, Frisco and Celina Campuses	270,653	-	-	-	-	18,850,127
Provost, Technical Campus and Courtyard Center	95,098	-	-	-	-	14,443,431
Provost, Wylie and Farmersville Campuses	113,243	-	-	-	-	8,302,879
Senior VP External Relations & Governmental Affairs	158,821	-	-	-	-	4,125,250
VP Advancement Chief Financial Officer	110 671	(12 800 000)	-	54 000 726	14.726.102	726,405
Chief of Staff	118,671	(12,800,000)	-	54,882,736	14,726,103	79,329,397
Chief Human Resources Officer	19,500	-	-	-	-	678,751 3,491,060
Chief Information Officer	3,282,725	-	-	-	-	28,126,536
Chief of Police	70,000	-	-	-	-	7,792,833
General Counsel	30,000	-	-	-	-	269,446
Internal Auditing	80,000	-	_	-	-	273,891
VP Facilities and Construction	525,000	-	3,500,000	-	-	36,500,114
Total	\$ 5,822,548	\$ (12,800,000)	\$ 3,500,000	\$ 54,882,736	\$ 14,726,103	\$ 322,297,518

#### Collin County Community College District Leadership Unit Expense Detail District President Fiscal Year Ending August 31, 2023

Organization	Campus	 Salaries	E	Benefits	Operating	Ca	pital	 Total
CC1220 District President	Districtwide	\$ 563,428	\$	77,604	\$ 2,170,660	\$	-	\$ 2,811,692
CC1089 Board of Trustees	Districtwide	 41,192		5,899	45,000			 92,091
Total Current Unrestricted Fund		\$ 604,620	\$	83,503	\$ 2,215,660	\$		\$ 2,903,783
Grand Total		\$ 604,620	\$	83,503	\$ 2,215,660	\$	-	\$ 2,903,783

#### Collin County Community College District Leadership Unit Expense Detail Executive Vice President Fiscal Year Ending August 31, 2023

Organization	Campus	Salaries	_ E	Benefits	perating	C	apital	Total
CC1252 Executive Vice President	Districtwide	\$ 376,828	\$	53,059	\$ 508,357	\$	-	\$ 938,244
CC1012 SACS Accreditation	Districtwide	-		-	27,730		-	27,730
Total Current Unrestricted Fund		\$ 376,828	\$	53,059	\$ 536,087	\$	_	\$ 965,974
Grand Total		\$ 376,828	\$	53,059	\$ 536,087	\$		\$ 965,974

#### Collin County Community College District Leadership Unit Expense Detail Chief Student Success Officer Fiscal Year Ending August 31, 2023

Organization CC1144 Chief Student Success Officer CC1221 Dual Credit - Districtwide Total Current Unrestricted Fund	Campus Districtwide Districtwide	Salaries \$ 204,249 1,795,162 \$ 1,999,411	Benefits \$ 28,892 248,235 \$ 277,127	Operating \$ 7,474 101,007 \$ 108,481	Capital     -	Total \$ 240,615 2,144,404 \$ 2,385,019
Auxiliary Fund  Organization  CC1511 Student Housing Operations  Total Auxiliary Fund	<u>Campus</u> Plano	Salaries \$ 344,009 \$ 344,009	Benefits \$ 54,949 \$ 54,949	Operating \$ 174,900 \$ 174,900	Capital	Total \$ 573,858 \$ 573,858
Organization CC1221 Dual Credit - Districtwide Total Reserve for Supplemental Requests	Campus Districtwide	Salaries \$ 111,783 \$ 111,783	Benefits \$ - \$ -	Operating \$ 60,000 \$ 60,000	Capital \$ - \$ -	Total \$ 171,783 \$ 171,783
Grand Total		\$ 2,455,203	\$ 332,076	\$ 343,381	<u>s</u> -	\$ 3,130,660

#### Collin County Community College District Leadership Unit Expense Detail VP Student and Enrollment Services Fiscal Year Ending August 31, 2023

CCIUI2 Admissions A Advising-Prisco   Frisco   \$38,600   \$0.547   \$1,741   \$0.966,000	Organization	Campus	Salaries	Benefits	Operating	Capital	Total
CTUD2   Admissions & Admissing - Plane   Plane   77,484   13,395   44,000   1,130,579		Frisco					
CCIOID   Admissions & Admission   Technical   Techni	CC1028 Admissions & Advising - McKinney	McKinney	565,084	70,553	10,403	-	646,040
CCI016  Assessine Dear Student & Eurol Sv Frisco   Frisco   106,116   14,898   3,200   126,814   126,014   14,898   3,200   126,814   126,014   14,898   3,200   126,814   126,014   1	CC1029 Admissions & Advising - Plano		973,484		44,000	-	
CC106   Associate Dean Student & Terroll Six - Prince   Prince   16,116   14,398   5,300   - 12,814   CC106   Associate Dean Student & Terroll Six - McKinney   94,092   13,210   1,500   - 103,200						-	
CC1006   Associate Dean Student & Extensil Sea - Nickinney   94,092   13,210   15,00   108,802   100,000   103,000						-	
CC1016  Associate Dam Student & Farmel Nov Plann of 19.00						-	
C1008   Associate Den Student & Francil Ses - Plano (2)   Plano (20)	•	•				-	
CC1099   Call Center - Districtivide   Districtivide   1938   121,200   360,594						-	
CC1010   Carres Services - Frisco   F						-	
Carlo   Career Services - Courgand   Courtyand   127,216   17,020   13,190   137,426   120,100   13,000   137,426   120,100   13,000   137,138   120,000   13,000	•					-	
CITION   Carres Favrices - Histon						-	
CIII   Career Services - Makimey   Page	· ·	-				-	
CCI111 Carcer Services - Plann CCI112 Carcer Services - Wylic CCI113 Carcer Services - Wylic CCI113 Carcer Services - Wylic CCI113 Carcer Services - Wylic CCI116 Carcer Services - Wylic CCI119 CT- Admissions and Records - Districtwide Districtwide CCI126 Canadismison and Records - Districtwide CCI126 Canadismison and Records - Districtwide CCI216 Canadismison and Records - Plano CCI216 Canadismison and Records - Districtwide CCI216 Canadismison and Records - Districtwide CCI216 Canadismison and Records - Plano CCI217 Canadismison Canadismison Actives - Wylic CCI216 Canadismison and Records - Plano CCI217 Canadismison Canadismison Canadismison - Plano CCI217 Canadismison Canadismison - Plano CCI218 Canadismison Canadismison - Pl							
CCI   11 Career Services - Verlein	· · · · · · · · · · · · · · · · · · ·	•				-	
CITI19   CI-Aminison and Records - Districtivide   Districtivide   Districtivide   S29,645   104,485   48,202   92,4226   102,6200   102,6100						_	
CI119   CUITAN COURTS   Districtivide   Districtivide   Districtivide   Say 9,454   10,750   213,850   20,222   20,220   20,220   20,200						_	
CC1120  Cames Districtivative   S89,045    104,485   48,292   98,2425    102,61031   102	· ·					_	
CC1200   Dean of Students - Districtwide   San						_	
CC1207   Deam of Studenta & Erzollmenn Services - Frisco   Frisco   233,111   29,279   46,053   30,940   24,24,76   CC1209   Deam of Studenta & Erzollmenn Services - Plano   Plano   165,716   23,073   30,500   219,289   CC1210   Associate Deam Studenta & Erzollmenn Services - Plano   Plano   165,716   23,073   30,500   219,289   CC1210   Deam of Studenta & Erzollmenn Services - Plano   Plano   165,716   23,073   30,500   219,289   CC1211   Deam of Studenta & Erzollmenn Services - Wylie   Wylie   178,662   25,644   17,596   22,313,00   CC1236   Intramural & Fitness - Plano   Plano   CC1236   CC1237	<u>e</u>					_	
C1210   Dean of Student & Enrollment Services - McKinney   157,796   21,830   3,0500   219,289   C1210   Associate Dean Student & Enroll Isvs - Technical   152,804   19,885   9,170   181,859   C1210   Associate Dean Student & Enroll Isvs - Technical   152,804   19,885   9,170   213,737,800   213,280   C1216   Enroll Financial Aid - Districtivide   Districtivide   2,163,902   281,290   292,617   2,737,400   C1213   Intramural & Fitness - Frisco   Frisco   126,001   10,925   26,072   16,2998   16,200   14,493   C1213   Intramural & Fitness - McKinney   McKinney   125,145   10,848   5,500   411,493   C1213   Intramural & Fitness - William   Plano   63,316   609   21,000   85,125   C1233   Intramural & Fitness - William   Plano   63,316   609   21,000   58,0125   C1243   Programs for New Students - Districtivide   0,515   0,000   0, 0,00		Frisco				-	
CC121 Dean Graudent & Enroll Svs - Technical         Technical         152,804         19,855         9,176         213,88           CC121 Dean Gradunt & Enrollment Services - Wylie         Districtivide         2,163,902         281,290         292,617         2,273,490           CC123 In Intramural & Fitness - Prisco         Finsoo         126,001         10,925         26,072         16,298           CC1330 Intramural & Fitness - McKinney         McKinney         125,145         10,848         5,500         41,493           CC1331 Intramural & Fitness - Wylie         Wylie         86,991         8,69         6,500         102,100           CC1433 Intramural & Fitness - Wylie         Wylie         80,901         8,69         6,500         102,100           CC1429 Programs for New Students - Districtivide         10,625,97         211,553         117,057         1934,567           CC1435 SAFAC - Student Engagement         Districtivide         -         -         5,000         30,000           CC1455 SAFAC - Bir I         Districtivide         -         -         5,708         5,708           CC1455 SAFAC - Bir I         Districtivide         -         -         5,708         5,708           CC145 SAFAC - Fine Arts         Districtivide         -         -		McKinney				-	
CC121   Dean of Student & Eurollment Services - Wylie   Wylie   178.662   25.044   17.596   2.213.02   2.213	CC1209 Dean of Student & Enrollment Services - Plano	Plano				-	219,289
CC121  Dean of Student & Enrollment Services - Wylie   Wylie   18,662   25,044   17,596   2,213,00   2,213,00   CC126   Financia   3d - Districtivide   Districtivide   21,613,502   281,290   22,617   2,273,400   CC1239   Intarmural & Fitness - Firsco   Firsco   126,001   10,925   26,072   162,988   CC139   Intarmural & Fitness - Plano   Plano   63,16   609   21,000   8,51,25   CC1239   Intarmural & Fitness - Plano   Plano   63,16   609   21,000   8,51,25   CC1313   Intarmural & Fitness - Plano   Plano   63,016   609   21,000   8,51,25   CC1313   Intarmural & Fitness - Wylie   Wylie   86,991   8,699   6,509   01,000   62,056   82,056   CC1412   Registration & Records   Districtivide   1,625,957   211,553   30,000   350,000   CC1455   SAFAC - Student Engagement   Districtivide   1,625,957   211,553   30,000   350,000   CC1455   SAFAC - Student Engagement   Districtivide   -			,			-	
CC1329   Intramural & Fitness - Frisco   Frisco   126,001   10,925   26,072   14,1498     CC1330   Intramural & Fitness - Plano   Plano   63,156   609   21,000   8,51,25     CC1331   Intramural & Fitness - Plano   Plano   63,516   609   21,000   8,51,25     CC1429   Programs for New Students - Districtivide   Districtivide   20,000   6,500   10,200     CC1429   Programs for New Students - Districtivide   Districtivide   1,625,957   211,553   117,057   1,954,567     CC1447   Registration & Records   Districtivide   1,625,957   211,553   117,057   1,954,567     CC1445   SAFAC - Student Engagement   Districtivide   0.5   30,000   30,000     CC1455   SAFAC - Befat   Districtivide   0.5   30,000   30,000     CC1455   SAFAC - Befat   Districtivide   0.5   30,000   30,000     CC1455   SAFAC - Befat   Districtivide   0.5   0.00,223   0.00,223     CC1455   SAFAC - Career Services   Districtivide   0.5   0.00,223   0.00,225     CC1465   SAFAC - Career Services   Districtivide   0.5   0.00,000   0.00,000     CC1465   SAFAC - Career Services   Districtivide   0.5   0.00,000   0.00,000     CC1465   SAFAC - Career Alpha Epsilon   Districtivide   0.5   0.00,000   0.00,000     CC1466   SAFAC - Garma Alpha Epsilon   Districtivide   0.5   0.00,000   0.00,000     CC1465   SAFAC - Health & Safey Fair   Districtivide   0.5   0.00,000   0.00,000     CC1466   SAFAC - Health & Safey Fair   Districtivide   0.5   0.00,000   0.00,000     CC1466   SAFAC - Health & Safey Fair   Districtivide   0.5   0.00,000   0.00,000     CC1466   SAFAC - Health & Safey Fair   Districtivide   0.5   0.00,000   0.00,000     CC1466   SAFAC - Health & Safey Fair   Districtivide   0.5   0.00,000   0.00,000     CC1466   SAFAC - Health & Safey Fair   Districtivide   0.5   0.00,000   0.00,000     CC1466   SAFAC - Health & Safey Fair   Districtivide   0.5   0.00,000   0.00,000     CC1466   SAFAC - Political Institution   Districtivide   0.5   0.00,000   0.00,000     CC1466   SAFAC - Political Institution   Districtivide   0.5   0.00,000   0.00,000     CC1466   S	CC1211 Dean of Student & Enrollment Services - Wylie	Wylie	178,662	25,044	17,596	-	221,302
CC1329   Intramural & Fitness - McKinney   McKinney   125.145   10.848   5.500   . 141.092   . 141.0	CC1261 Financial Aid - Districtwide	Districtwide	2,163,502	281,290	292,617	-	2,737,409
CC1331 Intramural & Fitness - Plano   Plano   6,3-16   609   21,000   - 81,125	CC1328 Intramural & Fitness - Frisco	Frisco	126,001	10,925	26,072	-	162,998
CC1432   Districtivide   Dis	CC1329 Intramural & Fitness - McKinney	McKinney	125,145	10,848	5,500	-	141,493
CC1429   Programs for New Students - Districtwide   Districtwide   1,625,957   21,555   317,057   3,954,567   CC1444   SAFAC - Student Engagement   Districtwide   -   -   30,000   30,000   30,000   C1455   SAFAC - Student Engagement   Districtwide   -   -   3,000   30,000   30,000   C1455   SAFAC - Bark American Awareness Committee   Districtwide   -   -   5,708   5,708   5,708   5,708   C1457   SAFAC - Bark American Awareness Committee   Districtwide   -   -   0,103,223   103,223   103,223   C1458   SAFAC - Dignity Initiative   Districtwide   -   -   0,000   -   0,000   C1459   SAFAC - Dignity Initiative   Districtwide   -   -   0,000   -   0,000   C1459   SAFAC - Dignity Initiative   Districtwide   -   -   0,000   -   0,000   C1459   SAFAC - Gamma Alpha Epsilon   Districtwide   -   -   0,000   -   0,000   C1469   SAFAC - Gamma Alpha Epsilon   Districtwide   -   -   0,000   -   0,000   C1460   SAFAC - Health & Safty Fair   Districtwide   -   -   0,000   -   0,000   C1460   SAFAC - Hispanic Heritage Month   Districtwide   -   -   0,000   -   0,000   C1460   SAFAC - Hispanic Heritage Month   Districtwide   -   -   0,000   -   0,000   C1460   SAFAC - Hispanic Heritage Month   Districtwide   -   -   0,000   -   0,000   C1460   SAFAC - Mils Favice Military Ball   Districtwide   -   -   0,000   -   0,000   C1460   SAFAC - Olifical Districtwide   -   0,000   -   0,000   C1460   SAFAC - Olifical Districtwide   -   0,000   -   0,000   C1470   SAFAC - Olifical Districtwide   -   0,000   -   0,000   C1470   SAFAC - Olifical Districtwide   -   0,000   -   0,000   C1470   SAFAC - Olifical Districtwide   -   0,000   -   0,000   C1470   SAFAC - Olifical Districtwide   -   0,000   -   0,000   C1470   SAFAC - Olifical Districtwide   -   0,000   -   0,000   C1470   SAFAC - Olifical Districtwide   -   0,000   -   0,000   C1470   SAFAC - Olifical District League Mock Trial   Districtwide   -   0,000   -   0,000   -   0,000   C1470   SAFAC - Springfest/Collin's Got Talent   Plano   0,000   -   0,000   -   0,000   -   0,000   C14	CC1330 Intramural & Fitness - Plano	Plano	63,516	609	21,000	-	85,125
Cc1442   Registration & Records   Districtivide	CC1331 Intramural & Fitness - Wylie	Wylie	86,991	8,609	6,500	-	102,100
CC1454   SAFAC - Student Engagement   Districtwide   -   -   30,000   - 30,000   CC1456   SAFAC - Black American Awareness Committee   Districtwide   -   -   30,000   - 30,000   CC1456   SAFAC - Berri	CC1429 Programs for New Students - Districtwide	Districtwide	20,000	-	62,056	-	82,056
CC1456   SAFAC - Back American Awareness Committee   Districtwide   -   5,708   5,708   5,708   CC1457   SAFAC - Carcer Services   Districtwide   -   0,700   11,000   0,700   11,000   0,70	CC1442 Registration & Records	Districtwide	1,625,957	211,553	117,057	-	
CC1456   SAFAC - Green Services   Districtwide   -   5,708   - 103,232   103,223   CC1458   SAFAC - Career Services   Districtwide   -   -   11,000   -   11,00			-	-		-	
CC1458         SAFAC - Career Services         Districtwide         -         103,223         -         103,223           CC1458         SAFAC - Dignity Initiative         Districtwide         -         -         60,000         -         60,000           CC1469         SAFAC - Grine Arts         Districtwide         -         -         52,697         -         326,000           CC1461         SAFAC - Govt Department - CPC         McKinney         -         -         52,000         -         525,000           CC1462         SAFAC - Health & Safety Fair         Districtwide         -         -         5,000         -         50,000           CC1463         SAFAC - Hispanie Heirtage Month         Districtwide         -         -         50,000         -         50,000           CC1464         SAFAC - Intramurals         Districtwide         -         -         22,053         -         22,053           CC1464         SAFAC - Park Hologous Heiritage Month         Districtwide         -         -         23,300         -         33,300           CC1465         SAFAC - Pole Doors Open Minds         Districtwide         -         -         23,479         -         22,479           CC1473         SAFAC - Pole Di			-	-		-	
CC1458         SAFAC - Dignity Initiative         Districtwide         -         11,000         -         11,000           CC1459         SAFAC - Fine Arts         Districtwide         -         -         60,000         -         60,000           CC1460         SAFAC - Garma Alpha Epsilon         Districtwide         -         -         52,697         -         25,697           CC1461         SAFAC - Health & Saffery Fair         Districtwide         -         -         25,000         -         52,600           CC1463         SAFAC - Hispanic Heritage Month         Districtwide         -         -         50,000         -         50,000           CC1464         SAFAC - All Services Military Ball         Districtwide         -         -         22,053         -         22,053           CC1469         SAFAC - All Services Military Ball         Districtwide         -         -         3,000         -         3,000           CC1470         SAFAC - Political pulstice League/Mock Trial         Districtwide         -         -         3,403         -         3,403           CC1473         SAFAC - Per Cholocaust Remembrance Day         Frisco         -         -         2,479         -         2,279           CC1473 <td></td> <td></td> <td>-</td> <td>-</td> <td></td> <td>-</td> <td></td>			-	-		-	
CC1498         SAFAC - Fine Arts         Districtwide         -         60,000         -         60,000           CC1460         SAFAC - Gamma Alpha Epsilon         Districtwide         -         -         52,697         -         52,697           CC1462         SAFAC - Gow't Department - CPC         McKinney         -         -         25,000         -         52,000           CC1462         SAFAC - Halpanic Berting         Districtwide         -         5,000         -         5,000           CC1463         SAFAC - Hispanic Berting         Districtwide         -         5,000         -         50,000           CC1464         SAFAC - Intramurals         Districtwide         -         -         20,000         -         50,000           CC1469         SAFAC - Pone Doors Open Minds         Districtwide         -         -         3,000         -         3,000           CC1473         SAFAC - Pone Doors Open Minds         Districtwide         -         -         2,479         -         2,279           CC1473         SAFAC - Pone Doors Open Minds         Districtwide         -         -         1,528         -         1,430           CC1471         SAFAC - STAC - SPRECIVCollins Oft Talent         Plan         <			-			-	
CC1460         SAFAC - Gamma Alpha Epsilon         Districtwide         -         52,697         -         52,697           CC1461         SAFAC - Gov't Department - CPC         McKinney         -         -         25,000         -         25,000           CC1462         SAFAC - Health & Safery Fair         Districtwide         -         -         5,000         -         5,000           CC1463         SAFAC - Hispanic Heritage Month         Districtwide         -         -         50,000         -         50,000           CC1464         SAFAC - Intramurals         Districtwide         -         -         50,000         -         50,000           CC1469         SAFAC - All Services Military Ball         Districtwide         -         -         34,030         -         33,00           CC1470         SAFAC - Political Justice League/Mock Trial         Districtwide         -         -         24,79         -         24,79           CC1471         SAFAC - Per CHolocaust Remembrance Day         Frisco         -         -         15,388         -         15,388           CC1472         SAFAC - Respiratory Care Club         Districtwide         -         -         1,7250         -         17,250           CC1473	- ·		-			-	
CC1461         SAFAC - Gov't Department - CPC         McKinney         -         -         25,000         -         25,000           CC1462         SAFAC - Halth & Safety Fair         Districtwide         -         -         5,000         -         5,000           CC1463         SAFAC - Hispanic Heritage Month         Districtwide         -         -         15,280         -         5,000           CC1464         SAFAC - Hispanic Heritage Month         Districtwide         -         -         50,000         -         50,000           CC1469         SAFAC - Open Doors Open Minds         Districtwide         -         -         3,300         -         3,300           CC1470         SAFAC - Open Doors Open Minds         Districtwide         -         -         3,403         -         2,479         -         2,479           CC1471         SAFAC - Political Justice League/Mock Trial         Districtwide         -         -         2,479         -         2,430           CC1471         SAFAC - Speckin the Ridge         Frisco         -         -         15,280         -         15,280           CC1473         SAFAC - Speckin the Ridge         Frisco         -         -         17,250         -         17,250			-			-	
CC1462         SAFAC - Health & Safety Fair         Districtwide         -         -         5,000         -         5,000           CC1463         SAFAC - Intramurals         Districtwide         -         -         50,000         -         50,000           CC1464         SAFAC - Intramurals         Districtwide         -         -         50,000         -         50,000           CC1469         SAFAC - Open Doors Open Minds         Districtwide         -         -         3,300         -         3,300           CC1471         SAFAC - Political Justice League/Mock Trial         Districtwide         -         -         34,030         -         34,030           CC1471         SAFAC - PRC Holocaust Remembrance Day         Frisco         -         -         15,388         -         15,249           CC1472         SAFAC - Respiratory Care Club         Districtwide         -         -         15,250         -         15,250           CC1473         SAFAC - Sockin the Ridge         Frisco         -         -         15,250         -         17,250           CC1475         SAFAC - Stear Senter for Working Class         Districtwide         -         -         7,900         -         7,900           CC1475	• •		-			-	
CC1463         SAFAC - Hispanie Heritage Month         Districtwide         -         -         15,280         -         50,000         -         50,000           CC1464         SAFAC - Intramurals         Districtwide         -         -         -         22,053         -         22,053           CC1469         SAFAC - Open Doors Open Minds         Districtwide         -         -         3,300         -         3,300           CC1470         SAFAC - Open Doors Open Minds         Districtwide         -         -         2,479         -         2,479           CC1471         SAFAC - Political Justice League/Mock Trial         Districtwide         -         -         2,479         -         2,479           CC1472         SAFAC - Respiratory Care Club         Districtwide         -         -         15,388         -         15,250           CC1473         SAFAC - Springfest/Collin's Got Talent         Plano         -         -         17,250         -         17,250           CC1475         SAFAC - Veterans Day Frisco         Frisco         -         -         7,900         -         7,900           CC1478         SAFAC - Veterans Day Frisco         Frisco         -         -         8,250         8,250		•	-			-	
CC1464 SAFAC - Intramurals         Districtwide Districtwide         -         -         50,000         . 50,000           CC1466 SAFAC - All Services Military Ball         Districtwide         -         -         22,053         . 22,053           CC1470 SAFAC - Popen Doors Open Minds         Districtwide         -         -         3,300         . 3,300           CC1471 SAFAC - Political Justice League/Mock Trial         Districtwide         -         -         2         24,79         -         2,479           CC1471 SAFAC - Respiratory Care Club         Districtwide         -         -         -         15,388         . 15,388         15,388           CC1473 SAFAC - Respiratory Care Club         Districtwide         -         -         -         15,250         . 15,250         . 15,258           CC1474 SAFAC - Springfest/Collin's Got Talent         Plano         -         -         -         7,900         . 7,900         . 7,900           CC1474 SAFAC - Veterans Day Frisco         Frisco         - <td>The state of the s</td> <td></td> <td>-</td> <td></td> <td></td> <td>-</td> <td></td>	The state of the s		-			-	
CC1466         SAFAC - All Services Military Ball         Districtwide         -         -         22,053         -         22,053           CC149         SAFAC - Open Doors Open Minds         Districtwide         -         -         3,300         -         3,300           CC1470         SAFAC - Political Justice League/Mock Trial         Districtwide         -         -         2,479         -         2,479           CC1471         SAFAC - Respiratory Care Club         Districtwide         -         -         15,388         -         15,388           CC1473         SAFAC - Respiratory Care Club         Districtwide         -         -         15,250         -         15,250           CC1473         SAFAC - Springfest/Collin's Got Talent         Plano         -         -         17,250         -         17,250           CC1473         SAFAC - Springfest/Collin's Got Talent         Plano         -         -         7,900         -         17,250           CC1473         SAFAC - Veterans Day Prisco         Frisco         -         -         -         7,900         -         -         7,900           CC1475         SAFAC - Veterans Day Mckinney         McKinney         -         -         -         -         - <td></td> <td></td> <td>-</td> <td></td> <td></td> <td>-</td> <td></td>			-			-	
CC1469         SAFAC - Open Doors Open Minds         Districtwide         -         -         3,300         -         3,300           CC1470         SAFAC - Political Justice League/Mock Trial         Districtwide         -         -         2,479         -         2,479           CC1471         SAFAC - RC Holocaust Remembrance Day         Frisco         -         -         2,479         -         2,479           CC1472         SAFAC - Respiratory Care Club         Districtwide         -         -         15,250         -         15,250           CC1473         SAFAC - Rockin the Ridge         Frisco         -         -         17,250         -         15,250           CC1474         SAFAC - Springfest/Collin's Got Talent         Plano         -         -         17,250         -         15,250           CC1474         SAFAC - Veterans Day Firsco         Frisco         -         -         4,713         -         17,250           CC1478         SAFAC - Veterans Day Mckinney         McKinney         -         -         -         4,713         -         -         8,250           CC1478         SAFAC - Veterans Day Mckinney         McKinney         16,2125         16,037         15,960         -         194,122 <td></td> <td></td> <td>-</td> <td></td> <td></td> <td></td> <td></td>			-				
CC1470         SAFAC - Political Justice League/Mock Trial         Districtwide         -         -         34,030         -         34,030           CC1471         SAFAC - PRC Holocaust Remembrance Day         Frisco         -         -         2,479         -         2,479           CC1472         SAFAC - Rockin the Ridge         Prisco         -         -         15,388         -         15,388           CC1473         SAFAC - Rockin the Ridge         Frisco         -         -         15,250         -         15,250           CC1474         SAFAC - Springfest/Collin's Got Talent         Plano         -         -         17,250         -         17,250           CC1474         SAFAC - Springfest/Collin's Got Talent         Plano         -         -         7,900         -         7,900           CC1475         SAFAC - Veterans Day Frisco         Frisco         -         -         4,713         -         4,713           CC1478         SAFAC - Veterans Day Mckinney         McKinney         -         -         8,250         -         8,250           CC1478         SAFAC - Veterans Day Mckinney         McKinney         120,223         11,000         -         1,126           CC1479         SAFAC - Vetera			-				
CC1471         SAFAC - PRC Holocaust Remembrance Day         Frisco         -         2,479         -         2,479           CC1472         SAFAC - Respiratory Care Club         Districtivide         -         -         15,388         -         15,388           CC1473         SAFAC - Rockin the Ridge         Frisco         -         -         15,250         -         15,250           CC1474         SAFAC - Rockin the Ridge         Frisco         -         -         17,250         -         17,250           CC1475         SAFAC - Springfest/Collin's Got Talent         Plano         -         -         7,900         -         7,900           CC1475         SAFAC - Veterans Day Frisco         Frisco         -         -         4,713         -         4,713           CC1476         SAFAC - Veterans Day Mckinney         McKinney         -         -         8,250         -         8,250           CC1478         SAFAC - Veterans Week - Districtwide         Districtwide         -         -         22,386         -         22,386           CC1505         Student Engagement - McKinney         McKinney         120,524         11,326         14,200         -         194,122           CC1507         Student Engagem			-			_	
CC1472         SAFAC - Respiratory Care Club         Districtwide         -         -         15,388         15,388           CC1473         SAFAC - Rockin the Ridge         Frisco         -         -         15,250         -         15,250           CC1474         SAFAC - Springfest/Collin's Got Talent         Plano         -         -         17,250         -         15,250           CC1475         SAFAC - Springfest/Collin's Got Talent         Plano         -         -         7,900         -         7,900           CC1476         SAFAC - Veterans Day Frisco         Frisco         -         -         4,713         -         4,713           CC1478         SAFAC - Veterans Day Mckinney         McKinney         -         -         22,386         -         22,386           CC1478         SAFAC - Veterans Week - Districtwide         Districtwide         -         -         22,386         -         22,386           CC1507         Student Engagement - Frisco         Frisco         162,125         16,037         15,960         -         194,122           CC1507         Student Engagement - McKinney         McKinney         120,524         11,326         14,200         -         140,000           CC1508         <			_				
CC1473         SAFAC - Rockin the Ridge         Frisco         -         -         15,250         -         15,250           CC1474         SAFAC - Springfest/Collin's Got Talent         Plano         -         -         17,250         -         17,250           CC1475         SAFAC - Texas Center for Working Class         Districtwide         -         -         7,900         -         7,900           CC1476         SAFAC - Veterans Day Frisco         Frisco         -         -         4,713         -         4,713           CC1478         SAFAC - Veterans Day Mckinney         McKinney         -         -         8,250         -         8,250           CC1478         SAFAC - Veterans Week - Districtwide         Districtwide         -         -         22,386         -         22,386           CC1505         Student Engagement - McKinney         McKinney         120,524         11,326         14,200         -         146,050           CC1507         Student Engagement - Plano         Plano         174,176         15,745         65,500         -         225,421           CC1507         Student Engagement - Wylie         Wylie         92,184         8,987         6,923         -         108,094							
CC1474         SAFAC - Springfest/Collin's Got Talent         Plano         -         -         17,250         -         17,250           CC1475         SAFAC - Texas Center for Working Class         Districtwide         -         -         7,900         -         7,900           CC1476         SAFAC - Veterans Day Frisco         Frisco         -         -         4,713         -         4,713           CC1478         SAFAC - Veterans Day Mckinney         McKinney         -         -         8,250         -         8,250           CC1478         SAFAC - Veterans Week - Districtwide         Districtwide         -         -         22,386         -         22,386           CC1505         Student Engagement - Frisco         Frisco         16,2125         16,037         15,960         -         194,122           CC1505         Student Engagement - McKinney         McKinney         120,524         11,326         14,200         -         146,050           CC1507         Student Engagement - Plano         Plano         174,176         15,745         65,500         -         225,421           CC1508         Student Engagement - Wylie         Wylie         92,184         8,987         6,923         -         108,094 <t< td=""><td>* *</td><td></td><td>_</td><td></td><td></td><td>_</td><td></td></t<>	* *		_			_	
CC1475         SAFAC - Texas Center for Working Class         Districtwide         -         -         7,900         -         7,900           CC1476         SAFAC - Veterans Day Frisco         Frisco         -         -         4,713         -         4,713           CC1477         SAFAC - Veterans Day Mckinney         McKinney         -         -         8,250         -         8,250           CC1478         SAFAC - Veterans Week - Districtwide         Districtwide         -         -         22,386         -         22,386           CC1505         Student Engagement - Frisco         Frisco         162,125         16,037         15,960         -         194,122           CC1505         Student Engagement - McKinney         McKinney         120,524         11,326         14,200         -         146,050           CC1507         Student Engagement - Plano         Plano         174,176         15,745         65,500         -         225,041           CC1508         Student Engagement - Plano         Plano         174,176         15,745         65,500         -         225,042           CC1520         Texting & Assessment - Frisco         Frisco         163,030         17,066         18,000         -         198,096			_			_	
CC1476         SAFAC - Veterans Day Frisco         Frisco         -         -         4,713         -         4,713           CC1477         SAFAC - Veterans Day Mckinney         Mckinney         -         -         8,250         -         8,250           CC1478         SAFAC - Veterans Week - Districtwide         Districtwide         -         -         2,2386         -         2,2386           CC1505         Student Engagement - Frisco         Frisco         162,125         16,037         15,960         -         194,122           CC1506         Student Engagement - McKinney         McKinney         120,524         11,326         14,200         -         146,050           CC1507         Student Engagement - Plano         Plano         174,176         15,745         65,500         -         225,421           CC1508         Student Engagement - Technical         Technical         11,000         -         11,000         -         22,000           CC1525         Testing & Assessment - Frisco         Frisco         163,030         17,066         18,000         -         198,096           CC1526         Testing & Assessment - McKinney         McKinney         357,244         39,768         262,936         -         659,948			_	_		_	
CC1477         SAFAC - Veterans Day Mckinney         McKinney         -         -         8,250         -         8,250           CC1478         SAFAC - Veterans Week - Districtwide         Districtwide         -         -         22,386         -         22,386           CC1505         Student Engagement - Frisco         Frisco         162,125         16,037         15,960         -         194,122           CC1506         Student Engagement - McKinney         McKinney         120,524         11,326         14,200         -         146,050           CC1507         Student Engagement - Plano         Plano         174,176         15,745         65,500         -         255,421           CC1508         Student Engagement - Technical         Technical         11,000         -         11,000         -         22,000           CC1520         Student Engagement - Wylie         Wylie         92,184         8,987         6,923         -         108,094           CC1525         Testing & Assessment - Frisco         Frisco         163,030         17,066         18,000         -         198,096           CC1526         Testing & Assessment - Plano         Plano         289,691         35,752         58,000         -         383,443			_	_		_	
CC1478         SAFAC - Veterans Week - Districtwide         Districtwide         -         22,386         -         22,386           CC1505         Student Engagement - Frisco         Frisco         162,125         16,037         15,960         -         194,122           CC1506         Student Engagement - McKinney         McKinney         120,524         11,326         14,200         -         146,050           CC1507         Student Engagement - Plano         Plano         174,176         15,745         65,500         -         255,421           CC1508         Student Engagement - Technical         Technical         11,000         -         11,000         -         11,000         -         22,000           CC1509         Student Engagement - Wylie         Wylie         92,184         8,987         6,923         -         108,094           CC1525         Testing & Assessment - Frisco         Frisco         163,030         17,066         18,000         -         198,096           CC1526         Testing & Assessment - McKinney         McKinney         357,244         39,768         262,936         -         659,948           CC1527         Testing & Assessment - Plano         Plano         289,691         35,752         58,000			_	_		_	
CC1505         Student Engagement - Frisco         Frisco         162,125         16,037         15,960         -         194,122           CC1506         Student Engagement - McKinney         McKinney         120,524         11,326         14,200         -         146,050           CC1507         Student Engagement - Plano         Plano         174,176         15,745         65,500         -         255,421           CC1508         Student Engagement - Technical         Technical         11,000         -         11,000         -         22,000           CC1509         Student Engagement - Wylie         Wylie         92,184         8,987         6,923         -         108,094           CC1525         Testing & Assessment - Frisco         Frisco         163,030         17,066         18,000         -         198,096           CC1526         Testing & Assessment - McKinney         McKinney         357,244         39,768         262,936         -         659,948           CC1527         Testing & Assessment - Plano         Plano         289,691         35,752         58,000         -         383,443           CC1528         Testing & Assessment - Wylie         Wylie         149,270         16,168         13,000         -         1			-	_		-	
CC1506         Student Engagement - McKinney         McKinney         120,524         11,326         14,200         -         146,050           CC1507         Student Engagement - Plano         Plano         174,176         15,745         65,500         -         255,421           CC1508         Student Engagement - Technical         Technical         11,000         -         11,000         -         22,000           CC1509         Student Engagement - Wylie         Wylie         92,184         8,987         6,923         -         108,094           CC1525         Testing & Assessment - Frisco         Frisco         163,030         17,066         18,000         -         198,096           CC1526         Testing & Assessment - McKinney         McKinney         357,244         39,768         262,936         -         659,948           CC1527         Testing & Assessment - Plano         Plano         289,691         35,752         58,000         -         383,443           CC1528         Testing & Assessment - Wylie         Wylie         149,270         16,168         13,000         -         178,438           CC1541         VP Student & Enrollment Services         Districtwide         277,802         39,646         204,972         -	CC1505 Student Engagement - Frisco	Frisco	162,125	16,037		_	
CC1507         Student Engagement - Plano         Plano         174,176         15,745         65,500         -         255,421           CC1508         Student Engagement - Technical         Technical         11,000         -         11,000         -         22,000           CC1509         Student Engagement - Wylie         Wylie         92,184         8,987         6,923         -         108,094           CC1525         Testing & Assessment - Frisco         Frisco         163,030         17,066         18,000         -         198,096           CC1526         Testing & Assessment - McKinney         McKinney         357,244         39,768         262,936         -         659,948           CC1527         Testing & Assessment - Plano         Plano         289,691         35,752         58,000         -         383,443           CC1528         Testing & Assessment - Wylie         Wylie         149,270         16,168         13,000         -         178,438           CC1541         VP Student & Enrollment Services         Districtwide         277,802         39,646         204,972         -         522,420           CC1561         SAFAC - Student Government Association         Districtwide         -         -         20,000         -		McKinney				_	146,050
CC1508         Student Engagement - Technical         Technical         11,000         -         11,000         -         22,000           CC1509         Student Engagement - Wylie         Wylie         92,184         8,987         6,923         -         108,094           CC1525         Testing & Assessment - Frisco         Frisco         163,030         17,066         18,000         -         198,096           CC1526         Testing & Assessment - McKinney         McKinney         357,244         39,768         262,936         -         659,948           CC1527         Testing & Assessment - Plano         Plano         289,691         35,752         58,000         -         383,443           CC1528         Testing & Assessment - Frincal         Technical         163,338         18,184         13,000         -         194,522           CC1529         Testing & Assessment - Wylie         Wylie         149,270         16,168         13,000         -         178,438           CC1541         VP Student & Enrollment Services         Districtwide         277,802         39,646         204,972         -         522,420           CC1581         Other College Coll		-	174,176			_	255,421
CC1525         Testing & Assessment - Frisco         Frisco         163,030         17,066         18,000         -         198,096           CC1526         Testing & Assessment - McKinney         McKinney         357,244         39,768         262,936         -         659,948           CC1527         Testing & Assessment - Plano         Plano         289,691         35,752         58,000         -         383,443           CC1528         Testing & Assessment - Frechnical         Technical         163,338         18,184         13,000         -         178,438           CC1529         Testing & Assessment - Wylie         Wylie         149,270         16,168         13,000         -         178,438           CC1541         VP Student & Enrollment Services         Districtwide         277,802         39,646         204,972         -         522,420           CC1566         SAFAC - Student Government Association         Districtwide         -         -         -         20,000         -         20,000           CC1575         Intramuals/Athletics/Fitness - Districtvide         Districtwide         51,700         6,432         3,225         -         61,357           CC1581         Obstrict Student & Enrollment Services         Districtwide         138,439 </td <td>CC1508 Student Engagement - Technical</td> <td>Technical</td> <td>11,000</td> <td>-</td> <td>11,000</td> <td>-</td> <td>22,000</td>	CC1508 Student Engagement - Technical	Technical	11,000	-	11,000	-	22,000
CC1526         Testing & Assessment - McKinney         McKinney         357,244         39,768         262,936         -         659,948           CC1527         Testing & Assessment - Plano         Plano         289,691         35,752         58,000         -         383,443           CC1528         Testing & Assessment - Technical         Technical         163,338         18,184         13,000         -         194,522           CC1529         Testing & Assessment - Wylie         Wylie         149,270         16,168         13,000         -         178,438           CC1541         VP Student & Enrollment Services         Districtwide         277,802         39,646         204,972         -         522,420           CC1565         SAFAC - Student Government Association         Districtwide         -         -         -         20,000         -         20,000           CC1575         Intramuals/Athletics/Fitness - Districtwide         Districtwide         51,700         6,432         3,225         -         61,357           CC1581         District Student & Enrollment Services         Districtwide         138,439         19,437         86,500         -         244,376           CC1587         Access - Districtwide         Districtwide         1,255,800 <td>CC1509 Student Engagement - Wylie</td> <td>Wylie</td> <td>92,184</td> <td>8,987</td> <td>6,923</td> <td>-</td> <td>108,094</td>	CC1509 Student Engagement - Wylie	Wylie	92,184	8,987	6,923	-	108,094
CC1527         Testing & Assessment - Plano         Plano         289,691         35,752         58,000         -         383,443           CC1528         Testing & Assessment - Technical         Technical         163,338         18,184         13,000         -         194,522           CC1529         Testing & Assessment - Wylie         Wylie         149,270         16,168         13,000         -         178,438           CC1541         VP Student & Enrollment Services         Districtwide         277,802         39,646         204,972         -         522,420           CC1565         SAFAC - Student Government Association         Districtwide         -         -         -         20,000         -         20,000           CC1575         Intramuals/Athletics/Fitness - Districtwide         Districtwide         51,700         6,432         3,225         -         61,357           CC1581         District Student & Enrollment Services         Districtwide         138,439         19,437         86,500         -         244,376           CC1587         Access - Districtwide         Districtwide         1,255,800         134,804         185,478         -         1,576,082           CC1593         Admissions & Advising - Farmersville         Farmersville <t< td=""><td>CC1525 Testing &amp; Assessment - Frisco</td><td>Frisco</td><td>163,030</td><td>17,066</td><td>18,000</td><td>-</td><td>198,096</td></t<>	CC1525 Testing & Assessment - Frisco	Frisco	163,030	17,066	18,000	-	198,096
CC1528         Testing & Assessment - Technical         Technical         163,338         18,184         13,000         -         194,522           CC1529         Testing & Assessment - Wylie         Wylie         149,270         16,168         13,000         -         178,438           CC1541         VP Student & Enrollment Services         Districtwide         277,802         39,646         204,972         -         522,420           CC1565         SAFAC - Student Government Association         Districtwide         -         -         -         20,000         -         20,000           CC1575         Intramuals/Athletics/Fitness - Districtwide         Districtwide         51,700         6,432         3,225         -         61,357           CC1581         District Student & Enrollment Services         Districtwide         138,439         19,437         86,500         -         244,376           CC1587         Access - Districtwide         Districtwide         1,255,800         134,804         185,478         -         1,576,082           CC1593         Admissions & Advising - Farmersville         Farmersville         88,901         7,299         13,000         -         109,200	CC1526 Testing & Assessment - McKinney	McKinney	357,244	39,768	262,936	-	659,948
CC1529         Testing & Assessment - Wylie         Wylie         149,270         16,168         13,000         -         178,438           CC1541         VP Student & Enrollment Services         Districtwide         277,802         39,646         204,972         -         522,420           CC1566         SAFAC - Student Government Association         Districtwide         -         -         20,000         -         20,000           CC1575         Intramuals/Athletics/Fitness - Districtwide         Districtwide         51,700         6,432         3,225         -         61,357           CC1581         District Student & Enrollment Services         Districtwide         138,439         19,437         86,500         -         244,376           CC1587         Access - Districtwide         Districtwide         1,255,800         134,804         185,478         -         1,576,082           CC1593         Admissions & Advising - Farmersville         Farmersville         88,901         7,299         13,000         -         109,200						-	
CC1541         VP Student & Enrollment Services         Districtwide         277,802         39,646         204,972         -         522,420           CC1566         SAFAC - Student Government Association         Districtwide         -         -         20,000         -         20,000           CC1575         Intramuals/Athletics/Fitness - Districtwide         Districtwide         51,700         6,432         3,225         -         61,357           CC1581         District Student & Enrollment Services         Districtwide         138,439         19,437         86,500         -         244,376           CC1587         Access - Districtwide         Districtwide         1,255,800         134,804         185,478         -         1,576,082           CC1593         Admissions & Advising - Farmersville         Farmersville         103,808         13,235         5,000         -         122,043           CC1594         Testing & Assessment - Farmersville         Farmersville         88,901         7,299         13,000         -         109,200				18,184	13,000	-	
CC1566         SAFAC - Student Government Association         Districtwide         -         -         20,000         -         20,000           CC1575         Intramuals/Athletics/Fitness - Districtwide         Districtwide         51,700         6,432         3,225         -         61,357           CC1581         District Student & Enrollment Services         Districtwide         138,439         19,437         86,500         -         244,376           CC1587         Access - Districtwide         Districtwide         1,255,800         134,804         185,478         -         1,576,082           CC1593         Admissions & Advising - Farmersville         Farmersville         103,808         13,235         5,000         -         122,043           CC1594         Testing & Assessment - Farmersville         Farmersville         88,901         7,299         13,000         -         109,200	•					-	
CC1575         Intramuals/Athletics/Fitness - Districtwide         Districtwide         51,700         6,432         3,225         -         61,357           CC1581         District Student & Enrollment Services         Districtwide         138,439         19,437         86,500         -         244,376           CC1587         Access - Districtwide         Districtwide         1,255,800         134,804         185,478         -         1,576,082           CC1593         Admissions & Advising - Farmersville         Farmersville         103,808         13,235         5,000         -         122,043           CC1594         Testing & Assessment - Farmersville         Farmersville         88,901         7,299         13,000         -         109,200			277,802	39,646		-	
CC1581         District Student & Enrollment Services         Districtwide         138,439         19,437         86,500         -         244,376           CC1587         Access - Districtwide         Districtwide         1,255,800         134,804         185,478         -         1,576,082           CC1593         Admissions & Advising - Farmersville         Farmersville         103,808         13,235         5,000         -         122,043           CC1594         Testing & Assessment - Farmersville         Farmersville         88,901         7,299         13,000         -         109,200			-	-		-	
CC1587         Access - Districtwide         Districtwide         1,255,800         134,804         185,478         -         1,576,082           CC1593         Admissions & Advising - Farmersville         Farmersville         103,808         13,235         5,000         -         122,043           CC1594         Testing & Assessment - Farmersville         Farmersville         88,901         7,299         13,000         -         109,200						-	
CC1593         Admissions & Advising - Farmersville         Farmersville         103,808         13,235         5,000         -         122,043           CC1594         Testing & Assessment - Farmersville         Farmersville         88,901         7,299         13,000         -         109,200						-	
CC1594 Testing & Assessment - Farmersville Farmersville 88,901 7,299 13,000 - 109,200						-	
						-	
CC1595 Career Services - Farmersville Farmersville 68,674 8,098 11,000 - 87,772	•					-	
	CC1595 Career Services - Farmersville	Farmersville	68,674	8,098	11,000	-	87,772

#### Collin County Community College District Leadership Unit Expense Detail VP Student and Enrollment Services Fiscal Year Ending August 31, 2023

#### **Current Unrestricted Fund**

CC1206 Dean of Students - Districtwide

**Total Reserve for Supplemental Requests** 

CC1261 Financial Aid - Districtwide

CC1442 Registration & Records

**Grand Total** 

Current Onrestricted Fund						
Organization	Campus	Salaries	Benefits	Operating	Capital	Total
CC1679 SAFAC-Book in Common	Districtwide			19,480		19,480
CC1680 SAFAC - Constitution Day - Wylie/Plano	Wylie	-	-	4,000	-	4,000
CC1683 SAFAC-Multicultural Festival	Districtwide	-	-	4,760	-	4,760
CC1685 SAFAC-Student Employment Job Fair	Districtwide	-	-	12,000	-	12,000
CC1686 SAFAC-Mindfulness Committee	Districtwide	-	-	13,342	-	13,342
CC1703 Associate Dean Student & Enroll Svs - Farmersville	Farmersville	144,928	18,775	12,592	-	176,295
CC1708 Associate Dean Student & Enroll Svs - Celina	Celina	117,116	14,898	15,700	-	147,714
CC1724 Admissions & Advising - Celina	Celina	203,498	23,694	14,750	-	241,942
CC1725 Testing & Assessment - Celina	Celina	83,448	6,857	13,000	-	103,305
CC1726 Student Engagement - Celina	Celina	11,000	_	11,000	_	22,000
CC1727 Career Services - Celina	Celina	68,179	8,028	17,250	-	93,457
CC1748 Student Engagement - Farmersville	Farmersville	11,000	_	7,000	_	18,000
CC1773 SAFAC - Surgical Assisting	Districtwide	· -	_	28,000	_	28,000
CC1775 SAFAC - Forces Literary Journal	Districtwide	_	_	11,360	_	11,360
CC1780 SAFAC - Constitution Day - Technical Campus	Technical	_	_	299	_	299
CC1781 SAFAC - Auteur Film Series	Districtwide	_	_	3,050	_	3,050
CC1795 SAFAC Committee Awards	Districtwide	_	_	632,326	_	632,326
CC1824 SAFAC - National Poetry Month	Districtwide	_	_	11,044	_	11,044
CC1825 SAFAC - Student Ambassadors	Districtwide	_	_	15,000	_	15,000
CC1826 SAFAC - ICPRC	Districtwide	_	_	5,500	_	5,500
CC1827 SAFAC - LEAP Latinx Empowerment, Awareness, and Pros		_	_	2,000	_	2,000
CC1828 SAFAC - Appreciative Education Committee	Districtwide			7,200	_	7,200
CC1829 SAFAC - Health Professions Department	Districtwide	_	_	45,000	_	45,000
CC1830 SAFAC - Passport to the World Series	Districtwide	_	_	1,580		1,580
CC1831 SAFAC - Christians on Campus	Districtwide	-	-	375	-	375
CC1832 SAFAC - Poverty Awareness Committee	Districtwide	-	-	575		575
Total Current Unrestricted Fund	Districtwide	\$ 15,205,737	\$ 2,105,789	\$ 3,978,915	<u> </u>	\$ 21,290,441
Auxiliary Fund Organization	Campus	Salaries	Benefits	Operating	Capital	Total
CC1071 Athletics	Districtwide	\$ 77,896	\$ 17,259	\$ 56,657	\$ -	\$ 151,812
CC1077 Basketball - Men	Districtwide	69,316	8,734	185,800		263,850
CC1077 Basketball - Women	Districtwide	55,464	5,584	184,150	_	245,198
CC1523 Tennis	Districtwide	33,067	5,132	137,100	_	175,299
Total Auxiliary Fund	Districtwide	\$ 235,743	\$ 36,709	\$ 563,707	<u> </u>	\$ 836,159
Total Auxiliary Fund		<del>3</del> 233,743	30,707	303,707	<u> </u>	\$ 630,137
Reserve for Supplemental Requests						
Organization	Campus	Salaries	Benefits	Operating	Capital	Total
CC1028 Admissions & Advising - McKinney	McKinney	\$ 54,456	\$ -	\$ -	\$ -	\$ 54,456
		57,150	~	-	~	φ 51,150 57,207

Districtwide

Districtwide

Districtwide

57,297

59,901

34,745

206,399

<u>\$ 15,647,879</u> <u>\$ 2,142,498</u> <u>\$ 4,542,622</u> <u>\$ - \$ 22,332,999</u>

57,297

59,901 34,745

206,399

#### Collin County Community College District Leadership Unit Expense Detail VP Institutional Research Fiscal Year Ending August 31, 2023

Organization CC1315 Institutional Research Office Total Current Unrestricted Fund	Campus Districtwide	Salaries \$ 883,467 <b>\$ 883,467</b>	Benefits \$ 125,982 \$ 125,982	Operating \$ 379,436 \$ 379,436	Capital	Total \$ 1,388,885 \$ 1,388,885
Reserve for Supplemental Requests  Organization  CC1315 Institutional Research Office  Total Reserve for Supplemental Requests	Campus Districtwide	Salaries  \$ - \$ -	Benefits	Operating \$ 24,000 \$ 24,000	Capital	Total \$ 24,000 \$ 24,000
Grand Total		\$ 883,467	\$ 125,982	\$ 403,436	\$ -	\$ 1,412,885

#### Collin County Community College District Leadership Unit Expense Detail VP Academic Affairs Fiscal Year Ending August 31, 2023

Organization	Campus	Salaries Benefits		C	Operating Capital		Total		
CC1020 Academic Affairs - Districtwide	Districtwide	\$	415,905	\$ 59,864	\$	19,500	\$	-	\$ 495,269
CC1070 Associate Provost - Instruction - CHEC	CHEC		164,819	24,129		29,498		-	218,446
CC1161 Collin Higher Education Center	CHEC		193,780	20,932		9,069		-	223,781
CC1201 Curriculum	Districtwide		304,750	44,616		15,750		-	365,116
CC1438 Quality Enhancement Plan - SACS	Districtwide		-	-		47,500		_	47,500
Total Current Unrestricted Fund		\$	1,079,254	\$ 149,541	\$	121,317	\$		\$ 1,350,112
Grand Total		\$	1,079,254	\$ 149,541	\$	121,317	\$		\$ 1,350,112

#### Collin County Community College District Leadership Unit Expense Detail Senior VP Campus Operations Fiscal Year Ending August 31, 2023

Organization	Campus	Salaries	Benefits	Operating	Capital	Total
CC1024 Accounting - iCollin	iCollin	\$ 109,012	\$ 15,850	\$ 750	\$ -	\$ 125,612
CC1093 Business Administration - iCollin	iCollin	133,241	19,373	750	-	153,364
CC1175 Political Science - iCollin	iCollin	455,076	66,167	2,050	-	523,293
CC1179 Sociology - iCollin	iCollin	198,683	28,889	-	-	227,572
CC1182 Computer Science - iCollin	iCollin	64,747	9,415	-	_	74,162
CC1192 Criminal Justice - iCollin	iCollin	60,448	8,789	_	-	69,237
CC1199 History - iCollin	iCollin	504,372	72,900	750	-	578,022
CC1223 Music - iCollin	iCollin	103,819	15,096	-	_	118,915
CC1258 Faculty Council	Districtwide	_	-	7,000	_	7,000
CC1302 Photography - iCollin	iCollin	-	-	750	-	750
CC1313 Child Development - iCollin	iCollin	22,881	3,327	-	_	26,208
CC1325 Environmental Tech - iCollin	iCollin	135,380	19,683	750	-	155,813
CC1358 Art - iCollin	iCollin	162,332	23,603	750	-	186,685
CC1440 Visual and Performing Arts - iCollin	iCollin	119,913	17,435	-	_	137,348
CC1484 Senior Vice President (SVP) Campus Operations	Districtwide	1,603,864	808,564	354,093	-	2,766,521
CC1484 SVP Campus Operations - PT Faculty	Districtwide	31,739,691	· -	· -	-	31,739,691
CC1561 COE/Faculty Development	Districtwide	· · · · -	_	285,000	_	285,000
CC1607 Executive Dean - iCollin	iCollin	236,255	33,358	35,021	-	304,634
CC1688 Center for Teaching & Learning (CTL)	Districtwide	101,108	14,802	58,660	-	174,570
CC1720 Associate Dean - iCollin	iCollin	220,640	32,302	4,600	_	257,542
CC1754 Communications - iCollin	iCollin	38,850	5,649	-	-	44,499
CC1755 Education -iCollin	iCollin	183,305	26,653	750	-	210,708
CC1757 Kinesiology - iCollin	iCollin	259,419	37,721	_	_	297,140
CC1758 Foreign Languages - iCollin	iCollin	164,572	23,929	_	_	188,501
CC1759 English - iCollin	iCollin	721,047	104,841	3,350	_	829,238
CC1760 Speech - iCollin	iCollin	203,180	29,543	750	_	233,473
CC1762 Biology - iCollin	iCollin	599,964	87,233	2,050	_	689,247
CC1763 Mathematics - iCollin	iCollin	803,831	116,875	2,700	_	923,406
CC1764 Humanities - iCollin	iCollin	191,505	27,846	750	_	220,101
CC1766 Philosophy - iCollin	iCollin	64,755	9,416	_	_	74,171
CC1768 Geology - iCollin	iCollin	7,008	1,019	_	_	8,027
CC1769 Physics - iCollin	iCollin	212,856	30,949	-	-	243,805
CC1770 Psychology - iCollin	iCollin	367,734	53,470	-	-	421,204
CC1771 Anthropology - iCollin	iCollin	20,100	2,922	_	_	23,022
CC1772 Economics - iCollin	iCollin	226,335	32,910	1,400	-	260,645
CC1789 Computer Information System - iCollin	iCollin	148,531	21,596	-	_	170,127
CC1802 Chemistry - iCollin	iCollin	37,420	5,442	_	_	42,862
Total Current Unrestricted Fund		\$ 40,221,874	\$ 1,807,567	\$ 762,674	\$ -	\$ 42,792,115
Reserve for Supplemental Requests				-		
Organization	Campus	Salaries	Benefits	Operating	Capital	Total
CC1607 Executive Dean - iCollin	iCollin	\$ 75,416	\$ -	\$ -	\$ -	\$ 75,416
Total Reserve for Supplemental Requests		\$ 75,416	<u> </u>	<u> </u>	<u>s</u> -	\$ 75,416
Grand Total		\$ 40,297,290	\$ 1,807,567	\$ 762,674	<u>s</u> -	\$ 42,867,531

#### Collin County Community College District Leadership Unit Expense Detail Provost, McKinney Campus Fiscal Year Ending August 31, 2023

	Organization	Campus	Salaries	Benefits	Operating	Capital	Total
CC1006	(HSA) Health Sciences Admin Director	McKinney	\$ 100,790	\$ 14,756	\$ 7,875		\$ 123,421
CC1017	Academic Affairs Dean - McKinney	McKinney	258,525	34,853	38,334	-	331,712
CC1023	Accounting - McKinney	McKinney	4,589	89	-	-	4,678
CC1045	Art - McKinney	McKinney	91,632	13,323	2,425	-	107,380
CC1049	Associate Dean (1) - McKinney	McKinney	106,282	15,560	3,010	-	124,852
	Associate Dean (2) - McKinney	McKinney	105,109	15,388	3,010	-	123,507
	Associate Dean (3) - McKinney	McKinney	110,013	16,105	3,010	-	129,128
	Biology - McKinney	McKinney	1,065,241	154,886	68,950	-	1,289,077
	CE - Dental Assisting	McKinney	71,187	10,350	14,700	-	96,237
	CE - Emergency Med Services	PSTC	-	-	12,180	-	12,180
	CE - Fire Protection	PSTC	105,098	2,029	19,495	-	126,622
	CE - Healthcare	McKinney	211,153	28,320	242,000	-	481,473
CC1128		PSTC	661,981	74,531	194,761	-	931,273
	Chemistry - McKinney	McKinney	306,371	44,545	26,060	-	376,976
CC1195	Honors Institute - McKinney	McKinney	-	-	8,600	-	8,600
CC1205	9	McKinney	360,517	50,409	20,800	-	431,726
	Dental Hygiene - McKinney	McKinney	486,189	61,252	62,778	-	610,219
	Developmental Math - McKinney	McKinney	331,892	48,257	150	-	380,299
CC1219	Diagnostic Medical Sonography - McKinney	McKinney	283,481	39,114	17,400	-	339,995
CC1227		McKinney	106,673	15,510	100	-	122,283
CC1231	Education - McKinney	McKinney	48,242	7,014	950	-	56,206
CC1239	Emergency Medical Technology - McKinney	McKinney	1,014,729	91,805	91,970	-	1,198,504
CC1245	•	McKinney	565,852	82,277	300	-	648,429
CC1249	Environmental Technology - McKinney	McKinney	100,823	14,660	3,990	-	119,473
CC1262	2, ,	McKinney	963,846	84,380	356,885	-	1,405,111
CC1268	2 2 2 ,	McKinney	-	-	25	-	25
CC1279	Geology - McKinney	McKinney	36,226	5,267	7,770	-	49,263
CC1288	•	McKinney	226,292	32,904	11,610	-	270,806
CC1289	Health Professions - McKinney	McKinney	1,057,552	151,007	62,330	-	1,270,889
	History - McKinney	McKinney	294,682	42,847	125	-	337,654
CC1307	Humanities - McKinney	McKinney	40,402	5,875	150	-	46,427
CC1317	Instructional Office - McKinney	McKinney	104,409	13,449	3,025	-	120,883
CC1322	Integrated Reading/Writing - McKinney	McKinney	87,315	12,696	25	-	100,036
CC1337		McKinney	84,160	12,236	4,351	07.000	100,747
CC1344		McKinney	592,375	70,578	222,504	87,000	972,457
	LVN Nursing	Wylie	99,050	14,500	4,500	-	118,050
	LVN Nursing - Technical	Technical	87,197	12,679	20,775	-	120,651
	Math Lab - McKinney	McKinney	206,141	10,601	1,680	-	218,422
	Mathematics - McKinney	McKinney	645,454	93,850	150	-	739,454
CC1374	<u> </u>	McKinney	82,353	11,974	250	-	94,577
CC1382		McKinney	229 120	11 196	25	-	25
CC1389	•	McKinney	338,139	44,486	84,878		467,503
CC1398		McKinney	50,649	7,364	50	-	58,063
CC1414		McKinney	90,221	13,118	7,185	-	110,524
CC1423	· ·	McKinney	275,218	40,015	200	-	315,433
	Polysomnography - McKinney	McKinney	183,810	26,727	25,175	-	235,712
	Psychology - McKinney	McKinney	123,548	17,964	200	-	141,712
	Respiratory Therapy - McKinney RN Nursing	McKinney	448,552	63,557	50,050 284,950	-	562,159
CC1451	RN Nursing Administration	McKinney McKinney	1,652,071	225,555 16,167	3,875	-	2,162,576 130,472
	E		110,430	,		-	
	Simulation Lab - McKinney	McKinney	547,624	46,175	183,592	-	777,391
	Sociology - McKinney Speech - McKinney	McKinney McKinney	29,418	4,277	50	-	33,745 206,657
CC1497		McKinney	180,293 395,816	26,214 57,551	150 43,499	-	496,866
	Visual & Performing Arts - McKinney	McKinney	393,610	37,331	108	-	108
CC1539	•	McKinney	470,098	68,592	27,260	-	565,950
CC1547		McKinney	280,550	18,691	7,280	-	306,521
CC1564	e ,	McKinney	116,890	17,112	3,875	-	137,877
	RN to BSN Nursing	McKinney	166,732	24,243	7,600	-	198,575
CC1503		McKinney	189,849	27,604	22,750	-	240,203
CC1603	e e	McKinney	62,915	5,934	21,500	-	90,349
CC1657	1	Technical	206,767	29,409	61,250	-	297,426
	Pharmacy Technology - Technical	Technical	158,730	23,080	22,750	-	204,560
CC1661		Wylie	136,393	19,832	16,000	-	172,225
CC1601		McKinney	18,761	363	10,000	-	19,124
	Activity Care - McKinney	McKinney	18,422	2,679	9,200	-	30,301
CC1674		McKinney	263,605	38,329	26,500	-	328,434
	CPR - McKinney	McKinney	41,600	803	53,560	_	95,963
	Center for Scholarly and Civic Engagement	McKinney	71,000	003	2,215	-	2,215
CC1/93	Center for Denotarry and Civic Engagement	iviciximicy	-	-	4,413	-	4,413

#### Collin County Community College District Leadership Unit Expense Detail Provost, McKinney Campus Fiscal Year Ending August 31, 2023

Organization	Campus	Salaries	Benefits	Operating	Capital		Total
CC1836 LVN - Celina	Celina	144,000	20,938	-	-		164,938
CC1852 CE - Healthcare Information Management	McKinney	-	-	11,350	-		11,350
Total Current Unrestricted Fund		\$ 17,804,924	\$ 2,296,655	\$ 2,516,080	\$ 87,000	\$	22,704,659
Reserve for Supplemental Requests							
Organization	Campus	Salaries	Benefits	Operating	Capital		Total
CC1124 CE - Emergency Med Services	PSTC	\$ -	\$ -	\$ 21,000	\$ -	\$	21,000
CC1205 Dean - Nursing	McKinney	45,500	_	-	-		45,500
CC1212 Dental Hygiene - McKinney	McKinney	-	-	30,000	-		30,000
CC1219 Diagnostic Medical Sonography - McKinney	McKinney	-	-	9,584	-		9,584
CC1262 Fire Protection Technology - McKinney	McKinney	52,088	-	160,362	38,301		250,751
CC1547 Workforce Dean - McKinney	McKinney	97,793	-	-	_		97,793
CC1591 Surgical Assisting	McKinney	-	-	33,500	_		33,500
CC1657 Physical Therapy Assistant - Technical	Technical	72,000	_	· <u>-</u>	_		72,000
CC1851 CE - Polysomnography	McKinney	-	-	2,500	_		2,500
Total Reserve for Supplemental Requests	•	\$ 267,381	s -	\$ 256,946	\$ 38,301	-\$	562,628

#### Collin County Community College District Leadership Unit Expense Detail Provost, Plano Campus Fiscal Year Ending August 31, 2023

	Organization	Campus	Salaries	Benefits	Operating	Capital	Total
	Academic Affairs Dean (1) - Plano	Plano	\$ 502,683	\$ 70,382	\$ 74,161	\$ -	\$ 647,226
	Associate Dean (7) - Plano	Plano	110,013	16,105	3,400	-	129,518
	Biotechnology - Plano	Plano	107,957	11,484	47,330	-	166,771
	Chemistry - Plano	Plano	396,056	56,312	47,425	-	499,793
	Environmental Technology - Plano	Plano	189,399	27,540	10,484	-	227,423
	Geology - Plano	Plano	135,640	19,721	10,150	-	165,511
	Physics - Plano	Plano	319,705	46,485	14,300	-	380,490
	Human Resource Management	Plano	55,508	8,070	1,250	-	64,828
	Academic Affairs Dean (2) - Plano	Plano	243,909	32,537	60,056	-	336,502
	Accounting - Plano	Plano	135,301	19,672	1,700	-	156,673
	American Sign Language - Plano	Plano	225,871	19,899	4,600	-	250,370
	Anthropology - Plano	Plano	46,900	6,820	1,327	-	55,047
	Art - Plano	Plano	717,295	94,386	83,200	-	894,881
	Associate Dean (1) - Plano	Plano	114,413	16,750	3,400	-	134,563
	Associate Dean (2) - Plano	Plano	110,013	16,105	3,900	-	130,018
	Associate Dean (3) - Plano	Plano	118,418	17,337	3,900	-	139,655
	Associate Dean (5) - Plano	Plano	102,683	15,033	3,400	-	121,116
	Associate Dean (6) - Plano	Plano	105,820	15,492	3,400	-	124,712
	Associate Dean (8) - Plano	Plano	106,282	15,560	3,400	-	125,242
	Audio Engineering - Frisco	Frisco	78,276	11,381	9,600	-	99,257
	Audio Engineering - Plano	Plano	254,755	36,022	19,550	-	310,327
	Biology - Plano	Plano	1,130,966	161,509	149,957	-	1,442,432
	Business Administration - Plano	Plano	107,669	15,655		-	123,324
	Child Development - Lab - Plano	Plano	409,342	57,129	75,520	-	541,991
	Child Development - Plano	Plano	122,624	17,829	12,200	-	152,653
	Communication Design - Frisco	Frisco	12,878	1,873		-	14,751
	Communication Design - Plano	Plano	321,186	44,833	15,600	8,000	389,619
	Communications - Plano	Plano	48,563	7,061	3,300	-	58,924
	Honors Institute - Plano	Plano	21,000		14,683	-	35,683
	Developmental ESL - Plano	Plano	159,423	21,524	3,700	-	184,647
	Developmental Math - Plano	Plano	297,339	43,234	3,100	-	343,673
	Economics - Plano	Plano	255,191	37,105	2,600	-	294,896
	Education - Plano	Plano	55,946	8,135	3,250	-	67,331
	English - Plano	Plano	1,327,248	192,982	12,300	-	1,532,530
	Foreign Languages - Plano	Plano	116,431	16,929	2,400	-	135,760
	History - Plano	Plano	780,293	113,019	4,668	-	897,980
	Humanities - Plano	Plano	151,254	21,993	1,000	-	174,247
	Instructional Office - Plano	Plano	121,684	13,364	20,150	-	155,198
	Insurance Management - Plano	Plano	-	-	1,500	-	1,500
	Integrated Reading/Writing - Plano	Plano	322,896	46,949	2,500	-	372,345
	Interpreter Education Program - Plano	Plano	73,132	9,585	3,200	-	85,917
	Kinesiology - Plano	Plano	87,011	12,652	18,299	-	117,962
	Library Technical Services - Districtwide	Districtwide	266,441	37,442	103,600	-	407,483
	Library - Plano	Plano	993,663	125,146	454,684	127,000	1,700,493
	Marketing - Frisco	Frisco	82,184	11,949	-	-	94,133
	Marketing - Plano	Plano	41,935	6,097	1,900	-	49,932
	Math Lab - Plano	Plano	328,954	29,335	3,300	-	361,589
	Mathematics - Plano	Plano	1,061,738	154,293	10,061	-	1,226,092
	Music - Plano	Plano	503,819	67,650	43,175	-	614,644
	Nutrition - Plano	Plano	18,688	2,717	1,500	-	22,905
	Office Provost - Plano	Plano	349,230	44,324	193,576	-	587,130
	Philosophy - Plano	Plano	123,334	17,933	1,900	-	143,167
	Photography - Plano	Plano	342,145	44,302	31,200	-	417,647
	Political Science - Plano	Plano	499,705	72,657	6,651	-	579,013
	Psychology - Plano	Plano	296,931	43,174	4,100	-	344,205
	Sociology - Plano	Plano	99,330	14,443	2,490	-	116,263
	Speech - Plano	Plano	113,682	16,529	3,100	-	133,311
	Theater - Frisco	Frisco	29,541	4,295	-	-	33,836
	Theater - Plano	Plano	422,217	57,468	104,900	-	584,585
	Visual & Performing Arts - Plano	Plano	171,004	21,980	32,400	-	225,384
	Workforce Dean - Plano	Plano	383,500	53,006	67,225	-	503,731
	Writing Center - Plano	Plano	351,504	19,232	20,000	-	390,736
	Art Gallery - Plano	Plano	-	-	10,900	-	10,900
	Psi Beta - College Funded	Districtwide	-	-	13,500	-	13,500
	Collegiate Academies - Plano	Plano	92,927	13,604	3,500	-	110,031
CC1604	Makerspace - Plano	Plano	50,342	5,658	41,000	-	97,000

#### Collin County Community College District Leadership Unit Expense Detail Provost, Plano Campus Fiscal Year Ending August 31, 2023

Organization CC1668 Banking and Finance - Plano CC1791 Center for Scholarly and Civic Engagement Total Current Unrestricted Fund	Plano Plano		64,135 	9,	9,325 2,289,012		Operating 1,100 12,000 \$ 1,927,622		Capital		Total 74,560 12,000 1,137,556
Reserve for Supplemental Requests  Organization  CC1342 Library Technical Services - Districtwide  Total Reserve for Supplemental Requests	Campus Districtwide	\$ \$ \$	aries 18,611 18,611	Benefit	ts	Operat	ing -	\$ \$	apital - -	\$ \$	Total 18,611 18,611
Grand Total		\$ 16,8	04,533	\$ 2,289,	012	\$ 1,927	,622	<u>\$</u>	135,000	\$ 21	1,156,167

#### Collin County Community College District Leadership Unit Expense Detail Provost, Frisco and Celina Campuses Fiscal Year Ending August 31, 2023

	Organization	Campus	Salaries	Benefits	Operating	Capital	Total
CC1016	Academic Affairs Dean - Frisco	Frisco	\$ 274,066	\$ 39,999	\$ 35,900	\$ -	\$ 349,965
	Accounting - Frisco	Frisco	73,613	10,442	250	-	84,305
	Anthropology - Frisco	Frisco	-	-	50	-	50
	Art - Frisco	Frisco	231,026	30,842	16,100	-	277,968
	Associate Dean (1) - Frisco	Frisco	123,155	18,030	3,800	-	144,985
	Associate Dean (2) - Frisco	Frisco	101,705	14,889	3,800	-	120,394
	Associate Dean (3) - Frisco Associate Dean (4) - Frisco	Frisco Frisco	104,434	15,289	3,800	-	123,523
	Associate Dean (4) - Frisco Associate Dean (5) - Frisco	Frisco	101,705	14,889 16,750	3,800 3,800	-	120,394 142,963
	Associate Dean (6) - Frisco	Frisco	122,413 114,413	16,750	3,800	-	134,963
	Biology - Frisco	Frisco	1,113,494	151,752	91,800	_	1,357,046
	Business Administration - Frisco	Frisco	7,777	1,131	15	-	8,923
	Chemistry - Frisco	Frisco	348,042	50,605	27,750	-	426,397
	Computer Information System - Frisco	Frisco	152,511	22,176	2,450	-	177,137
CC1176	Computer Information System - Plano	Plano	22,059	2,640	250	-	24,949
CC1177	Computer Maintenance - Frisco	Frisco	156,798	22,799	-	-	179,597
CC1178	Computer Network Technology - Frisco	Frisco	356,823	51,531	10,000	-	418,354
	Computer Network Technology - Plano	Plano	88,425	12,858	-	-	101,283
	Computer Science - Frisco	Frisco	126,698	18,421	750	-	145,869
	Computer Science - Plano	Plano	74,864	9,047	-	-	83,911
	Convergence Technology - Frisco	Frisco	-	-	400	-	400
	Criminal Justice - Frisco	Frisco	66,616	9,686	400	-	76,702
	Criminal Justice - McKinney	McKinney Plano	29,196	4,245	700 750	-	700 34,191
	Criminal Justice - Plano Honors Institute - Frisco	Frisco	5,200	4,243	7,300	-	12,500
	Culinary Arts - Frisco	Frisco	311,762	42,195	156,207	-	510,164
	Cybersecurity - BAT - Frisco	Frisco	180,725	26,276	12,414	_	219,415
	Cybersecurity - Frisco	Frisco	271,299	38,143	9,300	_	318,742
	Developmental Math - Frisco	Frisco	307,247	44,674	2,900	-	354,821
	E Business - Frisco	Frisco	190,188	27,653	500	-	218,341
CC1224	E Business - Plano	Plano	60,157	8,747	-	-	68,904
CC1226	Economics - Frisco	Frisco	250,122	36,369	700	-	287,191
CC1230	Education - Frisco	Frisco	75,678	11,003	200	-	86,881
CC1244	English - Frisco	Frisco	1,047,582	152,317	6,100	-	1,205,999
	Environmental Technology - Frisco	Frisco	120,084	17,460	4,500	-	142,044
	Foreign Languages - Frisco	Frisco	24,481	3,559	600	-	28,640
	Geography - Frisco	Frisco	-	-	150	-	150
	Geology - Frisco	Frisco	115,375	16,775	5,350	-	137,500
	Geospatial Information Systems - Frisco	Frisco	25,273	3,675	1,700	-	30,648
	History - Frisco Hospitality - Frisco	Frisco Frisco	514,791 91,118	74,850 13,249	1,450 2,700	-	591,091 107,067
	Humanities - Frisco	Frisco	91,116	13,249	500	-	500
	Information Technology Cisco Certified Network	Frisco	_	_	150	_	150
	Information Technology Cisco - Plano	Plano	_	_	5,250	_	5,250
	Instructional Office - Frisco	Frisco	160,647	21,406	7,612	-	189,665
	Integrated Reading/Writing - Frisco	Frisco	145,487	21,153	900	-	167,540
	Kinesiology - Frisco	Frisco	47,015	6,836	800	-	54,651
CC1339	Legal Assistant - Frisco	Frisco	101,656	14,780	1,100	-	117,536
CC1341	Legal Assistant - Plano	Plano	59,091	8,592	250	-	67,933
CC1343	Library - Frisco	Frisco	739,806	98,559	232,803	93,000	1,164,168
	Management Development - Frisco	Frisco	135,831	19,750	1,000	-	156,581
	Management Development - McKinney	McKinney	53,361	7,759	300	-	61,420
	Office Systems Tech - Frisco	Frisco	28,757	4,181	50	-	32,988
	Management Development - Plano	Plano	29,373	4,270	50	-	33,693
	Math Lab - Frisco	Frisco	252,905	21,894	5,950	-	280,749
	Mathematics - Frisco	Frisco	841,314	122,326	3,300	-	966,940
	Music - Frisco Nutrition - Frisco	Frisco Frisco	158,848	23,096	3,300 500	-	185,244 49,282
	Video Production - Frisco	Frisco	42,590 136,591	6,192 19,861	83,946	-	240,398
	Office Systems Technology - Plano	Plano	7,190	1,046	459	-	8,695
	Office Provost - Frisco	Frisco	319,834	43,813	153,163	_	516,810
	Philosophy - Frisco	Frisco	85,179	12,385	400	-	97,964
	Photography - Frisco	Frisco			3,500	-	3,500
	Physics - Frisco	Frisco	179,984	24,355	18,600	-	222,939
	Political Science - Frisco	Frisco	362,945	52,772	60,000	-	475,717
CC1431	Psychology - Frisco	Frisco	192,006	27,917	1,425	-	221,348
	Real Estate - Frisco	Frisco	131,823	19,166	1,750	-	152,739
CC1491	Sociology - Frisco	Frisco	85,734	12,465	650	-	98,849

#### Collin County Community College District Leadership Unit Expense Detail Provost, Frisco and Celina Campuses Fiscal Year Ending August 31, 2023

#### **Current Unrestricted Fund**

	Organization	Campus	Salaries	Benefits	Operating	Capital	Total
CC1496 Speech	- Frisco	Frisco	202,022	29,375	1,000	-	232,397
CC1500 Sports	& Recreation - Frisco	Frisco	49,746	7,233	2,400	-	59,379
CC1513 Supply	Chain Management - Frisco	Frisco	71,323	10,371	1,100	-	82,794
CC1538 Visual	& Performing Arts - Frisco	Frisco	-	-	1,100	-	1,100
CC1542 Weeker	nd College	Districtwide	266,863	36,621	12,200	-	315,684
CC1546 Workfo	orce Dean - Frisco	Frisco	392,448	57,403	22,200	-	472,051
CC1552 Writing	g Center - Frisco	Frisco	270,999	13,068	12,500	-	296,567
CC1569 Phi The	eta Kappa - College Funded	Districtwide	-	-	47,658	-	47,658
CC1571 Sigma l	Kappa Delta - College Funded	Districtwide	-	-	6,750	-	6,750
CC1599 Collegi	ate Academies - Frisco	Frisco	87,674	12,836	3,800	-	104,310
CC1601 Library	- Celina	Celina	333,997	33,938	67,500	53,500	488,935
CC1605 Makers	space - Frisco	Frisco	46,035	5,147	28,000	-	79,182
CC1606 Cybers	ecurity Administration - Frisco	Frisco	99,050	14,500	5,240	-	118,790
CC1614 Compu	ter Science - McKinney	McKinney	-	-	240	_	240
CC1615 Compu	ter Science - Wylie	Wylie	29,975	4,359	300	_	34,634
CC1649 Hospita	ality - Wylie	Wylie	-	-	300	-	300
CC1655 Compu	ter Network Technology - Wylie	Wylie	45,645	6,637	-	-	52,282
CC1656 Informa	ation Technology Cisco Certified Network	Wylie	-	-	300	-	300
CC1662 Cybers	ecurity - Plano	Plano	7,316	1,064	-	-	8,380
CC1663 Animat	ion & Game Art - Frisco	Frisco	201,958	29,366	35,150	-	266,474
CC1670 Cloud C	Computing - Plano	Plano	-	-	925	-	925
CC1671 Cloud C	Computing - Frisco	Frisco	65,000	9,451	1,925	-	76,376
CC1687 Executi	ive Dean - Celina	Celina	312,892	42,200	55,575	-	410,667
CC1692 Speech	- Celina	Celina	-	-	425	-	425
CC1694 Biology	y - Celina	Celina	130,693	19,003	59,900	-	209,596
CC1696 Mathen	natics - Celina	Celina	53,361	7,759	1,500	-	62,620
CC1699 Politica	ll Science - Celina	Celina	54,969	7,992	1,350	-	64,311
CC1718 English	ı - Celina	Celina	31,938	4,644	1,325	-	37,907
CC1721 Chemis	stry - Celina	Celina	56,930	8,277	26,175	_	91,382
CC1728 Instruct	tional Office - Celina	Celina	-	-	1,550	-	1,550
CC1729 Associa	ate Dean - Celina	Celina	103,510	15,154	6,800	-	125,464
CC1733 Human	ities - Celina	Celina	-	-	75	_	75
CC1734 Integrat	ted Reading/Writing - Celina	Celina	22,509	3,273	75	_	25,857
CC1735 Develo	pmental Math - Celina	Celina	-	-	225	-	225
CC1736 Philoso	phy - Celina	Celina	17,400	2,530	75	-	20,005
CC1737 Geolog	y - Celina	Celina	-	-	5,300	_	5,300
CC1738 Psycho	logy - Celina	Celina	-	-	100	-	100
CC1739 Econor	nics - Celina	Celina	-	-	1,150	-	1,150
CC1740 History	- Celina	Celina	110,450	16,060	1,350	-	127,860
CC1741 Sociolo	ogy - Celina	Celina	-	-	75	_	75
CC1742 Visual	and Performing Arts - Celina	Celina	-	-	225	-	225
CC1743 Art - C	elina	Celina	-	-	250	-	250
CC1744 Music -	- Celina	Celina	-	-	250	_	250
CC1745 Busines	ss Administration - Celina	Celina	-	-	125	-	125
CC1746 Accoun	nting - Celina	Celina	-	-	125	_	125
CC1747 Enviror	nmental Technology - Celina	Celina	-	-	5,100	-	5,100
CC1756 Educati	ion - Celina	Celina	12,471	1,813	125	-	14,409
CC1761 Writing	g Center/Math Lab/CAA - Celina	Celina	155,215	10,617	10,965	-	176,797
_	for Scholarly and Civic Engagement	Frisco	-	-	14,500	-	14,500
CC1821 Service	Learning - Districtwide	Districtwide			9,300		9,300
Total Current Un	restricted Fund		\$ 14,911,271	\$ 2,056,981	\$ 1,464,722	\$ 146,500	\$ 18,579,474

Organization	Campus		Salaries		Benefits		Operating		Capital		Total
CC1385 Video Production - Frisco	Frisco	\$	52,500	\$		\$	81,557	\$	70,740	\$	204,797
CC1552 Writing Center - Frisco	Frisco		39,456		-		-		-		39,456
CC1663 Animation & Game Art - Frisco	Frisco		-		-		26,400		-		26,400
Total Reserve for Supplemental Requests		\$	91,956	\$		\$	107,957	\$	70,740	\$	270,653
C. IT.		0.1	5 002 225		<b>5</b> 6 001		1 572 (70	-	217.240		10.050.125
Grand Total		\$ 1	5,003,227	\$ 2,0	56,981	_\$_	1,572,679	_\$_	217,240	\$ 1	18,850,127

#### Collin County Community College District Leadership Unit Expense Detail Provost, Technical Campus and Courtyard Center Fiscal Year Ending August 31, 2023

#### **Current Unrestricted Fund**

Coli   Cach   Computer   Aided Denthing - Technical   Technical   Technical   Coli   Automotive & Collision Repair Administration   Technical   Coli   Coli   Automotive & Collision Repair Administration   Technical   Coli		Organization	Campus	Salaries		Benefits	Operating	Capital	Total
CC1075   Automotive & COllision Repair Administration   Technical   C608,0   82,0   82,00   188,4074	CC1003	(CAD) Computer Aided Drafting - Technical	Technical	\$ 143,66	51	\$ 20,887	\$ 23,700	\$ -	\$ 188,248
CC1078 Automative Service Technical   Te	CC1018	Academic Affairs Dean - Technical	Technical	217,98	84	31,712	29,610	-	279,306
CC1086   Biology - Technical   Technical   Technical   127,339   16,917   61,459   . 205,706   CC10186   Empiredial Fephir - Technical   Technical   93,477   13,591   14,350   . 121,418   . 121,41	CC1074	Automotive & Collision Repair Administration	Technical	126,63	31	18,391	13,005	-	158,027
CC1013   Carpentry - Technical   Technical   91,886   13,316   11,950   .   13,635   .   12,1418   .   CC1117   CE - (SAIL) - Seniors Active in Learning   Courtyard   86,187   10,706   12,500   .   103,393   .   CC118   CE - Administrative   Courtyard   93,979   27,318   206,270   .   27,185   .   CC112   CE - Computers & Workforce   Courtyard   331,166   19,057   20,500   .   370,723   .   CC112   CE - Computers & Workforce   Courtyard   331,166   19,057   20,500   .   370,723   .   CC113   CE - Computers & Workforce   Courtyard   37,650   18,560   667,555   .   86,1342   .   CC113   CE - General   Courtyard   48,101   73,6   10,000   .   58,837   .   CC113   CE - General   Courtyard   48,101   73,6   10,000   .   58,837   .   CC113   CE - General   Courtyard   48,101   73,6   10,000   .   58,837   .   CC118   Construction Administration   Districtivide   42,230   20,677   13,200   .   41,4407   .   CC118   Construction Administration   Districtivide   42,230   20,677   13,200   .   144,407   .   CC123   Electrical Engineering Feeh & Biomedical Admin   Technical   10,871   13,385   46,950   .   15,199   .   CC1235   Electrical Engineering Feeh & Biomedical Membra   Technical   10,671   13,328   46,950   .   19,495   .   CC1235   Electrical Engineering Feeh & Biomedical Membra   Technical   10,671   13,328   46,950   .   19,495   .   CC1245   Engineering - Pisno   Pisno   Pisno   15,499   2,254   1,700   .   19,455   .   CC1245   Engineering - Pisno   Pisno   15,499   2,254   1,700   .   19,455   .   CC1245   Engineering - Pisno   Pisno   15,499   2,254   1,700   .   16,700	CC1075	Automotive Service Technician - Technical	Technical	680,76	56	98,258	296,250	9,200	1,084,474
CC1113   Carpentry - Technical   Courtyard   Sol. 187   13,591   14,550   193,939   CC1118   CE - Calministrative   Courtyard   193,597   27,318   206,270   - 427,185   CC1120   CE - Relinicas & Professional Development   Courtyard   327,650   18,546   18,500   - 364,696   CC1120   CE - Computera & Workforce   Courtyard   327,650   18,546   18,500   - 364,696   CC1129   CE - Training Patrness & Trades   Courtyard   48,101   736   10,000   - 58,837   CC1122   CE - General   Courtyard   48,101   736   10,000   - 58,837   CC1126   CE - General   Technical   Technical   14,230   20,677   13,200   - 176,107   CC1125   CE - Centration   Districtivide   142,230   20,677   13,200   - 176,107   CC1125   CE - Centration   Technical   Technical   109,852   13,943   10,200   - 134,905   CC1325   Electrical Featheral   Technical   Technical   109,852   13,943   10,200   - 134,905   CC1235   Electrical Featheral   Technical   Technical   162,751   23,664   54,200   - 246,615   CC1242   Elegenering - Plano   Pla	CC1084	Biology - Technical	Technical	127,33	39	16,917	61,450	-	205,706
CC1118 CF - Administrative	CC1086	Biomedical Repair - Technical	Technical	91,58	36	13,316	31,950	-	136,852
CC1128   CF   Esmissis & Professional Development   Couryard   33,106   19,1057   20,500   - 370,723   CC1126   CF   Computes & Workforce   Couryard   37,650   18,546   18,500   - 36,4696   CC1129   CF   Computes & Workforce   Couryard   178,738   15,060   66,7535   - 36,4696   CC1126   CF   Criming Partners & Trades   Couryard   178,738   15,060   66,7535   - 36,4696   CC1126   CF   Criming Partners & Trades   Couryard   178,738   15,060   66,7535   - 36,4696   CC1126   CF   Criming Partners & Trades   Couryard   18,738   13,060   66,7535   - 36,4696   CC1126   Collision Repair - Technical   Couryard   213,209   31,088   224,1450   7,000   493,347   CC1128   Construction Administration   Districtivide   42,220   20,677   13,200   - 144,407   CC1234   Electrical Engineering Fortch & Biomedical Admin   Technical   7,676   7,676   7,700   133,995   CC1235   Electrical - Technical   Technical   7,676   7,676   7,676   7,676   7,706   7,7	CC1113	Carpentry - Technical	Technical	93,47	77	13,591	14,350	-	121,418
CC1121 CE - Distriess & Professional Development   Courtyard   331,166   19,057   20,500   - 370,723   60,121   EC - Computers & Workforce   Courtyard   178,738   15,600   667,535   - 86,1342   CC1126   CE - General   Courtyard   178,738   15,600   667,535   - 86,1342   CC1126   CE - General   Courtyard   213,809   31,088   241,450   7,000   493,347   CC1166   Collision Repair - Technical   Districtivide   Le 22,300   20,677   13,200   - 176,100   CC1185   Construction Administration   Districtivide   Le 22,300   20,677   13,200   - 144,407   CC1245   Electrical Engineering Tech & Biomedical Admin   Technical   109,852   13,943   10,200   - 133,995   CC1237   Electronic Engineering Tech & Biomedical Admin   Technical   109,852   13,443   10,200   - 133,995   CC1237   Electronic Engineering - Frisco   Frisco   Frisco   15,499   2,244   1,700   - 19,433   CC1242   Engineering - Frisco   Fri	CC1117	CE - (SAIL) - Seniors Active in Learning	Courtyard	86,18	37	10,706	12,500	-	109,393
CC1122   CE - Computers & Workforce   Courtyard   37,650   18,546   18,500   364,696   CC1129   CE - Training Partners & Turdes   Courtyard   48,101   736   10,000   5,8837   CC1132   CE - General   Courtyard   48,101   736   10,000   5,8837   CC1134   Construction Administration   Districtivide   142,230   20,677   13,200   176,107   CC1185   Construction Lab - Technical   Technical   98,836   14,371   31,200   176,107   CC1185   Construction Lab - Technical   Technical   98,836   14,371   31,200   133,995   CC1235   Electrical Engineering Flech & Biomedical Admin   Technical   19,671   13,328   46,950   151,949   CC1235   Electrical Engineering Flech & Construction   Panno   Panno	CC1118	CE - Administrative	Courtyard	193,59	97	27,318	206,270	-	427,185
CC1122   CE - Training Partners & Trades   Courtyard   178,738   15,009   667,535   - 861,342   CC1166   Cellision Repair - Technical   Technical   213,809   31,008   241,450   7,000   493,347   CC1164   Construction Administration   Districtivide   142,230   20,677   13,200   - 144,407   CC1234   Electrical Technical   Technical   98,836   14,371   31,200   - 144,407   CC1234   Electrical Technical   Technical   109,882   13,943   10,200   - 133,995   CC1235   Electronic Engineering Technology - Technical   Technical   162,751   23,664   54,200   - 240,615   CC1234   Electrical Technical   Technical   Technical   162,751   23,664   54,200   - 240,615   CC1240   Engineering - Frisco   Frisco   Frisco   Frisco   Frisco   CC1240   Engineering - Frisco   Frisco   Frisco   CC1245   Engineering - Frisco   Plano   Plano   71,963   10,463   1,800   - 84,226   CC1245   Engineering - Frisco   Districtivide   429,047   C2,814   12,57,413   - 1,749,274   CC1234   Editing Ventilation Air Conditioning (HVAC)   Technical   Technical   G5,000   9,451   34,200   - 165,529   CC1234   Harding Ventilation Air Conditioning (HVAC)   Technical   Technical   CC1341   Industrial Automation   Technical   Technical   245,036   26,040   195,000   - 165,529   CC1244   HVAC & Welding Administration   Technical   CC1343   Welding - Technical   Technical   Technica	CC1120	CE - Business & Professional Development	Courtyard	331,16	56	19,057	20,500	-	370,723
CC1132   CF - General   Courtyard   48,101   736   10,000   58,837	CC1121	CE - Computers & Workforce	Courtyard	327,65	50	18,546	18,500	-	364,696
CC1184 Construction Administration   Technical   142,230   20,677   13,200   - 176,107   CC1185   Construction Lab - Technical   Technical   198,836   14,371   31,200   - 176,107   CC1235   Electrical Engineering Tech & Biomedical Admin   Technical   198,852   13,943   10,200   - 133,995   CC1235   Electrical Technical   Technical   16,751   23,664   54,200   - 240,615   CC1235   Electrical Technical   Technical   16,751   23,664   54,200   - 240,615   CC1246   Engineering Technology - Technical   Technical   16,751   23,664   54,200   - 240,615   CC1246   Engineering - Frisco   Frisco   Frisco   Frisco   Frisco   15,499   2,254   1,700   - 19,453   CC1242   Engineering - Frisco   Frisco   Frisco   Frisco   15,499   2,254   1,700   - 19,453   CC1245   Engineering - Frisco   Technical   Technical   1,6700   - 16,700   - 16,700   CC1285   Facilities Management - Technical   Technical   448,883   65,122   135,700   - 649,705   CC1249   HVAC & Welding Administration   Technical   133,876   19,453   10,200   - 103,520   CC1240   HVAC & Welding Administration   Technical   245,036   26,040   25,000   31,000   427,076   CC1341   Industrial Automathia   Technical   245,036   26,040   25,000   31,000   427,076   CC1343   Welding - Technical   Technical   Technical   325,201   44,802   196,220   - 108,651   CC1343   Welding - Technical   Technical   Technical   33,833   33,578   49,000   - 18,510   CC1343   Welding - Technical   Technical   Technical   49,818   60,289   11,500   - 25,8298   CC1559   CE - Corporate College   Courtyard   25,000   - 30,0550   - 32,0550   - 33,055   CC1560   CE - Corporate College   Courtyard   25,000   - 10,000   -	CC1129	CE - Training Partners & Trades	Courtyard	178,73	38	15,069	667,535	-	861,342
CC1184   Construction Administration	CC1132	CE - General	Courtyard	48,10	)1	736	10,000	-	58,837
CC1234   Electrical Engineering Tech & Biomedical Admin   Technical   198,836   14,371   31,200   . 133,995   CC1235   Electrical Engineering Technical   Technical   198,852   13,943   10,200   . 151,949   CC1237   Electrical Technical   Technical   162,751   23,664   54,200   . 240,615   CC1240   Engineering Technology - Technical   Technical   162,751   23,664   54,200   . 240,615   CC1240   Engineering Fenhology - Technical   Technical   162,751   23,664   54,200   . 240,615   CC1242   Engineering - Plano   Plano   71,963   10,463   1,800   . 84,226   CC1245   Facilities Management - Technical   Technical   16,700	CC1166	Collision Repair - Technical	Technical	213,80	)9	31,088	241,450	7,000	493,347
CC1234   Electrical - Technical   Technical   Technical   19.671   13.328   46.950   - 151,949   CC1237   Electronical Fechnical   Technical   Technical   162,751   23.664   54,200   - 240,615   CC1240   Engineering Frisco   Frisco   Frisco   Frisco   15.499   2,254   1,700   - 19,453   CC1242   Engineering - Frisco   Plano   Tl.,963   10,463   1,800   - 84,226   CC1255   Facilities Management - Technical   Technical   -   -   16,700   - 16,700   CC1285   Facilities Management   Districtivide   429,047   62,814   1,257,1413   - 1,749,274   CC1293   Heating Ventilation Air Conditioning (HVAC)   Technical   448,883   65,122   135,700   - 649,705   CC1294   HVAC & Welding Administration   Technical   133,876   19,453   10,200   - 163,529   CC1311   Industrial Automation   Technical   245,036   26,040   125,000   31,000   427,076   CC1341   Industrial Automation   Technical   245,036   26,040   125,000   31,000   427,076   CC1341   Humbing - Technical   Technical   303,201   448,020   - 163,529   CC1417   Plumbing - Technical   Technical   Technical   313,3876   146,200   - 153,161   CC1343   Welding - Technical   Technical   Technical   419,818   60,289   142,215   - 622,322   CC1455   Welfore Dean - Technical   Technical   419,818   60,289   142,215   - 622,322   CC1559   CC - Corporate College   Courty and   283,317   41,198   10,000   - 339,515   CC1560   CC - Corporate College   Courty and   283,317   41,198   10,000   - 339,515   CC1560   CC - Corporate College   Courty and   25,000   - 300,650   323,650   CC1646   Education - Technical   Technical   40,357   3,876   9,200   - 53,42   CC1646   Education - Technical   Technical   40,357   3,876   9,200   - 53,338   CC1664   Education - Technical   Technical   40,357   3,876   9,200   - 53,338   CC1664   Education - Technical   Technical   6,219   905   5,000   - 5,000   CC1640   Education - Technical   Technical   6,219   905   5,000   - 5,000   CC1640   Education - Technical   Technical   Technical   6,219   905   5,000   - 5,000   CC1643   Education - Tech	CC1184	Construction Administration	Districtwide	142,23	30	20,677	13,200	-	176,107
CC1235   Electrical Technical   Technical   162,751   23,664   54,200   240,615	CC1185	Construction Lab - Technical	Technical	98,83	36	14,371	31,200	-	144,407
CC1242   Engineering Technology - Technical   Technical   162.751   23.664   54.200   - 240.615   CC1242   Engineering - Frisco   Frisco   Tis.499   2.254   1,700   - 19.453   1.963   1.800   - 84.226   CC1255   Facilities Management - Technical   Technica	CC1234	Electrical Engineering Tech & Biomedical Admin	Technical	109,85	52	13,943	10,200	-	133,995
CC1240   Engineering - Pisco   Frisco   Frisco   Technical   Tec	CC1235	Electrical - Technical	Technical	91,67	71	13,328	46,950	-	151,949
CC1242   Engineering - Plano   Plano   T1,963   10,463   1,800   - 84,226	CC1237	Electronic Engineering Technology - Technical	Technical	162,75	51	23,664	54,200	-	240,615
CC1255   Facilities Management - Technical   Technical   Technical   429,047   62,814   1,257,413   - 1,749,274	CC1240	Engineering - Frisco	Frisco	15,49	99	2,254	1,700	-	19,453
CC1285   Grants Management	CC1242	Engineering - Plano	Plano	71,96	53	10,463	1,800	-	84,226
CC1293   Heating Ventilation Air Conditioning (HVAC)   Technical   448,883   65,122   135,700   - 649,705   CC1294   HVAC & Welding Administration   Technical   133,876   19,453   10,200   - 163,529   CC1311   Industrial Automation   Technical   65,000   9,451   34,200   - 108,651   CC1346   Library - Technical & Courtyard Campuses   Technical   245,036   26,040   125,000   31,000   427,076   CC1387   Office Provost - Technical & Courtyard Campuses   Technical   325,201   44,802   196,220   - 566,223   CC1417   Plumbing - Technical   Technical   Technical   610,738   83,365   431,450   - 1,130,553   CC1549   Workforce Dean - Technical   Technical   Technical   149,818   60,289   142,215   - 622,322   CC1559   CE - Corporate College Administration   Courtyard   223,138   23,660   11,500   - 288,298   CC1559   CE - Corporate College Administration   Courtyard   288,317   41,198   10,000   - 339,515   CC1560   CE - Corporate College   Courtyard   25,000   - 300,650   - 325,650   CC1590   Construction Management - Technical   Technical   366,839   53,338   117,200   - 537,377   CC1596   Instructional Office - Collin Technical Campus   Technical   40,357   5,876   9,200   - 53,433   CC1598   Associate Dean - Collin Technical Campus   Technical   6,219   905   7,124   CC1616   Education - Technical   Technical   Technical   6,219   905   7,124   CC1612   Engineering Field of Study - Wylie   12,134   1,765   7,700   - 21,599   CC1624   Speech - Technical   Technical   Technical   5,2008   7,562   14,050   - 73,620   CC1624   Speech - Technical   Technical   Technical   5,2008   7,562   14,050   - 73,620   CC1624   Speech - Technical   Technical   Technical   6,219   905   500   - 73,620   CC1624   Speech - Technical   Technical   Technical   6,219   905   500   - 73,620   CC1624   Speech - Technical   Technical   Technical   14,1750   20,611   1,000   - 16,341   CC1634   Seconomics - Technical   Technical   Technical   14,1750   20,611   1,000   - 16,341   CC1634   Seconomics - Technical   Technical   Te	CC1255	Facilities Management - Technical	Technical		-	-	16,700	-	16,700
CC1294 HVAC & Welding Administration   Technical   133,876   19.453   10.200   - 163,529	CC1285	Grants Management	Districtwide	429,04	47	62,814	1,257,413	-	1,749,274
CC1311   Industrial Automation   Technical   CC1346   Library - Technical   CC1347	CC1293	Heating Ventilation Air Conditioning (HVAC)	Technical	448,88	33	65,122	135,700	-	649,705
CC1346   Library - Technical   Technical   Z45,036   Z6,040   125,000   31,000   427,076   CC1387   Office Provost - Technical & Courtyard Campuses   Technical   325,201   44,802   196,220   - 566,223   C1417   Plumbing - Technical   Technical   610,738   88,365   431,450   - 1,130,553   CC1549   Workforce Dean - Technical   Technical   Technical   419,818   60,289   142,215   - 622,322   CC1555   Writing Center/Math Lab/CAA - Technical   Technical   223,138   32,660   11,500   - 288,298   CC1559   CE - Corporate College Admininstration   Courtyard   223,138   32,660   11,500   - 339,515   CC1560   CE - Corporate College   Courtyard   25,000   - 300,650   - 325,650   C1590   Construction Management - Technical   Technical   366,839   53,338   117,200   - 537,377   CC1596   Instructional Office - Collin Technical Campus   Technical   40,357   5,876   9,200   - 55,433   CC1598   Associate Dean - Collin Technical Campus   Technical   166,282   15,560   3,500   - 125,343   CC1598   Engineering/Engineering Field of Study - Technical   Technical   52,008   7,562   14,050   - 7,124   CC1619   Engineering/Engineering Field of Study - Velnical   Technical   52,008   7,562   14,050   - 73,620   CC1620   Engineering/Engineering Field of Study - Wylie   Wylie   12,134   1,765   7,700   - 21,599   CC1622   English - Technical   Technical   Technical   5000   - 500   CC1636   Psychology - Technical   Technical   Technical   5000   - 5000   CC1636   Psychology - Technical   Technical   Technical   5,000   - 5,000   CC1636   Psychology - Technical   Technical   Technical   5,000   - 5,000   CC1636   Psychology - Technical   Technical   Technical   5,000   - 5,000   CC1636   Psychology - Technical   Technical   Technical   5,000   - 5,000   CC1636   Psychology - Technical   Technical   Technical   5,000   - 5,000   CC1636   Psychology - Technical   Technical   Technical   Technical   141,750   20,111   1,000   - 163,361   CC1641   Hinstory - Technical   Technical   Technical   Technic	CC1294	HVAC & Welding Administration	Technical	133,87	76	19,453	10,200	-	163,529
CC1387 Office Provost - Technical & Courtyard Campuses   Technical   325,201   44,802   196,220   - 566,223   CC1417 Plumbing - Technical   Technical   93,383   13,578   46,200   - 133,161   CC1543   Workforce Dean - Technical   Technical   419,818   60,289   142,215   - 622,322   CC1555   Wirting Center/Math Lab/CAA - Technical   Technical   223,138   23,660   11,500   - 258,298   CC1555   CE - Corporate College Administration   Courtyard   25,000   - 300,650   - 325,650   CC1590   Construction Management - Technical   Technical   366,839   53,338   117,200   - 537,377   CC1560   CE - Corporate College   Courtyard   25,000   - 300,650   - 325,650   CC1590   Construction Management - Technical   Technical   40,357   5,876   9,200   - 55,433   CC1590   Associate Dean - Collin Technical Campus   Technical   40,357   5,876   9,200   - 55,433   CC1616   Education - Technical   Technical   Technical   62,19   905   - 125,342   CC1616   Education - Technical   Technical   Technical   52,008   7,562   14,050   - 73,620   CC1620   Engineering/Engineering Field of Study - Vylie   Wylie   12,134   1,765   7,700   - 21,599   CC1622   English - Technical   Technical   Technical   52,008   49,982   2,200   - 395,938   CC1624   Mathematics - Technical   Technical   Technical   - 50,000   - 50,000   CC1626   Mathematics - Technical   Technical   Technical   - 50,000   - 75,936   CC1636   Psychology - Technical   Technical   Technical   - 50,000   - 76,020   CC1636   Psychology - Technical   Technical   Technical   - 50,000   - 76,020   CC1636   Psychology - Technical   Technical   Technical   Technical   6,219   905   500   - 76,020   CC1636   Psychology - Technical   Technical   Technical   - 50,000   - 50,000   CC1636   Psychology - Technical   Technical   Technical   - 50,000   - 50,000   CC1636   Psychology - Technical   Technical   Technical   - 50,000   - 50,000   CC1636   Psychology - Technical   Te	CC1311	Industrial Automation	Technical	65,00	00	9,451	34,200	-	108,651
CC1417   Plumbing - Technical   Technical   93,383   13,578   46,200   - 153,161   CC1543   Welding - Technical   Technical   G10,738   88,365   431,450   - 1,130,553   CC1549   Workforce Dean - Technical   Technical   419,818   60,289   142,215   - 622,322   CC1555   Writing Center/Math Lab/CAA - Technical   Technical   223,138   23,660   11,500   - 258,298   CC1559   CE - Corporate College Admininstration   Courtyard   288,317   41,198   10,000   - 339,515   CC1560   CE - Corporate College   Courtyard   25,000   - 300,650   - 325,650   CC1590   Construction Management - Technical   Technical   366,839   53,338   117,200   - 537,377   CC1596   Instructional Office - Collin Technical Campus   Technical   40,357   5,876   9,200   - 55,433   CC1599   Associate Dean - Collin Technical Campus   Technical   6,219   905     7,124   CC1619   Engineering/Engineering Field of Study - Technical   52,008   7,562   14,050   - 73,620   CC1620   Engineering/Engineering Field of Study - Wylie   12,134   1,765   7,700   - 21,599   CC1622   Engish - Technical   Technical   Technical   343,756   49,982   2,200   - 395,938   CC1624   Speech - Technical   Technical   Technical   5,000   - 5,000   CC1626   Mathematics - Technical   Technical   Technical   5,000   - 5,000   CC1636   Physics - Technical   Technical   Technical   5,000   - 5,000   CC1636   Physics - Technical   Technical   Technical   5,000   - 5,000   CC1636   Physics - Technical   Technical   Technical   5,000   - 5,000   CC1636   Physics - Technical   Technical   Technical   141,750   20,611   1,000   - 163,361   CC164   Political Science - Technical   Technical   141,750   20,611   1,000   - 163,361   CC164   Political Science - Technical   Technical   14,550   2,661   1,000   - 163,361   CC164   Political Science - Technical   Technical   14,550   2,661   1,000   - 163,361   CC164   Political Science - Technical   Technical   14,550   2,661   1,000   - 163,361   CC164   Political Science - Technical   Technical   14,550   2,661	CC1346	Library - Technical	Technical	245,03	36	26,040	125,000	31,000	427,076
CC1543   Welding - Technical   Technical   Technical   419,818   60,289   142,215   - 622,322	CC1387	Office Provost - Technical & Courtyard Campuses	Technical	325,20	01	44,802	196,220	-	566,223
CC1549   Workforce Dean - Technical   Technical   419,818   60,289   142,215   - 622,322	CC1417	Plumbing - Technical	Technical	93,38	33	13,578	46,200	-	153,161
CC1555   Writing Center/Math Lab/CAA - Technical   Technical   223,138   23,660   11,500   - 258,298     CC1590   CE - Corporate College   Courtyard   288,317   41,198   10,000   - 339,515     CC1560   CE - Corporate College   Courtyard   25,000   - 300,650   - 325,650     CC1590   Construction Management - Technical   Technical   366,839   53,338   117,200   - 537,377     CC1596   Instructional Office - Collin Technical Campus   Technical   40,357   5,876   9,200   - 55,433     CC1598   Associate Dean - Collin Technical Campus   Technical   106,282   15,560   3,500   - 125,342     CC1616   Education - Technical Campus   Technical   6,219   905   -	CC1543	Welding - Technical	Technical	610,73	38	88,365	431,450	-	1,130,553
CC1559   CE - Corporate College Admininstration   Courtyard   288,317   41,198   10,000   - 339,515	CC1549	Workforce Dean - Technical	Technical	419,81	18	60,289	142,215	-	622,322
CC1560   CE - Corporate College   Courtyard   25,000   - 300,650   - 325,650   CC1590   Construction Management - Technical   Technical   366,839   53,338   117,200   - 537,377   CC1596   Instructional Office - Collin Technical Campus   Technical   40,357   5,876   9,200   - 55,433   CC1598   Associate Dean - Collin Technical Campus   Technical   106,282   15,560   3,500   - 125,342   CC1616   Education - Technical   Technical   Technical   6,219   905     7,124   CC1619   Engineering/Engineering Field of Study - Technical   Technical   52,008   7,562   14,050   - 73,620   CC1620   Engineering/Engineering Field of Study - Wylie   Wylie   12,134   1,765   7,700   - 21,599   CC1622   English - Technical   Technical   Technical   343,756   49,982   2,200   - 395,938   CC1624   Speech - Technical   Technical   Technical   500   - 500   CC1626   Mathematics - Technical   Technical   Technical   5,000   - 5,000   CC1634   Geology - Technical   Technical   Technical   5,000   - 5,000   CC1635   Physics - Technical   Technical   Technical   5,000   - 5,000   CC1636   Psychology - Technical   Technical   Technical   6,219   905   500   - 7,624   CC1638   Economics - Technical   Technical   Technical   141,750   20,611   1,000   - 163,361   CC1643   Political Science - Technical   Technical   Technical   73,017   10,617   500   - 84,134   CC1661   History - Technical   Technical   Technical   73,017   10,617   500   - 84,134   CC1660   Interior / Commercial Design - Technical   Technical   15,553   2,261   -   - 17,814   CC1660   Interior / Commercial Design - Technical   Technical   15,553   2,261   -   -   17,814   CC1660   Interior / Commercial Design - Technical   Technical   15,553   2,261   -   -   17,814   CC1662   CC1765   Developmental Math - Technical   Technical   Technical   15,553   2,261   -   -   17,814   CC1662   CC1765   Developmental Math - Technical   Technical   Technical   16,466   2,394   -   -   18,860   CC1820   Safety - Technical   Technical   Technical   16,466   2,394   -	CC1555	Writing Center/Math Lab/CAA - Technical	Technical	223,13	38	23,660	11,500	-	258,298
CC1590   Construction Management - Technical   Technical   366,839   53,338   117,200   - 537,377   CC1596   Instructional Office - Collin Technical Campus   Technical   40,357   5,876   9,200   - 55,433   CC1598   Associate Dean - Collin Technical Campus   Technical   106,282   15,560   3,500   - 125,342   CC1616   Education - Technical   Technical   Technical   6,219   905   - 7,124   CC1619   Engineering/Engineering Field of Study - Technical   Technical   52,008   7,562   14,050   - 73,620   CC1620   Engineering/Engineering Field of Study - Wylie   Wylie   12,134   1,765   7,700   - 21,599   CC1622   English - Technical   Technical   Technical   343,756   49,982   2,200   - 395,938   CC1624   Speech - Technical   Technical   Technical   500   - 500   CC1626   Mathematics - Technical   Technical   Technical   5,000   - 75,936   CC1626   Mathematics - Technical   Technical   Technical   5,000   - 75,936   CC1636   Psychology - Technical   Technical   Technical   5,000   - 5,000   CC1636   Psychology - Technical   Technical   Technical   5,000   - 7,624   CC1638   Economics - Technical   Technical   31,105   4,523   500   - 36,128   CC1641   History - Technical   Technical   Technical   141,750   20,611   1,000   - 163,361   CC1641   Political Science - Technical   Technical   15,553   2,261     17,814   CC1660   Interior / Commercial Design - Technical   Technical   15,553   2,261     17,814   CC1660   Interior / Commercial Design - Technical   Technical   15,553   2,261     17,814   CC1667   Welding Art - Technical   Technical   Technical   15,553   2,261     17,814   CC1660   Interior / Commercial Design - Technical   Technical   15,553   2,261     17,814   CC1660   Interior / Commercial Design - Technical   Technical   15,553   2,261     17,814   CC1660   Interior / Commercial Design - Technical   Technical   15,553   2,261     59,450   - 59,450   CC1765   Developmental Math - Technical   Technical   16,466   2,394   -   -   14,350   CC1860   CC18	CC1559	CE - Corporate College Admininstration	Courtyard	288,31	17	41,198	10,000	-	339,515
CC1596   Instructional Office - Collin Technical Campus   Technical   40,357   5,876   9,200   - 55,433     CC1598   Associate Dean - Collin Technical Campus   Technical   106,282   15,560   3,500   - 125,342     CC1616   Education - Technical   Technical   Technical   52,008   7,562   14,050   - 7,124     CC1619   Engineering/Engineering Field of Study - Technical   Technical   52,008   7,562   14,050   - 73,620     CC1620   Engineering/Engineering Field of Study - Wylie   Wylie   12,134   1,765   7,700   - 21,599     CC1622   English - Technical   Technical   Technical   343,756   49,982   2,200   - 395,938     CC1624   Speech - Technical   Technical   Technical   65,860   9,576   500   - 500     CC1626   Mathematics - Technical   Technical   65,860   9,576   500   - 75,936     CC1634   Geology - Technical   Technical   Technical   5,000   - 5,000     CC1635   Physics - Technical   Technical   5,000   - 5,000     CC1636   Psychology - Technical   Technical   6,219   905   500   - 7,624     CC1638   Economics - Technical   Technical   31,105   4,523   500   - 36,128     CC1641   History - Technical   Technical   11,750   20,611   1,000   - 163,361     CC1643   Political Science - Technical   Technical   14,750   20,611   1,000   - 163,361     CC1643   Political Science - Technical   Technical   15,553   2,261     17,814     CC1660   Interior / Commercial Design - Technical   Technical   15,553   2,261   -   -   17,814     CC1661   Interior / Commercial Design - Technical   Technical   15,553   2,261   -   -   17,814     CC1662   Developmental Math - Technical   Technical   16,466   2,394   -   -   18,860     CC1722   CE - Enrichment & Youth Programming   Courtyard   132,039   11,928   60,500   -   204,467     CC1820   Safety - Technical   Technical   Technical   16,466   2,394   -   -   14,350   -   14,350     CC1820   Safety - Technical   Technical   Technical   16,466   2,394   -   -   -   14,350   -   14,350     CC1820   Safety - Technical   Technical   Technical   16,466   2,394   -   -	CC1560	CE - Corporate College	Courtyard	25,00	00	-	300,650	-	325,650
CC1598         Associate Dean - Collin Technical Campus         Technical         106,282         15,560         3,500         -         125,342           CC1616         Education - Technical         Technical         6,219         905         -         -         7,124           CC1619         Engineering/Engineering Field of Study - Wylie         Technical         52,008         7,562         14,050         -         73,620           CC1620         Engineering/Engineering Field of Study - Wylie         Wylie         12,134         1,765         7,700         -         21,599           CC1622         English - Technical         Technical         343,756         49,982         2,200         -         395,938           CC1624         Speech - Technical         Technical         -         -         500         -         500           CC1624         Geology - Technical         Technical         -         -         5,000         -         75,936           CC1634         Geology - Technical         Technical         -         -         5,000         -         5,000           CC1635         Physics - Technical         Technical         6,219         905         500         -         7,624           CC1636	CC1590	Construction Management - Technical	Technical	366,83	39	53,338	117,200	-	537,377
CC1616         Education - Technical         Technical         6,219         905         -         -         7,124           CC1619         Engineering/Engineering Field of Study - Technical         Technical         52,008         7,562         14,050         -         73,620           CC1620         Engineering/Engineering Field of Study - Wylie         Wylie         12,134         1,765         7,700         -         21,599           CC1622         English - Technical         Technical         343,756         49,982         2,200         -         395,938           CC1624         Speech - Technical         Technical         -         -         500         -         500           CC1624         Speech - Technical         Technical         -         -         500         -         75,936           CC1634         Geology - Technical         Technical         -         -         5,000         -         5,000           CC1635         Physics - Technical         Technical         -         -         5,000         -         5,000           CC1636         Psychology - Technical         Technical         6,219         905         500         -         7,624           CC1636         Psychology - Tech	CC1596	Instructional Office - Collin Technical Campus	Technical	40,35	57	5,876	9,200	-	55,433
CC1619         Engineering/Engineering Field of Study - Technical         Technical         52,008         7,562         14,050         -         73,620           CC1620         Engineering/Engineering Field of Study - Wylie         Wylie         12,134         1,765         7,700         -         21,599           CC1622         English - Technical         Technical         343,756         49,982         2,200         -         395,938           CC1624         Speech - Technical         Technical         -         -         500         -         500           CC1626         Mathematics - Technical         Technical         -         -         500         -         75,936           CC1634         Geology - Technical         Technical         -         -         5,000         -         5,000           CC1635         Physics - Technical         Technical         -         -         5,000         -         5,000           CC1636         Psychology - Technical         Technical         6,219         905         500         -         7,624           CC1638         Economics - Technical         Technical         141,750         20,611         1,000         -         163,361           CC1641         H	CC1598	Associate Dean - Collin Technical Campus	Technical	106,28	32		3,500	-	125,342
CC1620         Engineering/Engineering Field of Study - Wylie         Wylie         12,134         1,765         7,700         -         21,599           CC1622         English - Technical         Technical         343,756         49,982         2,200         -         395,938           CC1624         Speech - Technical         Technical         -         -         500         -         500           CC1626         Mathematics - Technical         Technical         -         -         500         -         75,936           CC1634         Geology - Technical         Technical         -         -         5,000         -         5,000           CC1635         Physics - Technical         Technical         -         -         5,000         -         5,000           CC1636         Psychology - Technical         Technical         6,219         905         500         -         7,624           CC1638         Economics - Technical         Technical         31,105         4,523         500         -         36,128           CC1641         History - Technical         Technical         141,750         20,611         1,000         -         163,361           CC1643         Political Science - Technical	CC1616	Education - Technical	Technical	6,21	19	905	-	-	7,124
CC1622         English - Technical         Technical         343,756         49,982         2,200         -         395,938           CC1624         Speech - Technical         Technical         -         -         500         -         500           CC1626         Mathematics - Technical         Technical         65,860         9,576         500         -         75,936           CC1634         Geology - Technical         Technical         -         -         5,000         -         5,000           CC1635         Physics - Technical         Technical         -         -         5,000         -         5,000           CC1636         Psychology - Technical         Technical         6,219         905         500         -         7,624           CC1636         Economics - Technical         Technical         31,105         4,523         500         -         36,128           CC1641         History - Technical         Technical         141,750         20,611         1,000         -         163,361           CC1643         Political Science - Technical         Technical         73,017         10,617         500         -         84,134           CC1651         Business Administration - Technical	CC1619	Engineering/Engineering Field of Study - Technical	Technical	52,00	98	7,562	14,050	-	73,620
CC1624         Speech - Technical         Technical         -         -         500         -         500           CC1626         Mathematics - Technical         Technical         65,860         9,576         500         -         75,936           CC1634         Geology - Technical         Technical         -         -         5,000         -         5,000           CC1635         Physics - Technical         Technical         -         -         5,000         -         5,000           CC1636         Psychology - Technical         Technical         6,219         905         500         -         7,624           CC1638         Economics - Technical         Technical         31,105         4,523         500         -         36,128           CC1641         History - Technical         Technical         141,750         20,611         1,000         -         163,361           CC1643         Political Science - Technical         Technical         73,017         10,617         500         -         84,134           CC1651         Business Administration - Technical         Technical         15,553         2,261         -         -         -         17,814           CC1660         Welding Art	CC1620	Engineering/Engineering Field of Study - Wylie	Wylie	12,13	34	1,765	7,700	-	21,599
CC1626         Mathematics - Technical         Technical         65,860         9,576         500         -         75,936           CC1634         Geology - Technical         Technical         -         -         5,000         -         5,000           CC1635         Physics - Technical         Technical         -         -         5,000         -         5,000           CC1636         Psychology - Technical         Technical         6,219         905         500         -         7,624           CC1638         Economics - Technical         Technical         31,105         4,523         500         -         36,128           CC1641         History - Technical         Technical         141,750         20,611         1,000         -         163,361           CC1643         Political Science - Technical         Technical         73,017         10,617         500         -         84,134           CC1651         Business Administration - Technical         Technical         15,553         2,261         -         -         17,814           CC1660         Interior / Commercial Design - Technical         Technical         -         -         59,450         -         59,450           CC1722         CE	CC1622	English - Technical	Technical	343,75	56	49,982	2,200	-	395,938
CC1634         Geology - Technical         Technical         -         -         5,000         -         5,000           CC1635         Physics - Technical         Technical         -         -         5,000         -         5,000           CC1636         Psychology - Technical         Technical         6,219         905         500         -         7,624           CC1638         Economics - Technical         Technical         31,105         4,523         500         -         36,128           CC1641         History - Technical         Technical         141,750         20,611         1,000         -         163,361           CC1643         Political Science - Technical         Technical         73,017         10,617         500         -         84,134           CC1651         Business Administration - Technical         Technical         15,553         2,261         -         -         17,814           CC1660         Interior / Commercial Design - Technical         Technical         91,586         13,316         13,411         -         118,313           CC1667         Welding Art - Technical         Technical         -         -         59,450         -         59,450           CC1722 <t< td=""><td>CC1624</td><td>Speech - Technical</td><td></td><td></td><td>-</td><td>-</td><td></td><td>-</td><td></td></t<>	CC1624	Speech - Technical			-	-		-	
CC1635         Physics - Technical         Technical         -         -         5,000         -         5,000           CC1636         Psychology - Technical         Technical         6,219         905         500         -         7,624           CC1638         Economics - Technical         Technical         31,105         4,523         500         -         36,128           CC1641         History - Technical         Technical         141,750         20,611         1,000         -         163,361           CC1643         Political Science - Technical         Technical         73,017         10,617         500         -         84,134           CC1651         Business Administration - Technical         Technical         15,553         2,261         -         -         17,814           CC1660         Interior / Commercial Design - Technical         Technical         91,586         13,316         13,411         -         118,313           CC1672         Welding Art - Technical         Technical         -         -         59,450         -         59,450           CC1722         CE - Enrichment & Youth Programming         Courtyard         132,039         11,928         60,500         -         204,467	CC1626	Mathematics - Technical	Technical	65,86	50	9,576	500	-	75,936
CC1636         Psychology - Technical         Technical         6,219         905         500         -         7,624           CC1638         Economics - Technical         Technical         31,105         4,523         500         -         36,128           CC1641         History - Technical         Technical         141,750         20,611         1,000         -         163,361           CC1643         Political Science - Technical         Technical         73,017         10,617         500         -         84,134           CC1651         Business Administration - Technical         Technical         15,553         2,261         -         -         17,814           CC1660         Interior / Commercial Design - Technical         Technical         91,586         13,316         13,411         -         118,313           CC1667         Welding Art - Technical         Technical         -         -         59,450         -         59,450           CC1722         CE - Enrichment & Youth Programming         Courtyard         132,039         11,928         60,500         -         204,467           CC1765         Developmental Math - Technical         Technical         16,466         2,394         -         -         - <td< td=""><td>CC1634</td><td>Geology - Technical</td><td>Technical</td><td></td><td>-</td><td>-</td><td>5,000</td><td>-</td><td>5,000</td></td<>	CC1634	Geology - Technical	Technical		-	-	5,000	-	5,000
CC1638         Economics - Technical         Technical         31,105         4,523         500         -         36,128           CC1641         History - Technical         Technical         141,750         20,611         1,000         -         163,361           CC1643         Political Science - Technical         Technical         73,017         10,617         500         -         84,134           CC1651         Business Administration - Technical         Technical         15,553         2,261         -         -         17,814           CC1660         Interior / Commercial Design - Technical         Technical         91,586         13,316         13,411         -         118,313           CC1667         Welding Art - Technical         Technical         -         -         59,450         -         59,450           CC1722         CE - Enrichment & Youth Programming         Courtyard         132,039         11,928         60,500         -         204,467           CC1765         Developmental Math - Technical         Technical         16,466         2,394         -         -         -         18,860           CC1820         Safety - Technical         Technical         -         -         14,350         -         14,35	CC1635	Physics - Technical			-			-	5,000
CC1641         History - Technical         Technical         141,750         20,611         1,000         -         163,361           CC1643         Political Science - Technical         Technical         73,017         10,617         500         -         84,134           CC1651         Business Administration - Technical         Technical         15,553         2,261         -         -         17,814           CC1660         Interior / Commercial Design - Technical         Technical         91,586         13,316         13,411         -         118,313           CC1667         Welding Art - Technical         Technical         -         -         59,450         -         59,450           CC1722         CE - Enrichment & Youth Programming         Courtyard         132,039         11,928         60,500         -         204,467           CC1765         Developmental Math - Technical         Technical         16,466         2,394         -         -         -         18,860           CC1820         Safety - Technical         Technical         -         -         -         14,350         -         14,350	CC1636	Psychology - Technical	Technical	6,21	19	905	500	-	7,624
CC1643         Political Science - Technical         Technical         73,017         10,617         500         -         84,134           CC1651         Business Administration - Technical         Technical         15,553         2,261         -         -         17,814           CC1660         Interior / Commercial Design - Technical         Technical         91,586         13,316         13,411         -         118,313           CC1667         Welding Art - Technical         Technical         -         -         59,450         -         59,450           CC1722         CE - Enrichment & Youth Programming         Courtyard         132,039         11,928         60,500         -         204,467           CC1765         Developmental Math - Technical         Technical         16,466         2,394         -         -         18,860           CC1820         Safety - Technical         Technical         -         -         14,350         -         14,350	CC1638	Economics - Technical	Technical	31,10	)5	4,523	500	-	36,128
CC1651         Business Administration - Technical         Technical         15,553         2,261         -         -         17,814           CC1660         Interior / Commercial Design - Technical         Technical         91,586         13,316         13,411         -         118,313           CC1667         Welding Art - Technical         Technical         -         -         59,450         -         59,450           CC1722         CE - Enrichment & Youth Programming         Courtyard         132,039         11,928         60,500         -         204,467           CC1765         Developmental Math - Technical         Technical         16,466         2,394         -         -         18,860           CC1820         Safety - Technical         Technical         -         -         14,350         -         14,350	CC1641	History - Technical	Technical	141,75	50	20,611		-	163,361
CC1660         Interior / Commercial Design - Technical         Technical         91,586         13,316         13,411         -         118,313           CC1667         Welding Art - Technical         Technical         -         -         59,450         -         59,450           CC1722         CE - Enrichment & Youth Programming         Courtyard         132,039         11,928         60,500         -         204,467           CC1765         Developmental Math - Technical         Technical         16,466         2,394         -         -         18,860           CC1820         Safety - Technical         Technical         -         -         14,350         -         14,350	CC1643	Political Science - Technical		73,01	17	10,617	500	-	84,134
CC1667         Welding Art - Technical         Technical         -         -         59,450         -         59,450           CC1722         CE - Enrichment & Youth Programming         Courtyard         132,039         11,928         60,500         -         204,467           CC1765         Developmental Math - Technical         Technical         16,466         2,394         -         -         18,860           CC1820         Safety - Technical         Technical         -         -         14,350         -         14,350	CC1651	Business Administration - Technical	Technical	15,55	53	2,261	-	-	,
CC1722         CE - Enrichment & Youth Programming         Courtyard         132,039         11,928         60,500         -         204,467           CC1765         Developmental Math - Technical         Technical         16,466         2,394         -         -         18,860           CC1820         Safety - Technical         Technical         -         -         14,350         -         14,350	CC1660	Interior / Commercial Design - Technical		91,58	36	13,316		-	
CC1765         Developmental Math - Technical         Technical         16,466         2,394         -         -         18,860           CC1820         Safety - Technical         Technical         -         -         14,350         -         14,350	CC1667	Welding Art - Technical	Technical		-	-		-	
CC1820 Safety - Technical Technical	CC1722	CE - Enrichment & Youth Programming	Courtyard	132,03	39		60,500	-	
		•		16,46	56	2,394	-	-	
Total Current Unrestricted Fund <u>\$ 8,362,121</u> <u>\$ 1,100,183</u> <u>\$ 4,838,829</u> <u>\$ 47,200</u> <u>\$ 14,348,333</u>		,	Technical						
	Total Cu	rrent Unrestricted Fund		\$ 8,362,12	21	\$ 1,100,183	\$ 4,838,829	\$ 47,200	\$ 14,348,333

Organization	Campus	 Salaries	Ber	nefits	Op	erating	 Capital		Total
CC1234 Electrical Engineering Tech & Biomedical Admin	Technical	\$ 16,183	\$	-	\$	-	\$ -	\$	16,183
CC1590 Construction Management - Technical	Technical	-		-		-	78,915		78,915
Total Reserve for Supplemental Requests		\$ 16,183	\$	-	\$	-	\$ 78,915	\$	95,098
Grand Total		\$ 8.378.304	\$ 1.1	00.183	\$ 4.	838,829	\$ 126,115	\$ 1	4,443,431

#### Collin County Community College District Leadership Unit Expense Detail Provost, Wylie and Farmersville Campuses Fiscal Year Ending August 31, 2023

#### **Current Unrestricted Fund**

Organization	Campus	Salaries	Benefits	Operating	Capital	Total
CC1019 Academic Affairs Dean - Wylie	Wylie	\$ 330,695	\$ 48,321	\$ 28,650	\$ -	\$ 407,666
CC1033 Agriculture Admininstration	Wylie	96,261	14,092	4,000	-	114,353
CC1034 Agriculture - Wylie	Wylie	60,383	7,375	57,933	-	125,691
CC1069 Associate Dean - Wylie	Wylie	104,896	15,357	5,100	-	125,353
CC1085 Biology - Wylie	Wylie	461,642	67,123	72,520	-	601,285
CC1130 CE - Veterinary Assistant	Wylie	-	-	6,450	-	6,450
CC1137 Chemistry - Wylie	Wylie	128,935	18,747	40,800	-	188,482
CC1281 Geology - Wylie	Wylie	39,084	5,683	8,450	-	53,217
CC1319 Instructional Office - Wylie	Wylie	51,479	7,463	6,450	-	65,392
CC1347 Library - Wylie	Wylie	553,647	62,448	144,579	96,875	857,549
CC1391 Office Provost - Wylie	Wylie	398,241	54,762	172,153	-	625,156
CC1416 Physics - Wylie	Wylie	66,234	7,022	41,530	-	114,786
CC1453 Rockwall Higher Ed Center	Rockwall	88,013	7,571	102,817	-	198,401
CC1537 Veterinary Technology Administration - Technical	Wylie	177,723	26,018	11,200	-	214,941
CC1556 Writing Center/Math Lab/CAA - Wylie	Wylie	433,988	28,724	17,300	-	480,012
CC1585 Art - Wylie	Wylie	58,417	6,910	48,900	-	114,227
CC1597 Honors - Wylie	Wylie	19,780		16,000	-	35,780
CC1602 Library - Farmersville	Farmersville	146,650	17,397	25,000	13,534	202,581
CC1608 Executive Dean - Farmersville	Farmersville	262,362	37,348	35,200	_	334,910
CC1617 Education - Wylie	Wylie	53,536	7,785	3,050	_	64,371
CC1618 Kinesiology - Wylie	Wylie	-	-	1,750	_	1,750
CC1621 Foreign Languages - Wylie	Wylie	_	_	400	_	400
CC1623 English - Wylie	Wylie	464,912	67,598	2,450	_	534,960
CC1625 Speech - Wylie	Wylie	57,009	8,289	1,350	_	66,648
CC1627 Mathematics - Wylie	Wylie	330,764	48,093	3,350	_	382,207
CC1628 Humanities - Wylie	Wylie	55,564	8,079	750	_	64,393
CC1630 Integrated Reading/Writing - Wylie	Wylie	30,364	4,415	1,300	_	36,079
CC1631 Developmental - Math - Wylie	Wylie	81,094	11,790	3,350	_	96,234
CC1633 Philosophy - Wylie	Wylie	25,665	3,732	600	_	29,997
CC1637 Psychology - Wylie	Wylie	53,526	7,782	2,750	_	64,058
CC1639 Economics - Wylie	Wylie	133,471	19,406	1,200	_	154,077
CC1642 History - Wylie	Wylie	142,496	20,719	4,800	_	168,015
CC1644 Political Science - Wylie	Wylie	162,565	23,638	5,900	_	192,103
CC1645 Sociology - Wylie	Wylie	50,074	7,280	1,300	_	58,654
CC1647 Music - Wylie	Wylie	76,186	11,077	27,300	-	114,563
CC1647 Music - Wylle CC1652 Business Administration - Wylle	Wylie	70,180	11,077	450	-	450
CC1653 Accounting - Wylie	Wylie	_	_	1,300	-	1,300
<u> </u>	•	-	-	7,400	-	7,400
CC1666 Veteringer Technology - Wylie	Wylie	220.270	20.541		-	
CC1666 Veterinary Technology - Wylie	Wylie	229,370	30,541	134,817	-	394,728
CC1690 Associate Dean - Farmersville	Farmersville	117,880	17,257	4,500	-	139,637
CC1691 English - Farmersville	Farmersville	46,038	6,693	5.650		52,731
CC1693 Writing Center/Math Lab/CAA - Farmersville	Farmersville	124,550	11,496	5,650	-	141,696
CC1695 Biology - Farmersville	Farmersville	152,654	22,195	54,000	-	228,849
CC1697 Mathematics - Farmersville	Farmersville	48,897	7,110	350	-	56,357
CC1698 History - Farmersville	Farmersville	46,791	6,804	350	-	53,945
CC1700 Political Science- Farmersville	Farmersville	34,425	5,006	350	-	39,781
CC1709 Art - Farmersville	Farmersville	7,049	1,024	1,000	-	9,073
CC1710 Economics - Farmersville	Farmersville	15,274	2,220	-	-	17,494
CC1712 Integrated Reading/Writing - Farmersville	Farmersville	6,123	890	-	-	7,013
CC1790 Agriculture - Farmersville	Farmersville	9,660	-	-	-	9,660
CC1794 Business Administration - Farmersville	Farmersville	11,007	1,600	-	-	12,607
CC1819 Associate Dean (2) - Wylie	Wylie	102,124	14,950	5,100		122,174
Total Current Unrestricted Fund		\$ 6,147,498	\$ 809,830	\$ 1,121,899	\$ 110,409	\$ 8,189,636

Organization	Campus	S	Salaries	B	Benefits	Opera	ating	 Capital	Total
CC1085 Biology - Wylie	Wylie	\$	20,000	\$	-	\$	-	\$ -	\$ 20,000
CC1137 Chemistry - Wylie	Wylie		-		-		-	73,243	73,243
CC1666 Veterinary Technology - Wylie	Wylie		20,000		-			_	20,000
Total Reserve for Supplemental Requests		\$	40,000	\$	-	\$		\$ 73,243	\$ 113,243
Grand Total		\$	6,187,498	\$	809,830	\$ 1,12	1,899	\$ 183,652	\$ 8,302,879

#### Collin County Community College District Leadership Unit Expense Detail Senior VP External Relations & Governmental Affairs Fiscal Year Ending August 31, 2023

Organization CC1435 Communications Total Current Unrestricted Fund	Campus Districtwide	Salaries \$ 1,702,926 \$ 1,702,926	Benefits \$ 244,683 \$ 244,683	Operating \$ 2,018,820 \$ 2,018,820	Capital	Total \$ 3,966,429 \$ 3,966,429
Reserve for Supplemental Requests  Organization  CC1435 Communications  Total Reserve for Supplemental Requests	Campus Districtwide	Salaries           \$         -           \$         -	Benefits \$ - \$ -	Operating \$ 158,821 \$ 158,821	Capital	Total \$ 158,821 \$ 158,821
Grand Total		\$ 1,702,926	\$ 244,683	\$ 2,177,641	<b>s</b> -	\$ 4,125,250

#### Collin County Community College District Leadership Unit Expense Detail VP Advancement Fiscal Year Ending August 31, 2023

Organization	Campus	Salaries	Е	Benefits	C	perating	Ca	apital	Total
CC1213 Development Office	Districtwide	\$ 519,953	\$	74,863	\$	131,589	\$	-	\$ 726,405
Total Current Unrestricted Fund		\$ 519,953	\$	74,863	\$	131,589	\$	-	\$ 726,405
Grand Total		\$ 519,953	\$	74,863	\$	131,589	\$	-	\$ 726,405

#### Collin County Community College District Leadership Unit Expense Detail Chief Financial Officer Fiscal Year Ending August 31, 2023

Current Officerricted Fund						
Organization	Campus	Salaries	Benefits	Operating	Capital	Total
CC1139 Chief Financial Officer	Districtwide	\$ 317,714	\$ 43,358	\$ 3,829,450	\$ -	\$ 4,190,522
CC1139 Chief Financial Officer - Salary Reserves	Districtwide	2,002,398	-	-	-	2,002,398
CC1259 Finance & Budgeting	Districtwide	3,341,901	477,574	1,030,266	-	4,849,741
CC1275 General College	Districtwide		1,592,000	2,143,000	-	3,735,000
CC1437 Purchasing	Districtwide	822,625	120,087	123,500	-	1,066,212
CC1518 Tax Assessing & Collections	Districtwide	6 (494 (29	6 2 222 010	3,075,000	-	3,075,000
Total Current Unrestricted Fund		\$ 6,484,638	\$ 2,233,019	\$ 10,201,216	<u>\$</u> -	\$ 18,918,873
Scholarship Allowances						
	a	G 1 .	P. 6	0 4	0.31	T . 1
Organization CC1275 General College	Campus Districtwide	Salaries -	Benefits -	Operating \$ (12,800,000)	Capital \$ -	Total \$ (12,800,000)
Total Scholarship Allowances	Districtwide	\$ -	\$ -	\$ (12,800,000) \$ (12,800,000)	\$ - \$ -	\$ (12,800,000) \$ (12,800,000)
Auxiliary Fund						
Organization	Campus	Salaries	Benefits	Operating	Capital	Total
CC1076 Auxiliary Services Administrative	Districtwide	\$ 210,068	\$ 45,747	\$ 485,820	\$ -	\$ 741,635
CC1114 Catering Services	Districtwide	102,869	22,711	188,700	-	314,280
CC1257 Facilities Rental	Districtwide	122,462	27,394	17,000	-	166,856
CC1263 Food Services - Frisco	Frisco	77,179	13,003	214,100	-	304,282
CC1264 Food Services - Plano	Plano	302,444	57,181	662,100	-	1,021,725
CC1265 Food Services - Technical	Technical	65,947	13,860	117,850	7,000	204,657
CC1266 Food Services - Wylie	Wylie	116,539	23,887	183,800	-	324,226
CC1275 General College	Districtwide	54.029	12.200	30,000	-	30,000
CC1428 Printshop	Districtwide McKinney	54,038	12,289	10,450	-	76,777
CC1502 Food Services - McKinney  Total Auxiliary Fund	McKinney	77,266 \$ 1,128,812	\$ 230,232	\$ 2,116,970	\$ 7,000	\$ 3,483,014
Total Auxiliary Fund		3 1,120,012	3 230,232	3 2,110,770	3 7,000	3 3,463,614
Reserve for Supplemental Requests						
Organization Organization	Campus	Salaries	Benefits	Operating	Capital -	Total
CC1259 Finance & Budgeting	Districtwide	\$ 45,471	\$ -	\$ -	5 -	\$ 45,471
CC1076 Auxiliary Services Administrative  Total Reserve for Supplemental Requests	Districtwide	73,200 \$ 118,671	<u> </u>	<u> </u>	<u> </u>	73,200 \$ 118,671
Total Reserve for Supplemental Requests		3 110,071	-			<u> </u>
Restricted Funds						
Organization	Campus	Salaries	Benefits	Operating	Capital	Total
CC1501 State Allocation - On-behalf Benefits	Districtwide	\$ -	\$ 10,393,830	\$ -	\$ -	\$ 10,393,830
CC1275 Debt Service - General Obligation Bonds	Districtwide	-	-	39,488,906	-	39,488,906
<ul> <li>2020 Limited Tax Bond Series</li> </ul>	Districtwide			5,000,000		5,000,000
Total Restricted Funds		<u>s</u> -	\$ 10,393,830	\$ 44,488,906	<u>\$</u> -	\$ 54,882,736
Transfers						
Organization	Campus	Salaries	Benefits	Operating	Capital	Total
CC1275 Transfer out - Unrestricted to Stabilization and Startup Fund	Districtwide	\$ salaries -	\$ -	\$ -	<u>Сарнаі</u> \$ -	\$ -
CC1275 Transfer out - Unrestricted to Building Fund	Districtwide	-	φ -	φ - -	· -	
CC1275 Transfer out - Unrestricted (SAFAC) to Auxiliary Fund	Districtwide	_	_	270,000	_	270,000
CC1275 Transfer out - Unrestricted to Debt Service Fund	Districtwide	_	_	27,161,033	_	27,161,033
CC1275 Transfer out - Stabilization and Startup to Debt Service Fund	Districtwide	_	-		-	
Total Transfers		<b>s</b> -	\$ -	\$ 27,431,033	\$ -	\$ 27,431,033
Othor Adjustments						
Other Adjustments						
Organization	Campus	Salaries	Benefits	Operating	Capital	Total
CC9998 General College - Depreciation	Districtwide	\$ -	\$ -	\$ 22,346,467	\$ -	\$ 22,346,467
CC1275 Bond Principal - General Obligation Bonds	Districtwide	-	-	-	(18,215,000)	(18,215,000)
- Capitalized Expenses - Operating	Districtwide	-	-	-	(6,303,698)	(6,303,698)
- Capitalized Expenses - Supplemental Requests	Districtwide	-	-	-	(2,032,699)	(2,032,699)
- Capitalized Expenses - Building Fund Expenses	Districtwide	-	-	-	(3,500,000)	(3,500,000)
- Capitalized Expenses - 2020 Limited Tax Bond Series	Districtwide	<u> </u>	-	e 22.246.465	(5,000,000)	(5,000,000)
Total Other Adjustments		<u>s</u> -	<u>\$</u> -	\$ 22,346,467	\$ (35,051,397)	\$ (12,704,930)
Grand Total		\$ 7,732,121	\$ 12,857,081	\$ 93,784,592	\$ (35,044,397)	\$ 79,329,397
						, , , , , , , ,

#### Collin County Community College District Leadership Unit Expense Detail Chief of Staff Fiscal Year Ending August 31, 2023

Campus	 Salaries	E	Benefits	C	perating	-	Capital		Total
Districtwide	\$ 350,158	\$	49,289	\$	279,304	\$	-	\$	678,751
	\$ 350,158	\$	49,289	\$	279,304	\$	-	\$	678,751
•									
	\$ 350,158	\$	49,289	\$	279,304	\$	-	\$	678,751
	 	Districtwide \$ 350,158 \$ 350,158	Districtwide \$ 350,158 \$ \$ \$ 350,158 \$	Districtwide \$ 350,158 \$ 49,289 \$ 350,158 \$ 49,289	Districtwide \$ 350,158 \$ 49,289 \$ \$ 350,158 \$ 49,289 \$	Districtwide \$ 350,158 \$ 49,289 \$ 279,304 \$ 350,158 \$ 49,289 \$ 279,304	Districtwide \$ 350,158 \$ 49,289 \$ 279,304 \$ \$ 350,158 \$ 49,289 \$ 279,304 \$	Districtwide \$ 350,158 \$ 49,289 \$ 279,304 \$ - \$ 350,158 \$ 49,289 \$ 279,304 \$ -	Districtwide \$ 350,158 \$ 49,289 \$ 279,304 \$ - \$ \$ \$ 350,158 \$ 49,289 \$ 279,304 \$ - \$

#### Collin County Community College District Leadership Unit Expense Detail Chief Human Resources Officer Fiscal Year Ending August 31, 2023

Organization	Campus	Salaries	Benefits	Operating	Capital	Total
CC1303 Human Resources	Districtwide	\$ 2,354,625	\$ 594,492	\$ 522,443	\$ -	\$ 3,471,560
<b>Total Current Unrestricted Fund</b>		\$ 2,354,625	\$ 594,492	\$ 522,443	\$ -	\$ 3,471,560
Reserve for Supplemental Requests						
Organization	Campus	Salaries	Benefits	Operating	Capital	Total
CC1303 Human Resources	Districtwide	\$ -	\$ -	\$ 19,500	\$ -	\$ 19,500
<b>Total Reserve for Supplemental Requests</b>		\$ -	\$ -	\$ 19,500	\$ -	\$ 19,500

#### Collin County Community College District Leadership Unit Expense Detail Chief Information Officer Fiscal Year Ending August 31, 2023

### **Current Unrestricted Fund**

Organization	Campus	Salaries	Benefits	Operating	Capital	Total
CC1097 Campus Technology Services - CHEC	CHEC	\$ 221,314	\$ 25,762	\$ 18,000	\$ -	\$ 265,076
CC1098 Campus Technology Services - Courtyard	Courtyard	230,778	27,129	7,500	-	265,407
CC1099 Campus Technology Services - Districtwide	Districtwide	490,499	67,100	817,000	-	1,374,599
CC1100 Campus Technology Services - Frisco	Frisco	493,237	62,066	30,876	-	586,179
CC1101 Campus Technology Services - McKinney	McKinney	458,824	53,955	23,500	-	536,279
CC1102 Campus Technology Services - Plano	Plano	566,519	66,068	81,147	-	713,734
CC1104 Campus Technology Services - Technical Center	Technical	397,769	47,607	20,183	-	465,559
CC1105 Campus Technology Services - Wylie	Wylie	378,316	45,366	13,687	-	437,369
CC1140 Chief Information Security Officer	Districtwide	1,102,851	159,398	1,825,991	-	3,088,240
CC1233 eLearning Centers	iCollin	1,361,454	194,632	89,802	-	1,645,888
CC1519 Tech Services Project Mgmt - Districtwide	Districtwide	94,500	13,835	8,800	-	117,135
CC1520 Tech Services Strategic Initiatives	Districtwide	659,276	96,519	76,000	-	831,795
CC1521 Technology Services - Chief Innovation Office	Districtwide	282,976	37,181	559,600	-	879,757
CC1522 Technology Services - Software Support	Districtwide	1,553,918	226,965	75,536	-	1,856,419
CC1706 Campus Technology Services - Celina	Celina	101,596	8,345	9,000	-	118,941
CC1707 Campus Technology Services - Farmersville	Farmersville	173,325	18,745	9,000	-	201,070
CC1814 Enterprise Tech Solutions	Districtwide			5,689,775	5,770,589	11,460,364
Total Current Unrestricted Fund		\$ 8,567,152	\$ 1,150,673	\$ 9,355,397	\$ 5,770,589	\$ 24,843,811

Organization	Campus	Salaries	Benefits	Operating	Capital	Total
CC1097 Campus Technology Services - CHEC	CHEC	\$ -	\$ -	\$ -	\$ 15,500	\$ 15,500
CC1098 Campus Technology Services - Courtyard	Courtyard	-	-	40,000	-	40,000
CC1099 Campus Technology Services - Districtwide	Districtwide	-	-	117,800	-	117,800
CC1100 Campus Technology Services - Frisco	Frisco	72,712	-	-	181,800	254,512
CC1101 Campus Technology Services - McKinney	McKinney	-	-	152,500	30,000	182,500
CC1102 Campus Technology Services - Plano	Plano	-	-	76,000	-	76,000
CC1104 Campus Technology Services - Technical Center	Technical	-	-	-	10,200	10,200
CC1140 Chief Information Security Officer	Districtwide	-	-	76,200	420,000	496,200
CC1233 eLearning Centers	iCollin	47,353	-	-	-	47,353
CC1519 Tech Services Project Mgmt - Districtwide	Districtwide	97,000	-	-	-	97,000
CC1520 Tech Services Strategic Initiatives	Districtwide	70,000	-	175,000	150,000	395,000
CC1521 Technology Services - Chief Innovation Office	Districtwide	-	-	532,000	175,000	707,000
CC1522 Technology Services - Software Support	Districtwide	180,000	-	50,000	-	230,000
CC1706 Campus Technology Services - Celina	Celina	-	-	-	40,000	40,000
CC1707 Campus Technology Services - Farmersville	Farmersville	-	-	-	40,000	40,000
CC1814 Enterprise Tech Solutions	Districtwide			33,660	500,000	533,660
Total Reserve for Supplemental Requests		\$ 467,065	\$ -	\$ 1,253,160	\$ 1,562,500	\$ 3,282,725
Grand Total		\$ 9,034,217	\$ 1,150,673	\$ 10,608,557	\$ 7,333,089	\$ 28,126,536

#### Collin County Community College District Leadership Unit Expense Detail Chief of Police Fiscal Year Ending August 31, 2023

Organization CC1418 Police Department Total Current Unrestricted Fund	Campus Districtwide	Salaries \$ 6,181,245 \$ 6,181,245	Benefits \$ 874,373 \$ 874,373	Operating \$ 667,215 \$ 667,215	Capital     -	Total \$ 7,722,833 \$ 7,722,833
CC1418 Police Department  Total Reserve for Supplemental Requests	Campus Districtwide	Salaries \$ - \$ -	Benefits \$ - \$ -	Operating \$ - \$ -	Capital \$ 70,000 \$ 70,000	Total \$ 70,000 \$ 70,000
Grand Total		\$ 6,181,245	\$ 874,373	\$ 667,215	\$ 70,000	\$ 7,792,833

#### Collin County Community College District Leadership Unit Expense Detail General Counsel Fiscal Year Ending August 31, 2023

#### **Current Unrestricted Fund**

Organization CC1276 General Counsel - Districtwide Total Current Unrestricted Fund	Campus Districtwide	Salaries \$ 201,026 \$ 201,026	Benefits \$ 28,420 \$ 28,420	Operating \$ 10,000 \$ 10,000	Capital     -	Total \$ 239,446 \$ 239,446
Organization CC1276 General Counsel - Districtwide Total Reserve for Supplemental Requests	Campus Districtwide	Salaries \$ 30,000 \$ 30,000	Benefits \$ - \$ -	Operating S - S -	Capital	Total \$ 30,000 \$ 30,000
Grand Total		\$ 231,026	\$ 28,420	\$ 10,000	<u>\$ -</u>	\$ 269,446

## Collin County Community College District Leadership Unit Expense Detail Internal Auditing Fiscal Year Ending August 31, 2023

#### **Current Unrestricted Fund**

Organization CC1326 Internal Auditing Total Current Unrestricted Fund	Campus Districtwide	Salaries \$ 150,778 \$ 150,778	Benefits \$ 21,063 \$ 21,063	Operating \$ 22,050 \$ 22,050	Capital     -	Total \$ 193,891 \$ 193,891
CC1326 Internal Auditing Total Reserve for Supplemental Requests	Campus Districtwide	Salaries \$ 80,000 \$ 80,000	Benefits \$ - \$ -	Operating S - S -	Capital           \$ -           \$ -	Total \$ 80,000 \$ 80,000
Grand Total		\$ 230,778	\$ 21,063	\$ 22,050	<u>\$</u>	\$ 273,891

## Collin County Community College District Leadership Unit Expense Detail VP Facilities and Construction Fiscal Year Ending August 31, 2023

## **Current Unrestricted Fund**

Organization	Campus	Salaries	Benefits	Operating	Capital	Total
CC1238 Emergency Management	Districtwide	\$ 169,560	\$ 23,813	\$ 51,000	\$ -	\$ 244,373
CC1254 Facilities Administrative	Districtwide	229,689	40,939	6,996,000	-	7,266,628
CC1256 Facilities Operations	Districtwide	152,996	33,109	7,500	-	193,605
CC1286 Grounds Maintenance	Districtwide	688,160	153,584	1,307,200	-	2,148,944
CC1351 Mail Services	Districtwide	79,173	11,518	18,443	-	109,134
CC1352 Maintenance	Districtwide	616,193	133,693	52,569	-	802,455
CC1404 Physical Plant Support Services - CHEC	CHEC	264,839	59,021	595,500	-	919,360
CC1405 Physical Plant Support Services - Courtyard	Courtyard	297,516	64,940	425,920	-	788,376
CC1406 Physical Plant Support Services - Frisco	Frisco	944,311	211,430	2,715,103	-	3,870,844
CC1407 Physical Plant Support Services - McKinney	McKinney	798,989	174,387	2,138,000	-	3,111,376
CC1408 Physical Plant Support Services - Plano	Plano	958,186	213,875	2,946,630	-	4,118,691
CC1409 Physical Plant Support Services - PSTC	PSTC	153,046	34,593	857,308	-	1,044,947
CC1410 Physical Plant Support Services - Technical	Technical	575,836	129,685	1,890,133	-	2,595,654
CC1411 Physical Plant Support Services - Wylie	Wylie	645,795	143,287	1,789,184	-	2,578,266
CC1609 Physical Plant Support Services - Celina	Celina	187,628	42,009	651,284	-	880,921
CC1610 Physical Plant Support Services - Farmersville	Farmersville	219,616	49,470	466,771	-	735,857
CC1783 Construction	Districtwide	287,660	63,845	7,222		358,727
Total Current Unrestricted Fund		\$ 7,269,193	\$ 1,583,198	\$ 22,915,767	\$ -	\$ 31,768,158
CC1253 Facilities - Student Housing Total Auxiliary Fund	Plano	\$ 104,268 <b>\$ 104,268</b>	\$ 22,688 \$ 22,688	\$ 580,000 \$ 580,000	\$ - \$ -	\$ 706,956 <b>\$ 706,956</b>
Building Fund						
Organization	Campus	Salaries	Benefits	Operating	Capital	Total
- Plano Campus Remodels	Plano	\$ -	\$ -	\$ -	\$ 3,500,000	\$ 3,500,000
Total Auxiliary Fund		\$ -	<u>\$</u> -	<u> </u>	\$ 3,500,000	\$ 3,500,000
Reserve for Supplemental Requests						
Organization	Campus	Salaries	Benefits	Operating	Capital	Total
CC1238 Emergency Management	Districtwide	\$ 65,000	\$ -	\$ 56,000	\$ -	\$ 121,000
CC1254 Facilities Administrative	Districtwide	65,000	-	-	60,000	125,000
CC1286 Grounds Maintenance	Districtwide	-	-	-	32,000	32,000
CC1351 Mail Services	Districtwide	-	-	-	32,000	32,000
CC1407 Physical Plant Support Services - McKinney	McKinney	35,000	-	-	-	35,000
CC1408 Physical Plant Support Services - Plano	Plano	-	-	165,000	15,000	180,000
Total Reserve for Supplemental Requests		\$ 165,000	<b>\$</b> -	\$ 221,000	\$ 139,000	\$ 525,000
		\$ 165,000 \$ 7,538,461	\$ 1,605,886			

This page intentionally left blank.



Cabinet	Cost Center	Cost Center Name	Description	Recurring	Non-Recurring Grand Totals
Current Unrestricted New Positions and Ad Full-time	•	•			
Irby, Melissa	CC1238	Emergency Management	Safety Manager	65,000	
Irby, Melissa	CC1254	Facilities Administrative	System Manager	65,000	
Irby, Melissa	CC1259	Finance & Budgeting	Accounts Receivable Associate	45,471	
Irby, Melissa	CC1407	Physical Plant Support Services - McKinney	Facility Assistant Worker	35,000 <b>210,471</b>	_
Johnson, Abe	CC1100	Campus Technology Services - Frisco	Technology Specialist	49,812	
Johnson, Abe	CC1205	Dean - Nursing	Nursing Hospital Lab Technician - convert from grant-funded to college-funded position	45,500	
Johnson, Abe	CC1233	eLearning Centers	Instructional Technologist	47,353	
Johnson, Abe	CC1262	Fire Protection Technology - McKinney	Control Room Operator	52,088	
Johnson, Abe	CC1385	Video Production - Frisco	Media Arts Lab Manager	52,500	
Johnson, Abe	CC1519	Tech Services Project Mgmt - Districtwide	Project Management Director	97,000	
Johnson, Abe	CC1520	Tech Services Strategic Initiatives	Associate Full-Stack Developer	70,000	
Johnson, Abe	CC1522	Technology Services - Software Support	Workday Program Analyst - qty 2	180,000	
Johnson, Abe	CC1547	Workforce Dean - McKinney	Associate Dean of Health Sciences and Emergency Services Operations	97,793	
Johnson, Abe	CC1552	Writing Center - Frisco	Writing Tutor	39,456	
Johnson, Abe	CC1607	Executive Dean - iCollin	Specialist Position	48,188	
Johnson, Abe	CC1657	Physical Therapy Assistant - Technical	Rehab Aide Coordinator	72,000	
Johnson, Abe	CC1666	Veterinary Technology - Wylie	Lab Assistant	20,000	
				871,690	
King, Bill	CC1028	Admissions & Advising - McKinney	College and Career Counselor	54,456	
King, Bill	CC1206	Dean of Students - Districtwide	Conduct Officer	57,297	
King, Bill	CC1221	Dual Credit - Districtwide	College and Career Counselor	61,783	
King, Bill	CC1261	Financial Aid - Districtwide	Manager Financial Aid Services	59,901	
King, Bill	CC1442	Registration & Records	Degree Plan Coordinator	34,745	_
				268,182	
Matkin, Harvey N.	CC1326	Internal Auditing	Senior Auditor	80,000	
				80,000	_
			Total Full-time	1,430,343	
Part-time					
Johnson, Abe	CC1085	Biology - Wylie	Lab Assistant	20,000	
Johnson, Abe	CC1100	Campus Technology Services - Frisco Electrical Engineering Technology (EET) &	Technology Specialist	22,900	
Johnson, Abe	CC1234	Biomedical Administration	Lab Assistant	16,183	
Johnson, Abe	CC1342	Library Technical Services - Districtwide	Library Technical Services Assistant	18,611	
Johnson, Abe	CC1607	Executive Dean - iCollin	Nursing Coach	27,228 104,922	
King, Bill	CC1221	Dual Credit - Districtwide	College and Career Counselor - qty 2	50,000	
				50,000	

Cabinet	Cost Center	Cost Center Name	Description	Recurring	Non-Recurring Grand Totals
Velazquez, Monica	CC1276	General Counsel - Districtwide	Paralegal	30,000	
				30,000	
			- Total Part-time	184,922	
			- Total Fait-time	104,922	
			Total New Positions and Additional Funding - Staff	1,615,265	- 1,615,265
Current Unrestricted Recurring Expenses	Fund - Operat	ing Expenses			
Irby, Melissa	CC1238	Emergency Management	AED Maintenance Contract	35,000	
Irby, Melissa	CC1238	Emergency Management	Employee Training and Certifications	6,000	
Irby, Melissa	CC1408	Physical Plant Support Services - Plano	D&A Building Services Increase	130,000	
				171,000	
Johnson, Abe	CC1099	Campus Technology Services - Districtwide	Dell Lab	117,800	
Johnson, Abe	CC1124	CE - Emergency Med Services	Program Expansion Supplies	21,000	
Johnson, Abe	CC1140	Chief Information Security Officer	Redcloak AETD Managed Endpoint Services	22,000	
Johnson, Abe	CC1140	Chief Information Security Officer	Qualys Vulnerability Scanning	24,000	
Johnson, Abe	CC1140	Chief Information Security Officer	SecureWorks Inc. Incident Management Service	15,200	
Johnson, Abe	CC1140	Chief Information Security Officer	Anixter Cellular Implementation Maintenance	15,000	
Johnson, Abe	CC1212	Dental Hygiene - McKinney	Increase in Supplies	30,000	
Johnson, Abe	CC1219	Diagnostic Medical Sonography - McKinney	Increase in Supplies	9,584	
Johnson, Abe	CC1262	Fire Protection Technology - McKinney	SCBA Breathing Units	52,899	
Johnson, Abe	CC1262	Fire Protection Technology - McKinney	Firefighter Bunker Gear	80,610	
Johnson, Abe	CC1385	Video Production - Frisco	FabFilter Essentials Bundle	5,980	
Johnson, Abe	CC1385	Video Production - Frisco	RX Post Production Suite	20,000	
Johnson, Abe	CC1385	Video Production - Frisco	Avid ProTools	4,257	
Johnson, Abe	CC1385	Video Production - Frisco	DaVinci Resolve Studio	7,175	
Johnson, Abe	CC1385	Video Production - Frisco	Final Cut Pro/ProApps Bundle	5,000	
Johnson, Abe	CC1520	Tech Services Strategic Initiatives	Salesforce.org User License Increase	175,000	
Johnson, Abe	CC1520	Tech Services Strategic Initiatives	Portal Software	150,000	
Johnson, Abe	CC1521	Technology Services - Chief Innovation Office	Novitech Services Increase	32,000	
Johnson, Abe	CC1521	Technology Services - Chief Innovation Office	Workday License Increase	150,000	
Johnson, Abe	CC1521	Technology Services - Chief Innovation Office	Document Management Software	350,000	
Johnson, Abe	CC1521	Technology Services - Software Support	Remote DBA Service	50,000	
Johnson, Abe	CC1522	Surgical Assisting	Suture Kits	33,500	
Johnson, Abe	CC1663	Animation & Game Art - Frisco	Pixologic Zbrush 2021	21,300	
Johnson, Abe	CC1663	Animation & Game Art - Frisco	Marmoset Tool Bag	5,100	
Johnson, Abe	CC1814	Enterprise Tech Solutions	Grammarly Subscription Renewal	33,660	
Johnson, Abe	CC1851	CE - Polysomnography	New CE Polysomnography Cost Center	2,500	
	221001	orgoninography		1,433,565	
				,,	
King, Bill	CC1221	Dual Credit - Districtwide	Collegiate Academy Incentive Model	60,000	
King, Bill	CC1315	Institutional Research Office	Equifax Student Employment Outcomes Tracking	24,000	
				84,000	

Cabinet	Cost Center	Cost Center Name	Description	Recurring	Non-Recurring	Grand Totals
Matthews, Steve	CC1435	Communications	Printing	108,821		
				108,821		
Nickerson, Floyd	CC1303	Human Resources	Leading for Excellence 2.0	19,500		
, <b>.</b>			_	19,500		
			- Total Operating Expenses - Recurring	1,816,886		
Non-Recurring Expen	ises		Total Operating Expenses Accurring	1,010,000		
Irby, Melissa	CC1238	Emergency Management	Emergency Radios		15,000	
Irby, Melissa	CC1254	Facilities Administrative	Facilities Computerized Maintenance Management System		60,000	
Irby, Melissa	CC1286	Grounds Maintenance	Irrigation Truck		32,000	
Irby, Melissa	CC1351	Mail Services	Mail Van		32,000	
Irby, Melissa	CC1408	Physical Plant Support Services - Plano	Electric Utility Cart		15,000	
Irby, Melissa	CC1408	Physical Plant Support Services - Plano	Overhaul Walk-in Cooler and Freezer		35,000	
ir by, menssa	CC1400	I nysicai i iain support services Tiano	Overhauf wark in cooler and rivezer		189,000	
					ĺ	
Johnson, Abe	CC1097	Campus Technology Services - CHEC	PoleVault Install with Lectern		15,500	
Johnson, Abe	CC1098	Campus Technology Services - Courtyard	iMac w/AppleCare - qty 16		40,000	
Johnson, Abe	CC1100	Campus Technology Services - Frisco	Full Media Solution and Podium - qty 2		48,400	
Johnson, Abe	CC1100	Campus Technology Services - Frisco	Full Media Solution and Podium with Long Throw Projector		61,200	
Johnson, Abe	CC1100	Campus Technology Services - Frisco	Full Media Solution and Podium		32,200	
Johnson, Abe	CC1100	Campus Technology Services - Frisco	Panasonic Laser Projector - qty 20		40,000	
Johnson, Abe	CC1101	Campus Technology Services - McKinney	Upgrade Distance Learning Equipment		30,000	
Johnson, Abe	CC1101	Campus Technology Services - McKinney	iMac - qty 61		152,500	
Johnson, Abe	CC1102	Campus Technology Services - Plano	Panasonic Laser Projector - qty 38		76,000	
Johnson, Abe	CC1104	Campus Technology Services - Technical	Technology Upgrade + Speaker Disconnect		10,200	
Johnson, Abe	CC1137	Chemistry - Wylie	Nuclear Magnetic Resonance Spectroscope		73,243	
Johnson, Abe	CC1140	Chief Information Security Officer	Cisco Equipment		420,000	
Johnson, Abe	CC1262	Fire Protection Technology - McKinney	Hydraulic Rescue Tool		38,301	
Johnson, Abe	CC1262	Fire Protection Technology - McKinney	Heavy Vehicle Rescue Struts - qty 3		26,853	
Johnson, Abe	CC1385	Video Production - Frisco	Blackmagic Camera with Accessories - qty 10		70,740	
Johnson, Abe	CC1385	Video Production - Frisco	Ikan Lyra Bi-Color 3-Point Soft Panel LED Light Kit - qty 4		9,996	
Johnson, Abe	CC1385	Video Production - Frisco	IndiPRO Tools and Dual Charger Kit - qty 12		6,000	
Johnson, Abe	CC1385	Video Production - Frisco	Sekonic Speedmaster Light Meter - qty 8		4,792	
Johnson, Abe	CC1385	Video Production - Frisco	Backstage Super Duz-All Cart		3,295	
Johnson, Abe	CC1385	Video Production - Frisco	Manfrotto Fluid Head and Tripod System - qty 7		4,802	
Johnson, Abe	CC1385	Video Production - Frisco Technology Services - Chief Innovation	Sachtler Flowtech75 Tripod System - qty 3		10,260	
Johnson, Abe	CC1521	Office	Catalog Management Software  Materials Testing, Soil Testing and Applied Building Science		175,000	
Johnson, Abe	CC1590	Construction Management - Technical	Equipment		78,915	
Johnson, Abe	CC1706	Campus Technology Services - Celina	Camera Installation for Hybrid Classes		25,000	
Johnson, Abe	CC1706	Campus Technology Services - Celina	Camera Installation for Hybrid Classes		15,000	
Johnson, Abe	CC1707	Campus Technology Services - Farmersville	Camera Installation for Hybrid Classes		25,000	
Johnson, Abe	CC1707	Campus Technology Services - Farmersville	Camera Installation for Hybrid Classes		15,000	

Cabinet	Cost Center	Cost Center Name	Description	Recurring	Non-Recurring	Grand Totals
Johnson, Abe	CC1814	Enterprise Tech Solutions	Adaptive Budget Software		500,000	
					2,008,197	
King, Bill	CC1418	Police Department	Patrol Vehicle		70,000	
					70,000	
Matthews, Steve	CC1435	Communications	Clarus Digital Advertising		50,000	
					50,000	
			Total Operating Expenses - Non-Recurring		2,317,197	
			Total Current Unrestricted Operating Expenses	1,816,886	2,317,197	4,134,083
			Total Current Unrestricted Fund Supplemental Expenses	3,432,151	2,317,197	5,749,348
Auxiliary Fund Recurring Expenses	- Staff (Full-time	2)				
Irby, Melissa	CC1076	Auxiliary Services Administrative	Upgrade Auxiliary Services Clerk position to Supervisor	25,000	)	
Irby, Melissa	CC1076	Auxiliary Services Administrative	Coordinator Campus Facilities Scheduling	48,200	<u>)</u>	
				73,200	)	
			Total Auxiliary Fund Expenses	73,200	-	73,200
			Total Supplemental Expenses	2 505 251	2 217 107	5 922 549
			1 otal Supplemental Expenses	3,505,351	2,317,197	5,822,548

This page intentionally left blank.

## Composite Financial Index, Core Financial and Other Ratios

Fiscal Year 2021

Financial Stress	District	Composite Financial Index	Return on Net Position	Operating Margin	Primary	Viability Ratio	Equity Ratio	Leverage Ratio
Indicators 0	Alamo	4.6	17.2%	Margin 10.4%	Reserve 0.38	1.03	39.5%	0.26
0	Alvin	7.3	20.5%	12.4%	0.30	96.87	53.1%	0.20
0	Amarillo	7.3	10.9%	8.4%	0.62	6.00	51.4%	0.00
0	Angelina	7.9	15.8% 17.8%	16.7% 2.3%	0.68	74.94 <b>0.20</b>	77.6% 22.6%	0.00
1	Austin	2.8			0.18			1.41
0	Blinn	5.5	15.7%	16.3%	0.80	0.95	54.8%	0.53
0	Brazosport	5.5	12.6%	7.9%	0.52	2.27	49.8%	0.03
0	Central Texas	7.9	7.0%	17.0%	1.05	77.95	88.9%	0.00
0	Cisco	4.3	15.6%	9.6%	0.20	1.43	69.3%	0.19
0	Clarendon	4.2	10.6%	15.5%	0.32	1.50	81.9%	0.00
0	Coastal Bend	5.3	7.9%	7.7%	0.37	2.99	63.2%	0.10
1	College Of The Mainland	5.6	6.1%	5.8%	0.25	20.77	9.3%	0.00
0	Collin	7.2	0.2%	1.6%	1.31	210.09	50.9%	0.00
0	Dallas	7.2	12.7%	6.4%	0.56	47.23	80.1%	0.00
0	Del Mar	6.7	11.2%	7.4%	0.50	3.95	36.8%	0.00
0	El Paso	7.0	29.8%	26.4%	1.04	1.47	60.4%	0.42
2	Frank Phillips	3.8	7.3%	(14.3%)	(0.01)	100.00	79.6%	0.00
0	Galveston	7.6	8.2%	10.8%	0.88	54.65	91.5%	0.00
0	Grayson	8.0	10.8%	13.9%	0.91	9.94	74.0%	0.02
0	Hill	7.1	9.8%	9.2%	0.61	255.73	88.7%	0.00
0	Houston	4.6	13.2%	6.0%	0.56	1.12	47.6%	0.34
0	Howard	6.0	7.9%	8.1%	0.70	2,76	71.8%	0.15
	Kilgore	0.0	7.12.12					0.20
0	Laredo	6.4	19.7%	14.5%	0.96	1.11	38.3%	0.59
0	Lee	7.1	30.0%	22.0%	0.73	2.66	57.5%	0.14
0	Lone Star	4.2	14.4%	16.1%	0.36	1.00	35.0%	0.17
0	McLennan	3.3	11.2%	3.5%	0.24	1.26	47.2%	0.22
0	Midland	5.8	3.9%	0.4%	0.72	6.33	80.9%	0.05
0	Navarro	5.1	15.3%	11.7%	0.46	1.61	67.6%	0.17
0	North Central Texas	7.6	30.5%	14.4%	0.42	100.00	77.7%	0.00
2	Northeast Texas	1.2	4.9%	(5.2%)	0.12	0.73	29.7%	0.38
0	Odessa	6.9	29.7%	14.4%	0.19	2.08	51.3%	0.30
0	Panola	8.4	11.2%	13.1%	1.06	131.75	65.3%	0.24
0	Paris	8.1	8.8%	15.6%	1.10	3.92	83.7%	0.00
1	Ranger	2.7	15.8%	3.8%	0.15	0.19	33.9%	1.27
1	San Jacinto	2.1	1.7%	(3.3%)	0.30	1.80	25.0%	0.19
0	South Plains	4.1	4.0%	2.8%	0.51	2.34	73.0%	0.16
0	South Texas	8.1	8.9%	2.7%	1.27	266.57	75.7%	0.00
0	Southwest Texas	4.9	56.9%	22.4%	0.40	1.06	58.8%	0.47
0	Tarrant	5.9	6.3%	12.1%	1.09	1.72	79.6%	0.20
0	Temple	6.4	11.4%	8.1%	0.52	3.48	22.5%	0.10
0	Texarkana	5.2	11.9%	16.4%	0.68	1.45	63.7%	0.00
0	Texas Southmost	7.8	6.8%	1.9%	1.27	6.30	75.8%	0.05
0	Trinity Valley	6.9	11.4%	15.7%	0.49	18.66	86.3%	0.00
2	Tyler	2.9	13.6%	10.8%	0.13	0.27	45.4%	0.46
0	Vernon	5.0	20.2%	10.0%	0.32	1.33	62.5%	0.27
0	Victoria	7.6	30.1%	17.4%	0.43	100.00	66.0%	0.00
0	Weatherford	7.5	14.3%	16.3%	1.40	1.89	62.0%	0.42
0	Western Texas	6.1	7.9%	14.1%	1.12	1.59	68.7%	0.32
0	Wharton	6.0	4.9%	4.6%	0.53	75.68	85.1%	0.00

Bold fonts indicate ratios that do not meet the state standard.

Zero to one financial stress indicators, which indicates no financial stress.

Two to three financial stress indicators, which indicates little to moderate financial stress.

Four to seven financial stress indicators, which indicates financial stress.

# Composite Financial Index, Core Financial And Other Financial Ratios

<u>Primary Reserve Ratio</u> – measures financial strength and flexibility by comparing expendable net assets to total expenses. This measure answers the question, "How long can the institution survive without additional net position generated by operating revenue?" The 2021 statewide ratio for public community colleges is .63, which is an increase from .54 in 2020. A ratio of 0.14 or greater is the standard used by the THECB.

<u>Viability Ratio</u> – measures the financial health of the institution by comparing total expendable net assets to certain noncurrent liabilities. The 2021 statewide ratio for public community colleges is 1.87, which is an increase from 1.55 in 2020. A ratio of 0.42 or greater is the standard used by the THECB.

<u>Return on Net Position</u> – measures total economic return during the fiscal year. The 2021 statewide ratio for public community colleges is 11.3 percent, which is an increase from 7.0 percent in 2020. A positive return is the standard used by the THECB.

Operating Margin – indicates an operating surplus or deficit in the given fiscal year. The 2021 statewide margin for public community colleges is 9.5 percent, which is an increase from 3.9 percent in 2020. A positive margin is the standard used by the THECB.

<u>Composite Financial Index</u> – CFI numbers generally range from 0.0 to 10.0, although it is possible to have a number higher than 10.0. It is also possible to have a CFI below zero. The 2021 combined CFI for public community colleges is 5.3, which is an increase from 4.0 in 2020. An index number of 2.0 or greater is the standard used by the THECB.

<u>Equity Ratio</u> – An equity ratio is a comparison of net assets to total assets and is used when institutions have no outstanding indebtedness. The 2021 statewide ratio for public community colleges is 52.8 percent, which an increase from 51.7 percent in 2020. A ratio of 20 percent or greater is the standard used by the THECB.

<u>Leverage Ratio</u> - The leverage ratio measures the amount of debt in relation to net assets and provides an indication of the amount of debt service the institution must absorb into the future relative to existing resources. General obligation bonds are excluded for this calculation. The 2021 statewide ratio for the public community colleges is .20, which is a decrease from .22 in 2020. A ratio of less than 2.0 is the standard used by the THECB.

## **Collin County Community College District Enrollment Summary Actual Contact Hours**

	Total	Percent Change*
Fall, 2012	4,754,812	1.8%
Spring, 2013	4,488,664	2.3%
Summer, 2013	1,608,600	1.3%
Total Fiscal Year	10,852,076	1.9%
Fall, 2013	4,808,888	1.1%
Spring, 2014	4,484,840	-0.1%
Summer, 2014	1,526,344	-5.1%
Total Fiscal Year	10,820,072	-0.3%
Fall, 2014	4,897,996	1.9%
Spring, 2015	4,421,900	-1.4%
Summer, 2015	1,438,480	-5.8%
Total Fiscal Year	10,758,376	-0.6%
Fall, 2015	4,820,796	-1.6%
Spring, 2016	4,463,240	0.9%
Summer, 2016	1,507,176	4.8%
Total Fiscal Year	10,791,212	0.3%
Fall, 2016	5,022,176	4.2%
Spring, 2017	4,666,560	4.6%
Summer, 2017	1,583,513	5.1%
Total Fiscal Year	11,272,249	4.5%
Fall, 2017	5,290,872	5.4%
Spring, 2018	4,912,327	5.3%
Summer, 2018	1,671,824	5.6%
Total Fiscal Year	11,875,023	5.3%
Fall, 2018	5,593,944	5.7%
Spring, 2019	5,210,889	6.1%
Summer, 2019	1,683,894	0.7%
Total Fiscal Year	12,488,727	5.2%
Fall, 2019	5,759,392	3.0%
Spring, 2020	5,310,472	1.9%
Summer, 2020	1,889,120	12.2%
Total Fiscal Year	12,958,984	3.8%
Fall, 2020	5,804,248	0.8%
Spring, 2021	5,407,968	1.8%
Summer, 2021	1,699,584	-10.0%
Total Fiscal Year	12,911,800	-0.4%
Fall, 2021	5,757,144	-0.8%
Spring, 2022	5,456,260	0.9%
Summer, 2022**	1,960,728	15.4%
Total Fiscal Year	13,174,132	2.0%

<sup>\*</sup> Percent change over same period of previous year \*\* Enrollment as of 07/12/2022



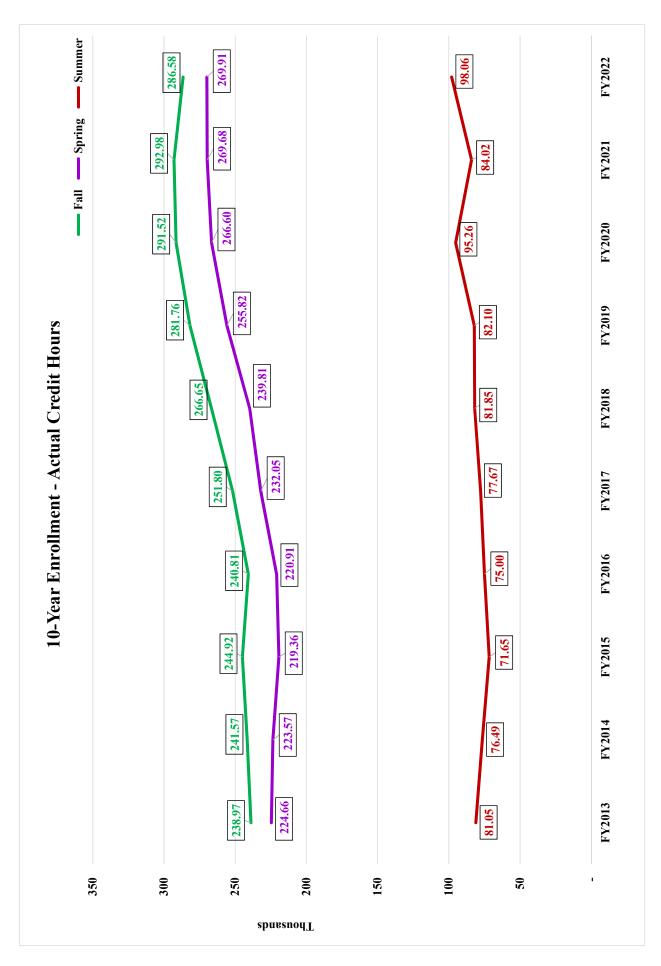
## **Collin County Community College District Enrollment Summary Actual Credit Hours**

		Percent	
	Total	Change*	FTE**
Fall, 2012	238,967	1.3%	15,931
Spring, 2013	224,663	2.3%	14,978
Summer, 2013	81,052	1.5%	5,403
Total Fiscal Year	544,682	1.8%	18,156
Fall, 2013	241,565	1.1%	16,104
Spring, 2014	223,565	-0.5%	14,904
Summer, 2014	76,486	-5.6%	5,099
Total Fiscal Year	541,616	-0.6%	18,054
Fall, 2014	244,923	1.4%	16,328
Spring, 2015	219,363	-1.9%	14,624
Summer, 2015	71,647	-6.3%	4,776
Total Fiscal Year	535,933	-1.0%	17,864
Fall, 2015	240,813	-1.7%	16,054
Spring, 2016	220,910	0.7%	14,727
Summer, 2016	75,004	4.7%	5,000
Total Fiscal Year	536,727	0.1%	17,891
Fall 2016	251,798	4.6%	16,787
Spring, 2017	232,053	5.0%	15,470
Summer, 2017	77,665	3.5%	5,178
Total Fiscal Year	561,516	4.6%	18,717
Fall 2017	266,650	5.9%	17,777
Spring, 2018	239,812	3.3%	15,987
Summer, 2018	81,847	5.4%	5,456
Total Fiscal Year	588,309	4.8%	19,610
Fall 2018	281,764	5.7%	18,784
Spring, 2019	255,819	6.7%	17,055
Summer, 2019	82,102	0.3%	5,473
Total Fiscal Year	619,685	5.3%	20,656
Fall 2019	291,524	3.5%	19,435
Spring, 2020	266,600	4.2%	17,773
Summer, 2020	95,256	16.0%	6,350
Total Fiscal Year	653,380	5.4%	21,779
Fall 2020	292,975	0.5%	19,532
Spring, 2021	269,684	1.2%	17,979
Summer, 2021	84,023	-11.8%	5,602
Total Fiscal Year	646,682	-1.0%	21,556
Fall 2021	286,581	-2.2%	19,105
Spring, 2022	269,907	0.1%	17,994
Summer, 2022***	98,061	16.7%	6,537
Total Fiscal Year	654,549	1.2%	21,818
Total Piscal Teal	054,547	1.4/0	21,010

<sup>\*</sup> Percent change over same period of previous year

\*\* Annual FTE = Total credit hours/30, Semester FTE = Total credit hours/15

\*\*\* Enrollment as of 07/12/2022

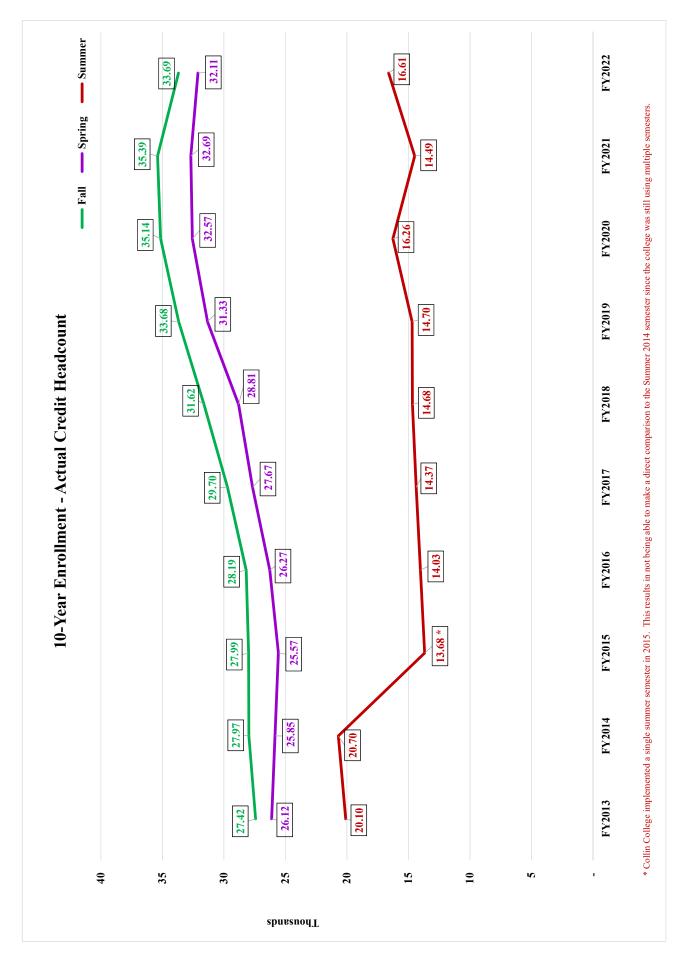


## Collin County Community College District Enrollment Summary Credit Headcount Statistics

Fiscal Year	Actual Headcount	Fiscal Year	Actual Headcount
Fall 2012	27,424	Fall 2017	31,619
Spring 2013	26,124	Spring 2018	28,807
Summer 2013	20,100	Summer 2018	14,677
Total FY 2013	73,648	Total FY 2018	75,103
Fall 2013	27,972	Fall 2018	33,677
Spring 2014	25,848	Spring 2019	31,333
Summer 2014	20,698	Summer 2019	14,701
Total FY 2014	74,518	Total FY 2019	79,711
Fall 2014	27,991	Fall 2019	35,144
Spring 2015	25,571	Spring 2020	32,567
Summer 2015**	13,684	Summer 2020	16,263
Total FY 2015	67,246	Total FY 2020	83,974
Fall 2015	28,187	Fall 2020	35,392
Spring 2016	26,266	Spring 2021	32,686
Summer 2016	14,027	Summer 2021	14,494
Total FY 2016	68,480	Total FY 2021	82,572
Fall 2016	29,703	Fall 2021	22 600
	29,703 27,669	Spring 2022	33,690 32,109
Spring 2017 Summer 2017	,	Summer 2022*	· · · · · · · · · · · · · · · · · · ·
Total FY 2017	14,372	Total FY 2022	16,610
TOTALLE I 701/	71,744	10tai F i 2022	82,409

<sup>\*</sup> Enrollment as of 07/12/2022

<sup>\*\*</sup> Collin College implemented a single summer semester in 2015. This results in not being able to make a direct comparison to the Summer 2014 semester since the college was still using multiple semesters.



Collin County Community College District Tuition and Fees Last Ten Academic Years

Resident
Fees per Semester Credit Hour (SCH)

Fee         Tuition         Building Use         Student Activity         Cost for 12 SCH         In-District	Academic	Stu	Records			rees per semester Credit nour (SCH)	iit nour (SCH)				
Part Nation   Out-of-Starte   International   International	Year	Fee	Fee		uition	Building Use	Student Activity	Cost for	or 12 SCH	Increase fr	om Prior Y
Sign	(rall)	(ber student)	(ber student)	III-DISTLICT	Out-01-District	rees	rees	III-DISILLICI	Out-01-District	III-DISILICI	Out-oi-Dis
0         2         55         101         0         68         1,238         5.5%           0         2         52         98         0         0         2         650         1,202         0.0%           0         2         52         98         0         0         2         650         1,1202         0.0%           0         2         48         94         0         2         650         1,1202         0.0%           0         2         44         82         0         0         2         650         1,154         8.0%           0         2         44         82         0         0         2         650         1,154         8.7%           0         2         44         82         0         0         2         650         1,154         8.7%           0         2         45         1         470         938         1,5%         1,5%           1         4         4         6         1         470         938         1,5%           1         4         4         4         4         4         4         4         4         4 <td>2022</td> <td></td> <td>\$2</td> <td>09\$</td> <td>\$115</td> <td>80</td> <td>\$2</td> <td>\$746</td> <td>\$1,406</td> <td>8.7%</td> <td></td>	2022		\$2	09\$	\$115	80	\$2	\$746	\$1,406	8.7%	
0         2         52         98         0         650         1,202         0,0%           0         2         6         1         2         650         1,202         80%           0         2         44         86         0         2         650         1,154         80%           0         2         44         86         0         2         602         1,154         87%           0         2         44         86         0         2         66         1,154         87%           0         2         32         71         6         1         470         938         77%           0         2         32         71         6         1         470         938         7.6%           0         2         31         6         1         470         938         2.6%           1         4         6         1         470         938         2.6%           1         4         6         1         470         938         2.6%           1         4         6         1         1         470         938         2.6%	2021	0	2	55	101	0	2	989	1,238	5.5%	3.0%
0         2         52         98         0         2         650         1,1202         88%           0         2         48         94         0         2         602         1,154         87%           0         2         44         88         94         0         2         554         10,88         9.5%           0         2         41         82         0         1         506         998         7.7%           0         2         31         6         1         470         938         2.6%           1         2         31         6         1         470         938         2.6%           1         2         31         6         1         470         938         2.6%           1         4         6         1         4         9         9.02         1.7%           1         5         31         6         1         4         4         9         1.7%           1         4         4         6         1         4         4         9         1.7%           1         4         4         6         1         4 <td>2020</td> <td>0</td> <td>2</td> <td>52</td> <td>86</td> <td>0</td> <td>2</td> <td>959</td> <td>1,202</td> <td>%0.0</td> <td></td>	2020	0	2	52	86	0	2	959	1,202	%0.0	
0         2         48         94         0         2         602         1,154         8%           0         2         44         86         0         2         554         1,154         8%           0         2         44         86         0         2         554         1,058         9.5%           0         2         32         71         6         1         470         938         9.5%           0         2         32         71         6         1         470         938         2.6%           0         2         31         68         6         1         470         938         2.6%           1         4         80         6         1         470         938         2.6%           1         4         6         1         470         938         2.6%           5         5         31         6         1         448         902         2.6%           6         1         4         458         6         9         1         10.0%         2.6%         2.6%         2.6%         2.6%         2.6%         2.6%         2.6%         <	2019	0	2	52	86	0	2	959	1,202	8.0%	
0         2         44         86         0         2         554         1,058         9.5%           0         2         41         82         0         1         506         998         7.7%           0         2         32         71         6         1         470         938         7.7%           0         2         32         71         6         1         470         938         7.7%           0         2         32         71         6         1         470         938         7.7%           0         2         31         68         6         1         470         938         7.6%           Non-Resident         Non-Resident           Fee         Tuition         Building Use         Student Activity         Cost for 12 SCH         Increase Frod           Fees         Tuition         Fees         Fees         S2246         \$2.042         1.00%           0         2         168         165         165         0         2.006         2.042         2.042         2.042         1.796         1.796         1.796 <td>2018</td> <td></td> <td>2</td> <td>48</td> <td>94</td> <td>0</td> <td>2</td> <td>602</td> <td>1,154</td> <td>8.7%</td> <td></td>	2018		2	48	94	0	2	602	1,154	8.7%	
0         2         41         82         0         1         506         998         77%           0         2         32         71         6         1         470         938         77%           0         2         32         71         6         1         470         938         77%           0         2         31         6         1         458         902         70%           Non-Resident           Fee         Non-Resident           Fee         Tuition         Building Use         Student Activity         Cost for 12 SCH         Increase from 100%           for student)         Qui-of-State         International         Fees         Fees         Fees         S2246         \$2.246         1.00%           s         5         168         168         0         2         2.042         2.042         1.8%           o         16         165         165         165         165         2.046         2.046         2.046         2.046         2.046         2.046         2.046         2.046         2.046         2.046         2.046         2.046         2.046         2.046         2	2017		2	4	98	0	2	554	1,058	9.5%	
0         2         32         71         6         1         470         938         0.0%           0         2         32         71         6         1         470         938         0.0%           0         2         32         71         6         1         470         938         0.0%           1         2         32         71         6         1         470         938         0.0%           Student D         Records         Fee per Semester Credit Hour (SCH)           Fee         Fee         Fees per Semester Credit Hour (SCH)         Processor         Cost for 12 SCH         Increase from Cost for 12 SCH	2016		2	41	82	0		506	866	7.7%	
Non-Resident   Non-Resident   Non-Resident	2015		2	32	71	9	-	470	938	%0.0	
Non-Resident           Student ID         Records         Tuition         Building Use         Student Activity         Cost for 12 SCH         Increase from Out-of-State	2014		2	32	71	9	-	470	938	2.6%	4.0%
Student ID         Records         Fees per Semester Credit Hour (SCH)           Student ID         Records         Tuition         Building Use         Student Activity         Cost for 12 SCH         Increase from International Conference on Transformal Conference on Transformal Conference on Transformal Conference on Transformational Conference on Transformation Conference on Transformation Conference on Transformation Confer	2013		2	31	89	9	1	458	902		
(per student)         (per student)         (per student)         Out-of-State         International         Fees         Fees         Out-of-State         International	Academic Year		Records Fee	Ţ	ıition	Building Use	Student Activity	Cost f	or 12 SCH	Increase fr	om Prior Year
Oper student)         Oper student)         Oper student)         Out-of-State         International         Out-of-State         International         Out-of-State           2         \$0         \$2         \$2,246         \$2,246         \$2,246         \$1.8%           1         \$0         \$2         \$2,042         \$2,042         \$1.8%           0         \$0         \$2         \$2,042         \$2,042         \$1.8%           0         \$0         \$2         \$2,042         \$2,042         \$1.8%           0         \$0         \$0         \$2         \$2,006         \$2,006         \$0.0%           8         \$0         \$0         \$2         \$2,006         \$2,006         \$3.1%           8         \$0         \$0         \$2         \$2,006         \$2,006         \$3.1%           8         \$0         \$0         \$2         \$1,946         \$1,946         \$8.7%           7         \$0         \$2         \$1,946         \$1,946         \$1,790         \$1,790         \$1,790         \$1,790         \$1,790         \$1,790         \$1,790         \$1,790         \$1,628         \$1,628         \$1,628         \$1,638         \$1,628         \$1,638         \$1,638						,					
\$0         \$2         \$185         \$185         \$6         \$2,246         \$2,246         \$12,46         \$2,46 </th <th>(Fall)</th> <th>(per student)</th> <th></th> <th>Out-of-State</th> <th></th> <th>Fees</th> <th>Fees</th> <th>Out-of-State</th> <th>International</th> <th>Out-of-State</th> <th>International</th>	(Fall)	(per student)		Out-of-State		Fees	Fees	Out-of-State	International	Out-of-State	International
0         2         168         168         0         2         2,042         2,042           0         2         165         165         0         2         2,006         2,006           0         2         160         160         0         2         1,946         1,946           0         2         147         147         0         2         1,790         1,790           0         2         142         142         0         1         1,718         1,718           0         2         131         131         6         1         1,658         1,658           0         2         128         128         6         1         1,622         1,622	2022		\$2	\$185	\$185	80	\$2	\$2,246	<del>50</del>	10.0%	10.0%
0         2         165         165         0         2         2,006	2021	0	2	168	168	0	2	2,042		1.8%	1.8%
0         2         165         165         0         2         2,006         2,006         2,006         2,006         1,946         1,946         1,946         1,946         1,946         1,946         1,946         1,946         1,946         1,946         1,946         1,790         1,790         1,790         1,790         1,790         1,790         1,718         1,718         1,718         1,718         1,718         1,718         1,658         1,658         1,658         1,658         1,658         1,658         1,658         1,652         1,622	2020	0	2	165	165	0	2	2,006		%0.0	J
0         2         160         160         0         2         1,946         1,946         1,946         1,946         1,946         1,946         1,946         1,946         1,946         1,946         1,790         1,790         1,790         1,790         1,790         1,790         1,790         1,718         1,718         1,718         1,718         1,718         1,718         1,718         1,658         1,658         1,658         1,658         1,658         1,658         1,658         1,658         1,622	2019	0	2	165	165	0	2	2,006		3.1%	(.,
0         2         147         147         0         2         1,790         1,790           0         2         142         142         0         1         1,718         1,718           0         2         131         131         6         1         1,658         1,658           0         2         131         131         6         1         1,658         1,658           0         2         128         128         6         1         1,622         1,622	2018	0	2	160	160	0	2	1,946		8.7%	30
0         2         142         142         0         1         1,718         1,718         1,718         1,718         1,718         1,718         1,718         1,718         1,718         1,658         1,658         1,658         1,658         1,658         1,658         1,658         1,658         1,622	2017		2	147	147	0	2	1,790		4.2%	7
0         2         131         131         6         1         1,658         1,658           0         2         131         131         6         1         1,658         1,658           0         2         128         128         6         1         1,622         1,622	2016		2	142	142	0	1	1,718		3.6%	
0 2 131 131 6 1 1,658 1,658 0 2 128 128 6 1 1,622 1,622	2015		2	131	131	9	1	1,658		0.0%	<u> </u>
0 2 128 128 6 1 1,622	2014		2	131	131	9	1	1,658		2.2%	
	2013	0	2	128	128	9		1,622			

Note: Includes basic enrollment tuition and fees but excludes course based fees such as laboratory fees, testing fees and certification fees.



Farmersville, Texas 75442

## **Frisco Campus**

9700 Wade Boulevard Frisco, Texas 75035

## **McKinney Campus**

2200 West University Drive McKinney, Texas 75071



Plano, Texas 75074

## **Technical Campus**

2550 Bending Branch Way Allen, Texas 75013

## **Wylie Campus**

391 Country Club Road Wylie, Texas 75098

## **Collin Higher Education Center**

3452 Spur 399 McKinney, Texas 75069

## **Courtyard Center**

4800 Preston Park Boulevard Plano, Texas 75093

## **Public Safety Training Center**

3600 Redbud Boulevard McKinney, Texas 75069

## **Rockwall Center**

Dr. Gene Burton College & Career Academy 2301 South John King Boulevard Rockwall, Texas 75032